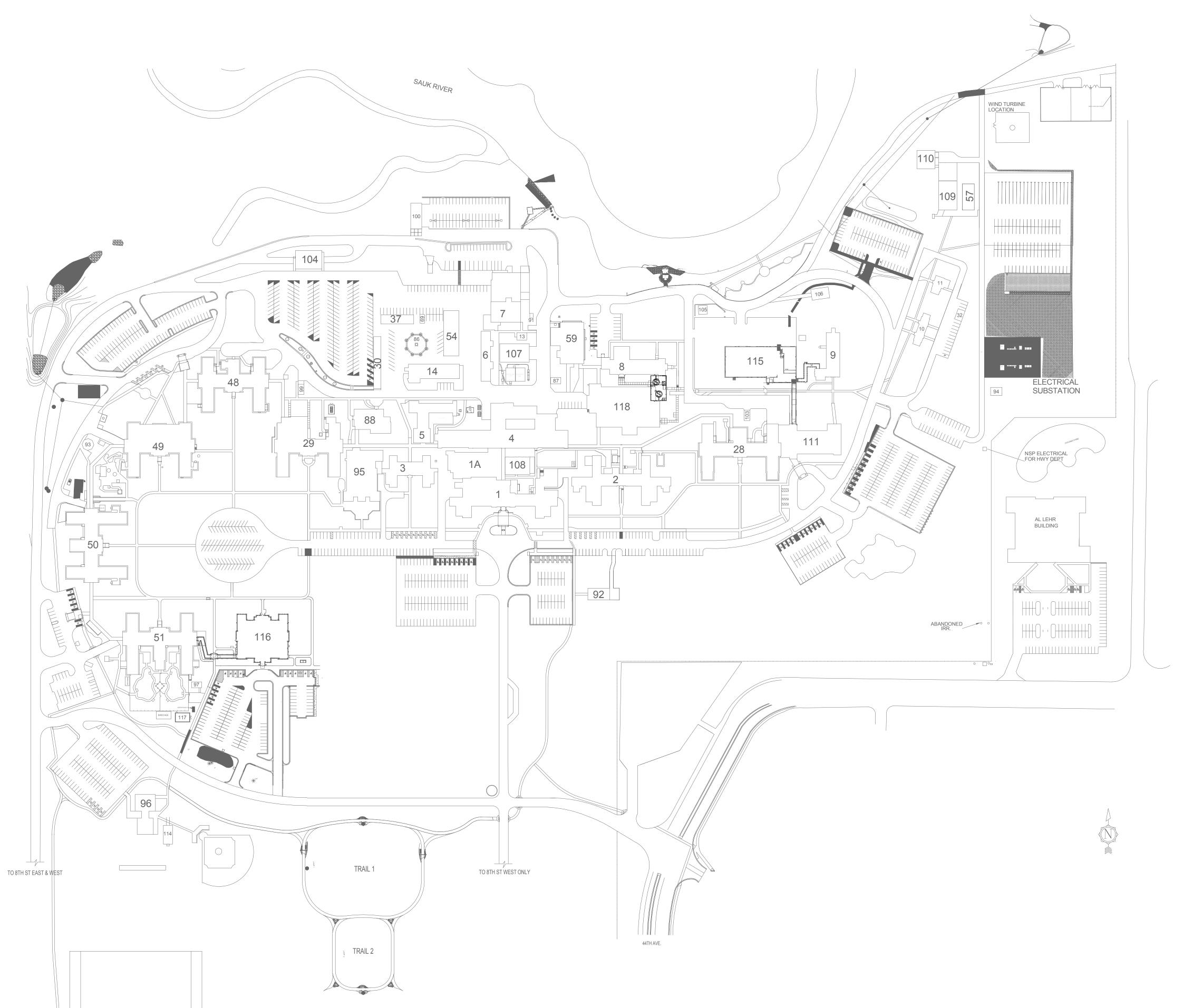
UPGRADE PUBLIC ADDRESS SYSTEM

St. Cloud VA Health Care System Main Campus, St. Cloud, Minnesota



GENERAL CONDITIONS

All dimensions on drawings are approximate; Drawings are not to be scaled. It is the responsibility of the contractor to verify all field conditions and physical dimensions that influence the construction area.

It is recommended that contractors visit the proposed construction site prior to submitting their bids and they are encouraged to do so.

Contractor shall adhere strictly to State and Federal Occupational Safety and Health Administration (OSHA) Standards.

Contractor shall park only in the designated parking areas and are not to park on the lawn areas; the only exception is to load or unload supplies or equipment.

Contractor is responsible for the safeguarding of their tools and equipment. All tools and equipment are not to be left unattended and are to be secured at all times when the contractor is not present, or the construction site is not supervised by the contractor.

All VA property is to be safeguarded from damage. Any damaged VA property is to be restored to original condition prior to damage or replaced completely. This includes installation, labor, and procurement expenses.

All demolished material becomes the property and the responsibility of the contractor with the exception of specified items designated either in the plans or verbally requested by the COR to be retained by the VA.

Offsite disposal of the demolished items is the responsibility of the contractor.

Contractor must control demolition and construction dust from facility by erecting a dust barrier and ventilation with hepa filters. If venting to outside, the contractor will insure negative air pressure is maintained in encapsulated work area. When transporting debris, wet down sufficiently to prevent dust spreading.

If scaffolding is used, it must be used in accordance with (OSHA) regulations and is to be enclosed for the first eight feet above ground at end of each working day, until dismantled. Ladders must be removed and locked up at the end of each working day to prevent unauthorized persons from having access.

Clean all debris from construction site to the satisfaction of the COR.

Contractor is responsible for erecting a barrier around work site to prevent patients, staff and visitors from entering construction site. This fence may be a plastic snow fence. Coordinate construction materials and location of fence with COR.

Contractor is responsible for repairing and replacing any damaged lawn. The restoration will be performed by a landscape contractor that regularly does sodding as part of their business. All damaged lawn will be overcut by 6" or more to accomodate full width rolls of sod. Top soil to be tilled and graded to a smooth matching grade of undamaged lawn. Sod to be thoroughly saturated with water upon placement. The contractor is responsible for watering new sod until project acceptance by the COR.

Access to all buildings and parking areas must be maintained throughout the project.

PLOT SCALE

1/24/19

Contractors are to coordinate all work with the Contracting Officers Representative. (C.O.R.)

UPGRADE PUBLIC

ADDRESS SYSTEM

VA MEDICAL CENTER

ST. CLOUD, MN 56303

CHECKED BY DRAWN

CG

CP

DATE: BUILDING No.

Contractor may park 1 (one) semi trailer in the lot near the wind turbine. The Contractor may park up to 4 (four) worker vehicles in the lot near the wind turbine. The Contractor may place 2 (two) dumpsters in the lot near the wind turbine provided they are covered and locked.



AE PROJECT NUMBER: Project Number

WEB dunhameng.com

mechanical + electrical consulting engineering

Revisions:

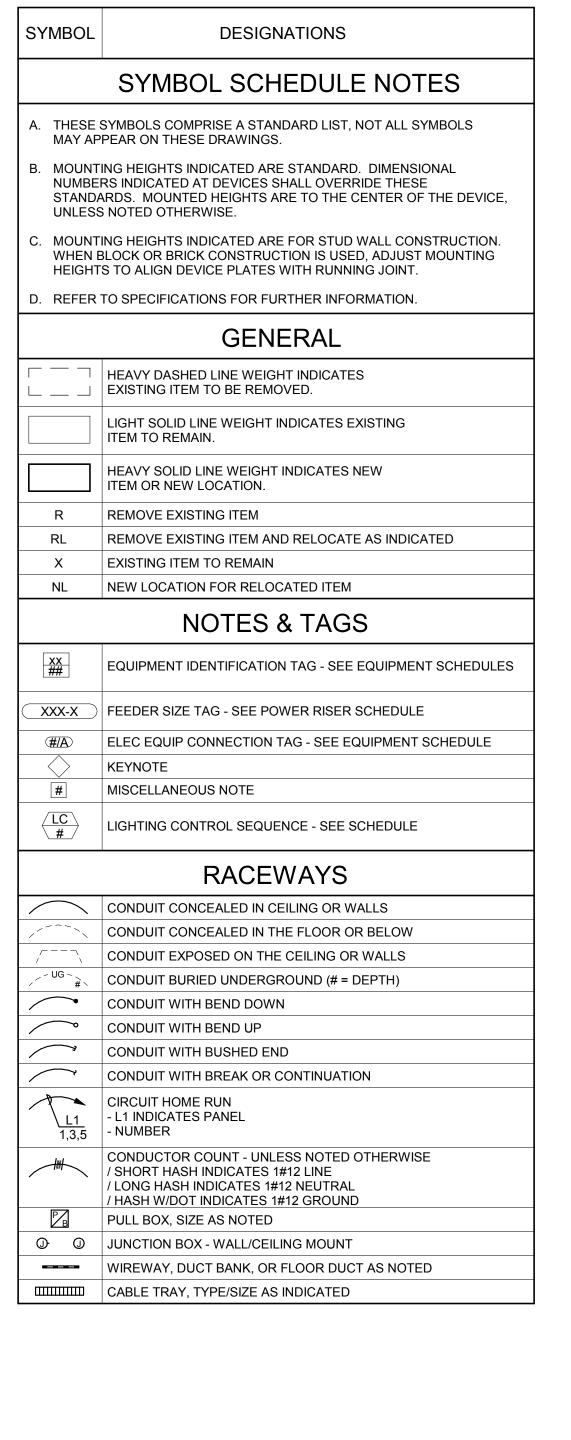
VA FORM 08 - 6231

Date __1/24/19

Registration Number 50826







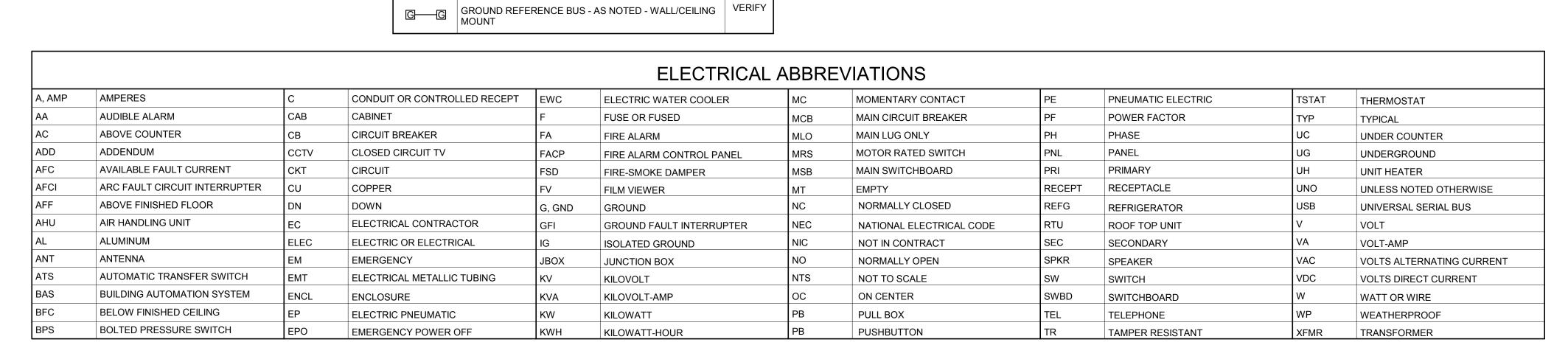
Revisions:

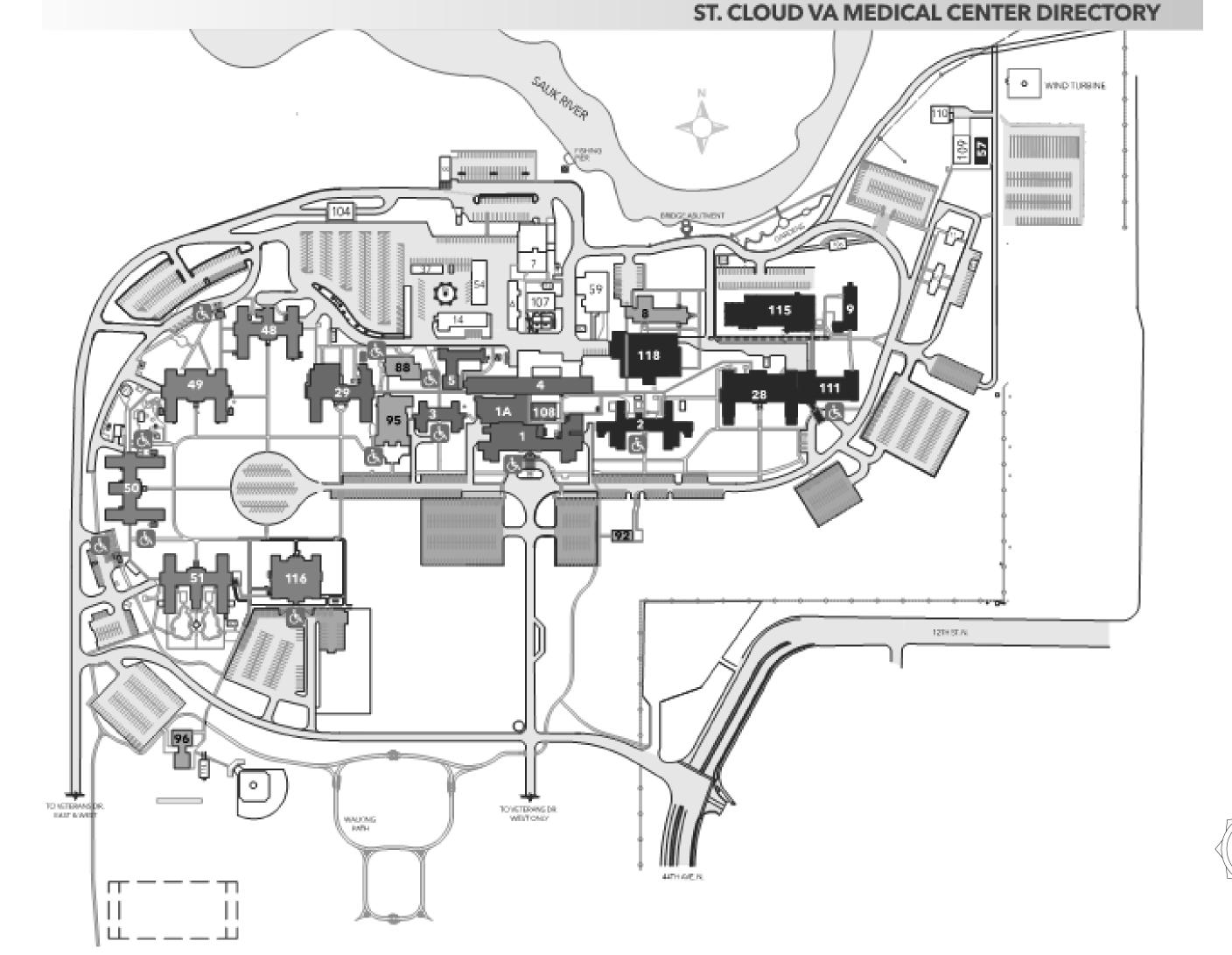
VA FORM 08 - 6231

SYMBOL	DESIGNATIONS	MTG HT
	LIGHTING	
	LIGHT FIXTURE ID - REFER TO LIGHT FIXTURE	
<u>A</u> #	SCHEDULE (SCHEDULE OVERRIDES SYMBOL ABBREVIATION) A - INDICATES LIGHT FIXTURE TYPE # - INDICATES CIRCUIT NUMBER b - INDICATES SWITCHING	
	LIGHT FIXTURE CIRCUIT TYPE - NO HATCH INDICATES NORMAL CIRCUIT - ANGLED HATCH INDICATES CRITICAL CIRCUIT - SOLID HATCH INDICATES LIFE SAFETY CIRCUIT	
0	TROFFER TYPE LIGHT FIXTURE, SIZE AS INDICATED - CEILING MOUNT	
-	CHANNEL OR INDUSTRIAL, LENGTH AS INDICATED	
СÒ.	CHANNEL OR INDUSTRIAL WALL MOUNT, LENGTH AS INDICATED	
0	ROUND DOWNLIGHT, RECESSED OR SURFACE MOUNT	
	SQUARE DOWNLIGHT, RECESSED OR SURFACE MOUNT	
0	CEILING WALL WASH FIXTURE OR TRACK HEAD	
0	SMALL MOUNT FIXTURE OR SCONCE	VERIFY
	LINEAR SUSPENDED , LENGTH AS INDICATED	VERIFY
	ROUND OR SQUARE PENDANT	VERIFY
	TAPE OR ROPE LIGHT	
	UNDER CABINET FIXTURE, LENGTH AS INDICATED	
000	TRACK FIXTURE, NUMBER OF HEADS AS INDICATED	
ГФ	VANITY FIXTURE	
	EMERGENCY BATTERY LIGHT - WALL/CEILING MOUNT	
∯ ⊗	EXIT LIGHT, FILLED QUADRANT INDICATES FACES - WALL/CEILING MOUNT	VERIFY
0	WALL PACK	VERIFY
Ô	FLAG OR FLOOD LIGHT	
0 🛛	SITE LIGHTING ROUND OR SQUARE BOLLARD POWER	
		\/EDIE\/
	BRANCH CIRCUIT PANEL	VERIFY
	EQUIPMENT CABINET	VERIFY
<u>HH</u>	TRANSFORMER	VERIFY
\mathcal{O}	MOTOR OR MOTOR CONNECTION	VERIFY
$oxed{\boxtimes}$	MOTOR CONTROLLER, STARTER OF VFD	VERIFY
	COMBINATION STARTER & DISCONNECT SWITCH	VERIFY
	DISCONNECT SWITCH	VERIFY
\$ ^{MR} \$ ^{MMS}	MOTOR RATED TOGGLE MANUAL MOTOR STARTER SWITCH WITH THERMAL OVERLOAD	VERIFY
⊕ ⊕	DUPLEX RECEPTACLE - WALL/CEILING MOUNT	40"
	EMERGENCY DUPLEX RECEPTACLE - WALL/CEILING	18" 18"
◆ ◆	MOUNT	
v v	SPLIT DUPLEX RECEPTACLE - WALL/CEILING MOUNT EMERGENCY SPLIT DUPLEX RECEPTACLE -	18" 18"
* *	WALL/CEILING MOUNT	
Θ	SIMPLEX RECEPTACLE - WALL/CEILING MOUNT	18"
• •	EMERGENCY SIMPLEX RECEPTACLE - WALL/CEILING MOUNT	18"
# □	QUADPLEX RECEPTACLE - WALL/CEILING MOUNT	18"
⇔ ∞	EMERGENCY QUADPLEX RECEPTACLE - WALL/CEILING MOUNT	18"
■ #	GFI RECEPTACLE, DUPLEX/QUADPLEX - WALL MOUNT	18"
□ □	GFI RECEPTACLE, DUPLEX/QUADPLEX - CEILING MOUNT	18"
	DUPLEX RECEPTACLE - CONTROLLED - WALL/CEILING MOUNT	18"
6 6	SPECIAL PURPOSE RECEPTACLE - WALL/CEILING MOUNT	18"
0 0	EMERGENCY SPECIAL PURPOSE RECEPTACLE - WALL/CEILING MOUNT	
●●	FLOOR BOX - DEVICES AS INDICATED	
P	POWER POLE - DEVICES AS INDICATED	VERIFY
ш		i e

SYMBOL	DESIGNATIONS	MTG HT	SYMBOL	DESIG	NATIONS	MTG HT
	SWITCHES AND CONTROLS		S	IGNALS COI	MMUNICATIONS	
\$	SINGLE POLE TOGGLE SWITCH	48"	# D/	ATA BOX - WALL MOUNT	(# = WIRE COUNTS)	18"
\$ ²	DOUBLE POLE TOGGLE SWITCH	48"	# > # > V(OICE/DATA BOX - WALL N	MOUNT/FLOOR	18"
\$ ³	THREE WAY TOGGLE SWITCH	48"	BC	OX (# = WIRE COUNTS)		
\$ ⁴	FOUR WAY TOGGLE SWITCH	48"		OICE BOX - WALL MOUNT	· ,	18"
\$ ^a	TOGGLE SWITCH - "a" INDICATES SWITCHING	48"		OUBLE GANG VOICE BOX		48"
\$	PILOT LIGHT TOGGLE SWITCH	48"		IRELESS DATA HUB - WA		VERIF Y
\$ ⁴	ILLUMINATED TOGGLE - TOGGLE SWITCH	48"		PEAKER - WALL/CEILING		96"
\$ ^K	KEYED SWITCH	48"	, -	ORN SPEAKER - WALL M		96"
\$ ^{MC}	MOMENTARY CONTACT TOGGLE SWITCH	48"	~	OLUME SWITCH - WALL N		60"
\$ ^{TS}	TIMER SWITCH	48"	\ \ \ \ \ \ \ \ \ \ \ \ \ \ \ \ \ \ \	UDIO JACK (M=MICROPH		18"
<u>\$\$\$</u>	MULTI SWITCH, MULTI GANG BOX	48"		JZZER - WALL/CEILING M	(M=MASTER, R=REMOTE)	48"
#D-	DIMMER SWITCH (# = WATTAGE)	48"		ELL - WALL/CEILING NOU		96"
B-	PUSH BUTTON SWITCH	48"				96"
<u>(S)</u>	OCCUPANCY SENSOR - CLG MOUNT			HIME - WALL/CEILING MC		96"
\$ ^{OS}	OCCUPANCY SENSOR WALL SWITCH	48"	PRJ	LOCK - WALL/CEILING MC	,	96"
6 -	PHOTO ELECTRIC CELL	VERIFY	VID	ROJECTOR/VIDEO CAME WALL/CEILING MOUNT	RA/DOCUMENT CAMERA	VERIF
то-	TIME CLOCK	60"		/ SYSTEM OUTLET - WAL	L/CEILING MOUNT	Y
	CONTACTOR	60"	\ \ \ \ \ \ \ \ \ \ \ \ \ \ \ \ \ \ \		TLET - WALL/CEILING MOUNT	18"
R-	RELAY	VERIFY		V SYSTEMS CONTROLLE		18" 18"
<u>-</u>	PUSH BUTTON STATION - BUTTONS AS INDICATED	48"	<u> </u>	NNUNCIATOR PANEL - W.		VERIF
	FIRE ALARM					Y
	MANUAL PULL STATION	48"		SEC	URITY	
E# ER	HEAT DETECTOR (#=FIXED TEMP, R=RATE OF RISE)	40	S-	SECURITY - WALL MOUN	T - TYPICAL	VERIF
E ^P E ^I	SMOKE DETECTOR (P=PHOTOELEC, I=IONIZATION)		CR - CARD REAL	DER	EP - EXIT PUSHBUTTON	Υ
F	DUCT MOUNTED PHOTOELECTRIC DETECTOR		KP - KEYPAD		M - MASTER STATION	
<u></u> 	BEAM DET (B-T=TRANSMITTER, B-R=RECEIVER)	VERIFY	KS - KEY SWITC	H		
E ^{SA}	COMBINATION SMOKE DETECTOR AND ALARM		S	SECURITY - CEILING MO	UNT - TYPICAL	VERIF
RSF- FRS	REMOTE STATION - WALL/CEILING MOUNT	72"	RX - REQUEST T	TO EXIT	DC - DOOR CONTACT	T .
RLE- ERL	REMOTE INDICATOR LAMP - WALL/CEILING MOUNT	72"	ES - ELECTRIC S	STRIKE	ODC - OVERHEAD DOOR CON	TACT
 F ^{FS}	FLOW SWITCH	7.2	EL - ELECTRIC L	OCK	MS - MONITOR STRIKE	
E ^{TS}	TAMPER SWITCH		ML - MAGNETIC	LOCK	MD - MOTION DETECTOR	
E	MONITOR MODULE		TH - POWER TR	ANSFER HINGE	GB - GLASS BREAKER DETEC	TOR
FCM	CONTROL MODULE			ECURITY CAMERA - WALI	L/CEILING MOUNT	VERIF
F ^{SD}	FIRE/SMOKE DAMPER CONNECTION		SECURITY SE	ECURITY PANEL - WALL I	MOUNT	VERIF
E ^{DH}	DOOR HOLD OR DOOR HOLD CONNECTION	VERIFY		NURS	SE CALL	
FS▶	FIREMAN'S STATION - WALL MOUNT	48"				
#F- #F	STROBE - WALL/CEILING MOUNT (# = CANDELA)	82"		URSE CALL - WALL MOUN	T .	VERIF Y
OE- OE	BELL - WALL/CEILING MOUNT	82"	AI - AUXILIARY II		D - DUTY STATION	
₫Ē- ₫Ē	BELL/STROBE - WALL/CEILING MOUNT (# = CANDELA)	82"	ANN - ANNUNCIA		E - EMERGENCY PULL STATION	N
CE-CE	CHIME - WALL/CEILING MOUNT	82"			M - MASTER STATION	ATION
ŒF-ŒF	CHIME/STROBE - WALL/CEILING MOUNT (# = CANDELA)	82"	C - CODE BLUE		M1 - SECONDARY MASTER ST	
	HORN - WALL/CEILING MOUNT	82"	C/SA - CODE BLI COMBINATION S	UE/STAFF ASSIST	P - PATIENT STATION (ENHAN	
. — . —	HORN/STROBE - WALL/CEILING MOUNT (# = CANDELA)	82"			P1 - PATIENT STATION (BASIC)
		2011	C-B - CODE BAB	OT STATION	SA - STAFF ASSIST STATION	
	SPEAKER - WALL/CEILING MOUNT	82"			TI TI DATICKIT TI COTATION	
#F- #F SE- SE	SPEAKER/STROBE - WALL/CEILING MOUNT	82" 82"	•	BABY/STAFF ASSIST STATION	TV - PATIENT TV STATION	DEENI
#F- #F SE- SE #F- #F	SPEAKER/STROBE - WALL/CEILING MOUNT (# = CANDELA)	82"	COMBINATION S	STATION	WF - WORK FLOW (TOUCH SC	
#F- #F SE- SE	SPEAKER/STROBE - WALL/CEILING MOUNT (# = CANDELA) COMBINATION FIRE ALARM/MASS NOTIFICATION: SPEAKER/STROBE -		CC - CALL CANC	STATION		
#F- #F SE- SE #F- #F	SPEAKER/STROBE - WALL/CEILING MOUNT (# = CANDELA) COMBINATION FIRE ALARM/MASS	82"	CC - CALL CANC	STATION CEL DCATOR ANTENNA OME LIGHT - WALL/CEILII	WF - WORK FLOW (TOUCH SC	

DESIGNATIONS MTG HT		OUEET	ELECTRICAL SHEET LIST	
		SHEET NUMBER	SHEET NAME	
IALS CO	MMUNICATIONS		ET.000	COVER SHEET
NAME AND DESCRIPTION		40"	E000	ELECTRICAL TITLE SHEET
	(# = WIRE COUNTS)	18"	ET.101	SITE PLAN
ATA BOX - WALL I WIRE COUNTS)	MOUNT/FLOOR	18"	ED01-00	BUILDING 01 - PAGING SPEAKER DEMOLITION FLOOR PLAN - BASEMENT
,	T (# = WIRE COUNTS)	4.011	ED01-01 ED01-02	BUILDING 01 - PAGING SPEAKER DEMOLITION FLOOR PLAN - FIRST FLOOR
	,	18"	ED01-02	BUILDING 01 - PAGING SPEAKER DEMOLITION FLOOR PLAN - SECOND FLOOR BUILDING 01 - PAGING SPEAKER DEMOLITION FLOOR PLAN - THIRD FLOOR
	X - HIGH WALL MOUNT	48"	ED02-00	BUILDING 02 - PAGING SPEAKER DEMOLITION FLOOR PLAN - BASEMENT
SS DATA HUB - W	ALL/CEILING MOUNT	VERIF	ED02-01	BUILDING 02 - PAGING SPEAKER DEMOLITION FLOOR PLAN - FIRST FLOOR
R - WALL/CEILING	MOUNT	96"	ED02-02	BUILDING 02 - PAGING SPEAKER DEMOLITION FLOOR PLAN - SECOND FLOOR
PEAKER - WALL M	OUNT	96"	ED03-01 ED04-00	BUILDING 03 - PAGING SPEAKER DEMOLITION FLOOR PLAN - FIRST AND SECOND FLOOR BUILDING 04 - PAGING SPEAKER DEMOLITION FLOOR PLAN - BASEMENT
SWITCH - WALL I	MOUNT	60"	ED04-01	BUILDING 04 - PAGING SPEAKER DEMOLITION FLOOR PLAN - FIRST FLOOR
	IONE, A=AUXILIARY)	18"	ED04-02	BUILDING 04 - PAGING SPEAKER DEMOLITION FLOOR PLAN - SECOND FLOOR
<u> </u>	<u> </u>		ED05-01	BUILDING 05 - PAGING SPEAKER DEMOLITION FLOOR PLAN - FIRST FLOOR
	N (M=MASTER, R=REMOTE)	48"	ED06-01	BUILDING 06 - PAGING SPEAKER DEMOLITION FLOOR PLAN - FIRST FLOOR
- WALL/CEILING N	MOUNT	96"	ED07-01 ED08-00	BUILDING 07 - PAGING SPEAKER DEMOLITION FLOOR PLAN - FIRST FLOOR BUILDING 08 - PAGING SPEAKER DEMOLITION FLOOR PLAN - BASEMENT
/ALL/CEILING MOU	JNT	96"	ED08-01	BUILDING 08 - PAGING SPEAKER DEMOLITION FLOOR PLAN - FIRST FLOOR
WALL/CEILING MC	DUNT	96"	ED08-02	BUILDING 08 - PAGING SPEAKER DEMOLITION FLOOR PLAN - SECOND FLOOR
WALL/CEILING M	OUNT (# = DIAMETER)	96"	ED09-00	BUILDING 09 - PAGING SPEAKER DEMOLITION FLOOR PLAN - BASEMENT, FIRST AND SECOND FLOOR
	,		ED10-00	BUILDING 10 - PAGING SPEAKER DEMOLITION FLOOR PLAN - BASEMENT, FIRST & SECOND FLOORS
TOR/VIDEO CAME CEILING MOUNT	RA/DOCUMENT CAMERA	VERIF	ED11-00 ED14-01	BUILDING 11 - PAGING SPEAKER DEMOLITION FLOOR PLAN - BASEMENT, FIRST & SECOND FLOORS BUILDING 14 - PAGING SPEAKER DEMOLITION FLOOR PLAN - FIRST FLOOR
		Υ	ED28-00	BUILDING 28 - PAGING SPEAKER DEMOLITION FLOOR PLAN - BASEMENT
EM OUTLET - WAI	LL/CEILING MOUNT	18"	ED28-01	BUILDING 28 - PAGING SPEAKER DEMOLITION FLOOR PLAN - FIRST FLOOR
IDEO SYSTEM OU	TLET - WALL/CEILING MOUNT	18"	ED29-00	BUILDING 29 - PAGING SPEAKER DEMOLITION FLOOR PLAN - BASEMENT
TEMS CONTROLLI	ER - WALL MOUNT	18"	ED29-01	BUILDING 29 - PAGING SPEAKER DEMOLITION FLOOR PLAN - FIRST FLOOR
CIATOR PANEL - W	ALL MOUNT	VERIF	ED29-02 ED48-00	BUILDING 29 - PAGING SPEAKER DEMOLITION FLOOR PLAN - SECOND FLOOR BUILDING 48 - PAGING SPEAKER DEMOLITION FLOOR PLAN - BASEMENT
		Y	ED48-01	BUILDING 48 - PAGING SPEAKER DEMOLITION FLOOR PLAN - FIRST FLOOR
SEC	URITY		ED48-02	BUILDING 48 - PAGING SPEAKER DEMOLITION FLOOR PLAN - SECOND FLOOR
DITY VALALL MACHIN	IT TYPICAL	\ (50.5	ED49-00	BUILDING 49 - PAGING SPEAKER DEMOLITION FLOOR PLAN - BASEMENT
RITY - WALL MOUN		VERIF	ED49-01 ED49-02	BUILDING 49 - PAGING SPEAKER DEMOLITION FLOOR PLAN - FIRST FLOOR BUILDING 49 - PAGING SPEAKER DEMOLITION FLOOR PLAN - SECOND FLOOR
	EP - EXIT PUSHBUTTON		ED50-00	BUILDING 50 - PAGING SPEAKER DEMOLITION FLOOR PLAN - SECOND FLOOR BUILDING 50 - PAGING SPEAKER DEMOLITION FLOOR PLAN - BASEMENT
	M - MASTER STATION		ED50-01	BUILDING 50 - PAGING SPEAKER DEMOLITION FLOOR PLAN - FIRST FLOOR
			ED50-02	BUILDING 50 - PAGING SPEAKER DEMOLITION FLOOR PLAN - SECOND FLOOR
RITY - CEILING MC	UNT - TYPICAL	VERIF	ED51-00	BUILDING 51 - PAGING SPEAKER DEMOLITION FLOOR PLAN - BASEMENT
	DC - DOOR CONTACT	Y	ED51-01 ED51-02	BUILDING 51 - PAGING SPEAKER DEMOLITION FLOOR PLAN - FIRST FLOOR BUILDING 51 - PAGING SPEAKER DEMOLITION FLOOR PLAN - SECOND FLOOR
			ED51-02	BUILDING 57 - PAGING SPEAKER DEMOLITION FLOOR PLAN - FIRST FLOOR
1	ODC - OVERHEAD DOOR CON	TACT	ED59-00	BUILDING 59 - PAGING SPEAKER DEMOLITION FLOOR PLAN - BASEMENT
	MS - MONITOR STRIKE		ED88-01	BUILDING 88 - PAGING SPEAKER DEMOLITION FLOOR PLAN - FIRST FLOOR
	MD - MOTION DETECTOR		ED95-01	BUILDING 95 - PAGING SPEAKER DEMOLITION FLOOR PLAN - FIRST FLOOR
R HINGE	GB - GLASS BREAKER DETECT	TOR	ED96-01 ED108-01	BUILDING 96 - PAGING SPEAKER DEMOLITION FLOOR PLAN - FIRST FLOOR BUILDING 108 - PAGING SPEAKER DEMOLITION FLOOR PLAN - FIRST FLOOR
ΓΥ CAMERA - WAL	L/CEILING MOUNT	VERIF	ED109-01	BUILDING 109 - PAGING SPEAKER DEMOLITION FLOOR PLAN - FIRST FLOOR
ΓΥ PANEL - WALL	MOUNT	VERIF	ED111-01	BUILDING 111 - PAGING SPEAKER DEMOLITION FLOOR PLAN - FIRST FLOOR
		Y	EDT001	BUILDING LINK - B29 TO B48 & B48 TO B49 - DEMOLITION AND NEW PLANS
NURS	SE CALL		EDT002 EDT003	BUILDING LINK - B49 TO B50 - DEMOLITION AND NEW PLANS
			EDT003	BUILDING LINK - B50 TO B51 - DEMOLITION AND NEW PLANS BUILDING LINK - B2 TO B4 TO B8 - DEMOLITION AND NEW PLANS
CALL - WALL MOU		VERIF	EDT005	BUILDING LINK - B2 TO B28 - DEMOLITION AND NEW PLANS
STATION	D - DUTY STATION	'	ET01-00	BUILDING 01 - PAGING SPEAKER FLOOR PLAN - BASEMENT
PANEL	E - EMERGENCY PULL STATIO	N	ET01-01	BUILDING 01 - PAGING SPEAKER FLOOR PLAN - FIRST FLOOR
TION	M - MASTER STATION		ET02-00 ET03-00	BUILDING 02 - PAGING SPEAKER FLOOR PLAN - BASEMENT BUILDING 03 - PAGING SPEAKER FLOOR PLAN - BASEMENT
NC	M1 - SECONDARY MASTER ST	ATION	ET03-01	BUILDING 03 - PAGING SPEAKER FLOOR PLAN - BASEMENT BUILDING 03 - PAGING SPEAKER FLOOR PLAN - FIRST FLOOR
	P - PATIENT STATION (ENHANGE)		ET03-02	BUILDING 03 - PAGING SPEAKER FLOOR PLAN - SECOND FLOOR
AFF ASSIST N	P1 - PATIENT STATION (BASIC			
TION	SA - STAFF ASSIST STATION	,		
LICHNI				





 $2 \frac{\text{VA ST CLOUD - ORIENTATION MAP}}{12" = 1'-0"}$

CONSULTANT **DUNHAM ASSOCIATES (0419950-001-00)**

DUNHAM DUNHAM 50 South Sixth Street / Suite 1100 Minneapolis, Minnesota 55402-1540 PHONE 612.465.7550 FAX 612.465.7551 WEB dunhameng.com mechanical + electrical consulting engineering ANDERSON Anderson Engineering of Minnesota, LLC 13605 1st Avenue North

AE PROJECT NUMBER: Project Number

ARCHITECT/ENGINEER OF RECORD

Plymouth, MN 55441 763-412-4000 (o) 763-412-4090 (f) ENVIRONMENTAL SERVICES • LANDSCAPE ARCHITECTURE | www.ae-mn.com

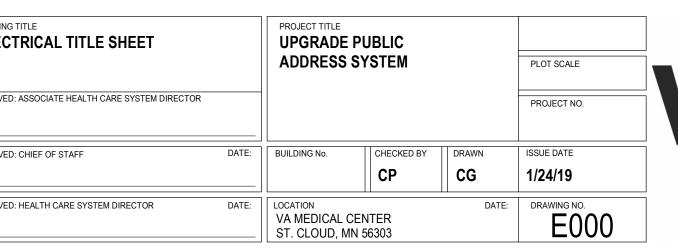
STAMP I hereby certify that this plan, specification, or report was prepared by me or under my direct supervision and that I am a duly Licensed Professional Engineer under the Laws of the state of Minnesota.

Signature

Mur Pelliod Name Chris M. Pilliod, P.E. Date __1/24/19 Registration Number 50826

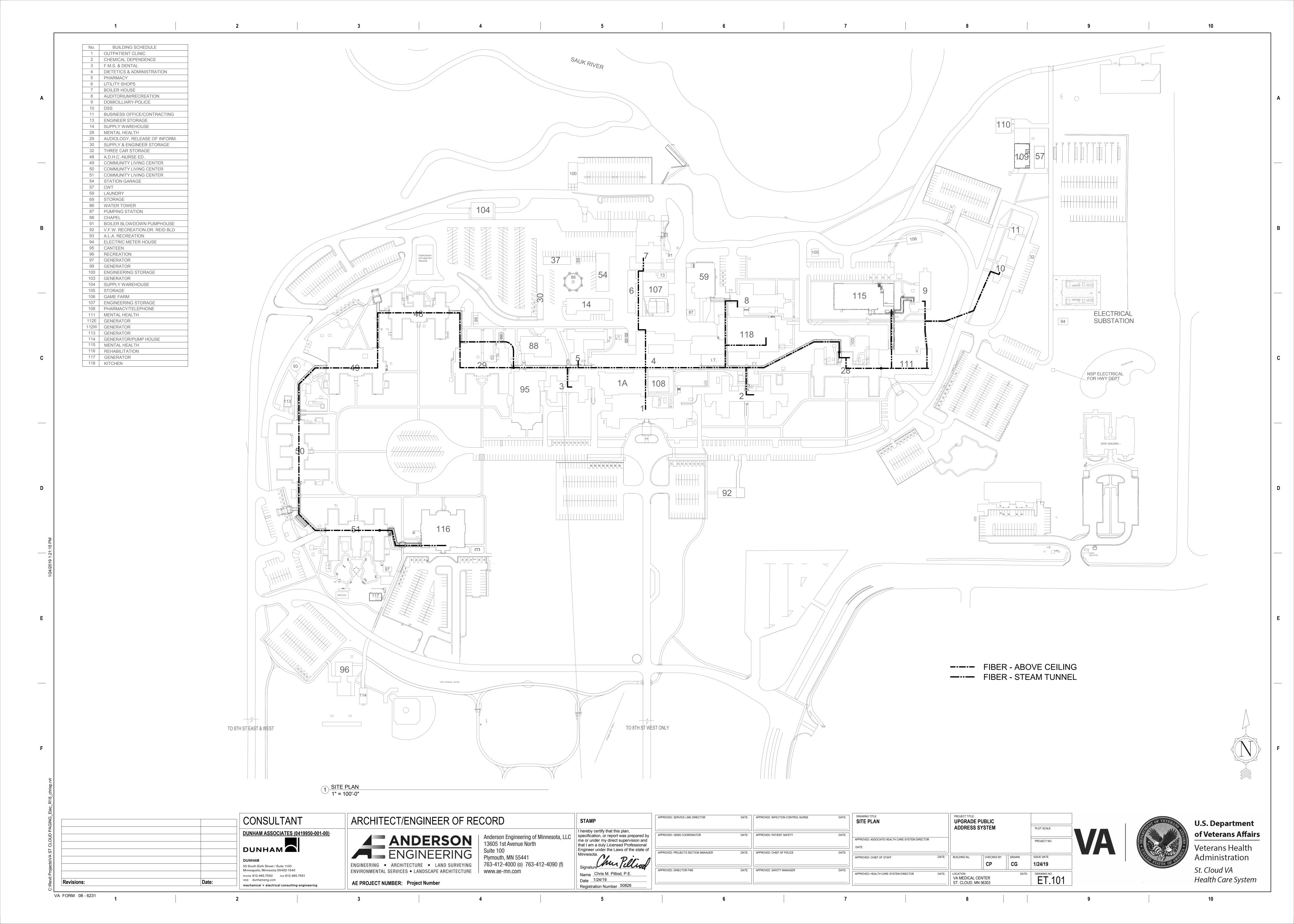
OVED: SERVICE LINE DIRECTOR	DATE:	APPROVED: INFECTION CONTROL NURSE	DATE:	ELECT
OVED: GEMS COORDINATOR	DATE:	APPROVED: PATIENT SAFETY	DATE:	APPROVED:
OVED: PROJECTS SECTION MANAGER	DATE:	APPROVED: CHIEF OF POLICE	DATE:	APPROVED:
OVED: DIRECTOR FMS	DATE:	APPROVED: SAFETY MANAGER	DATE:	APPROVED:


VERIFY







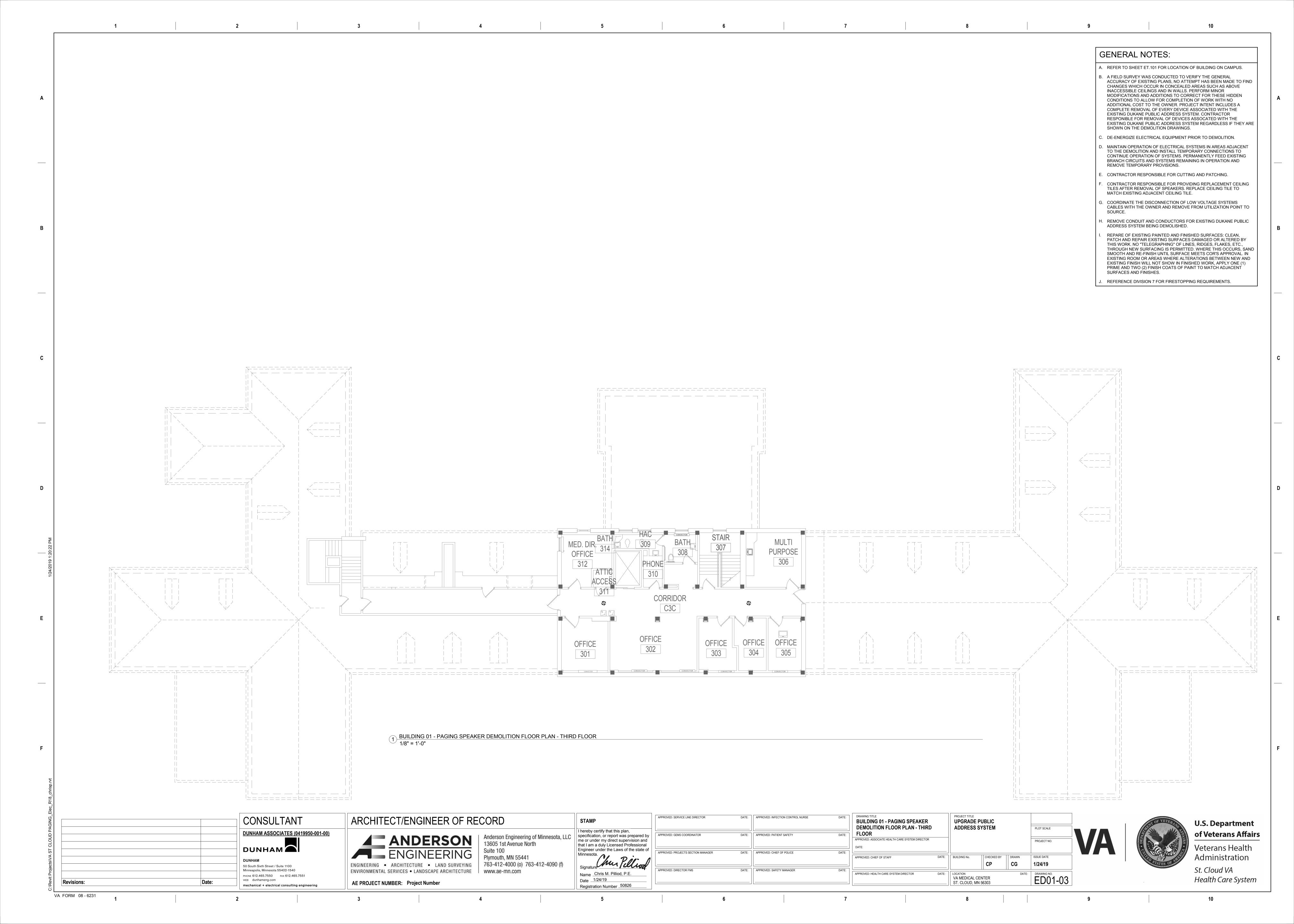


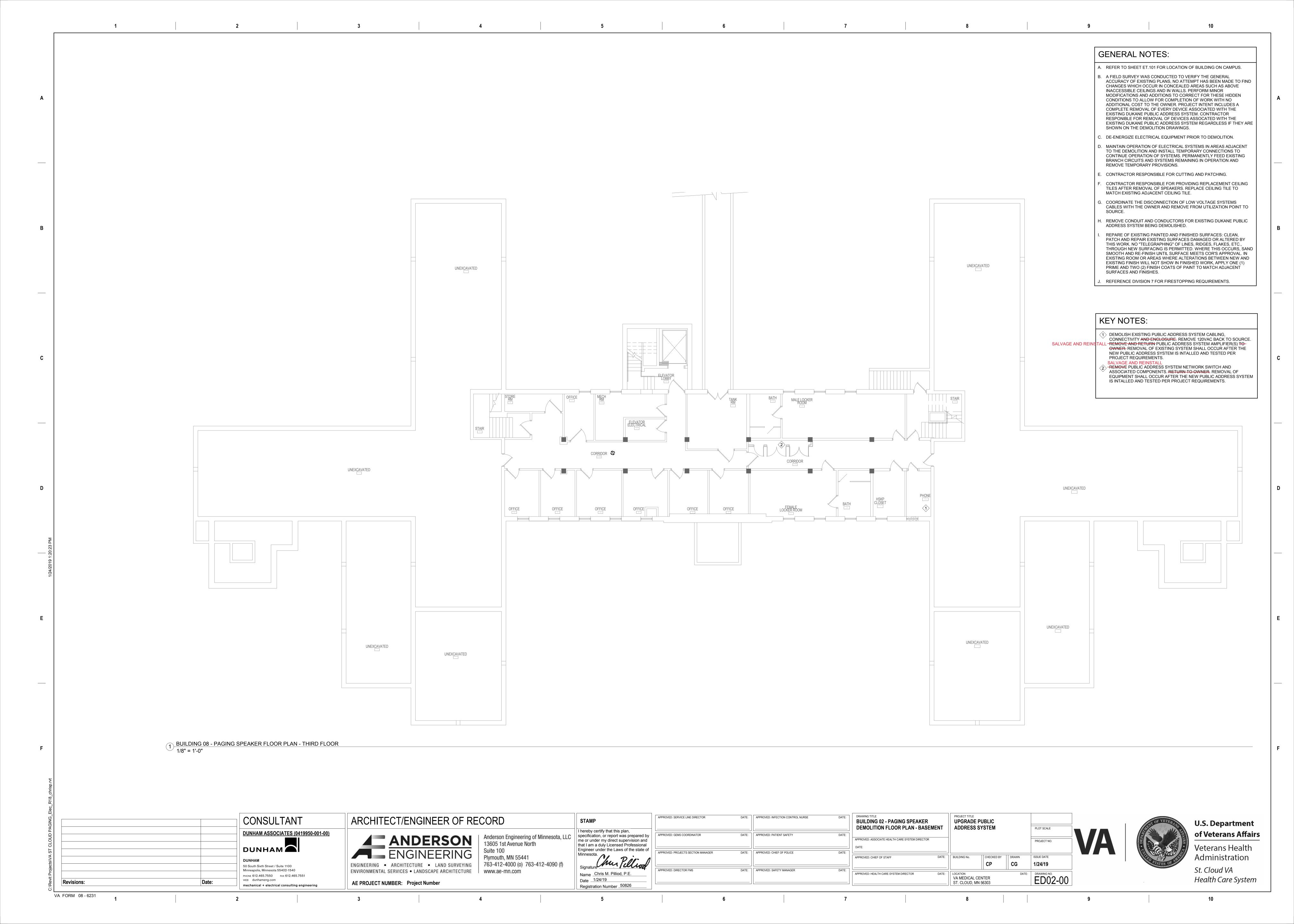


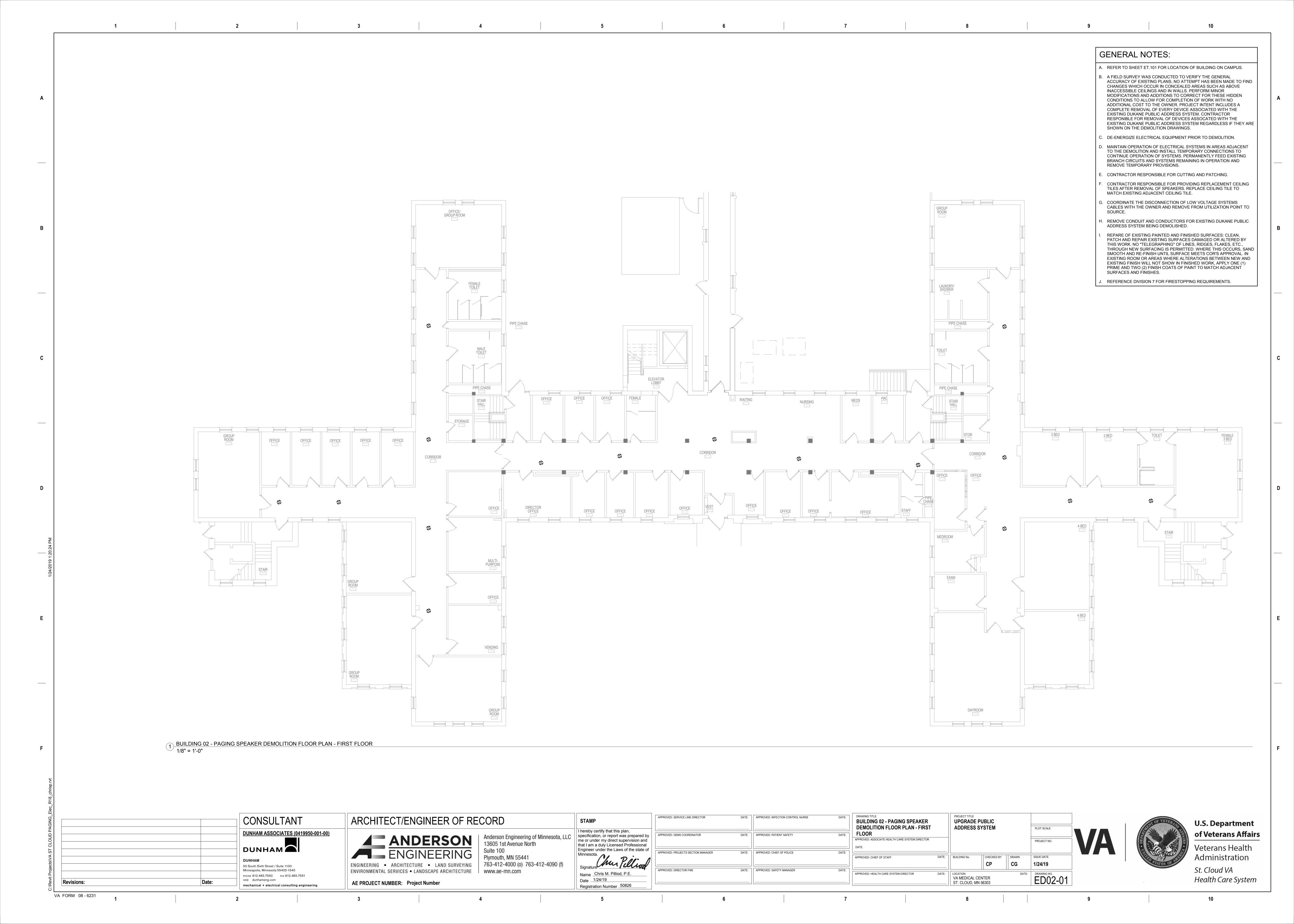


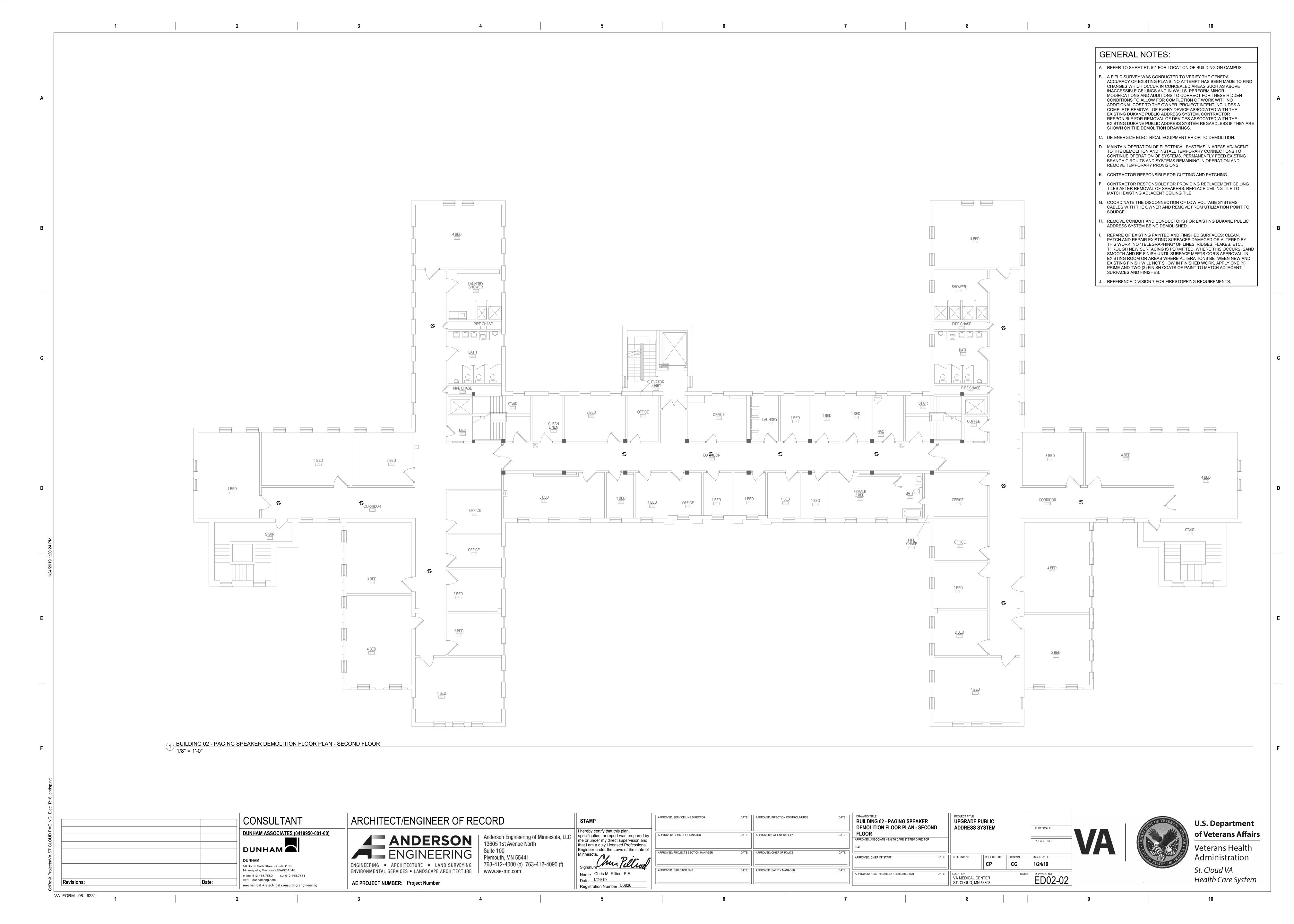


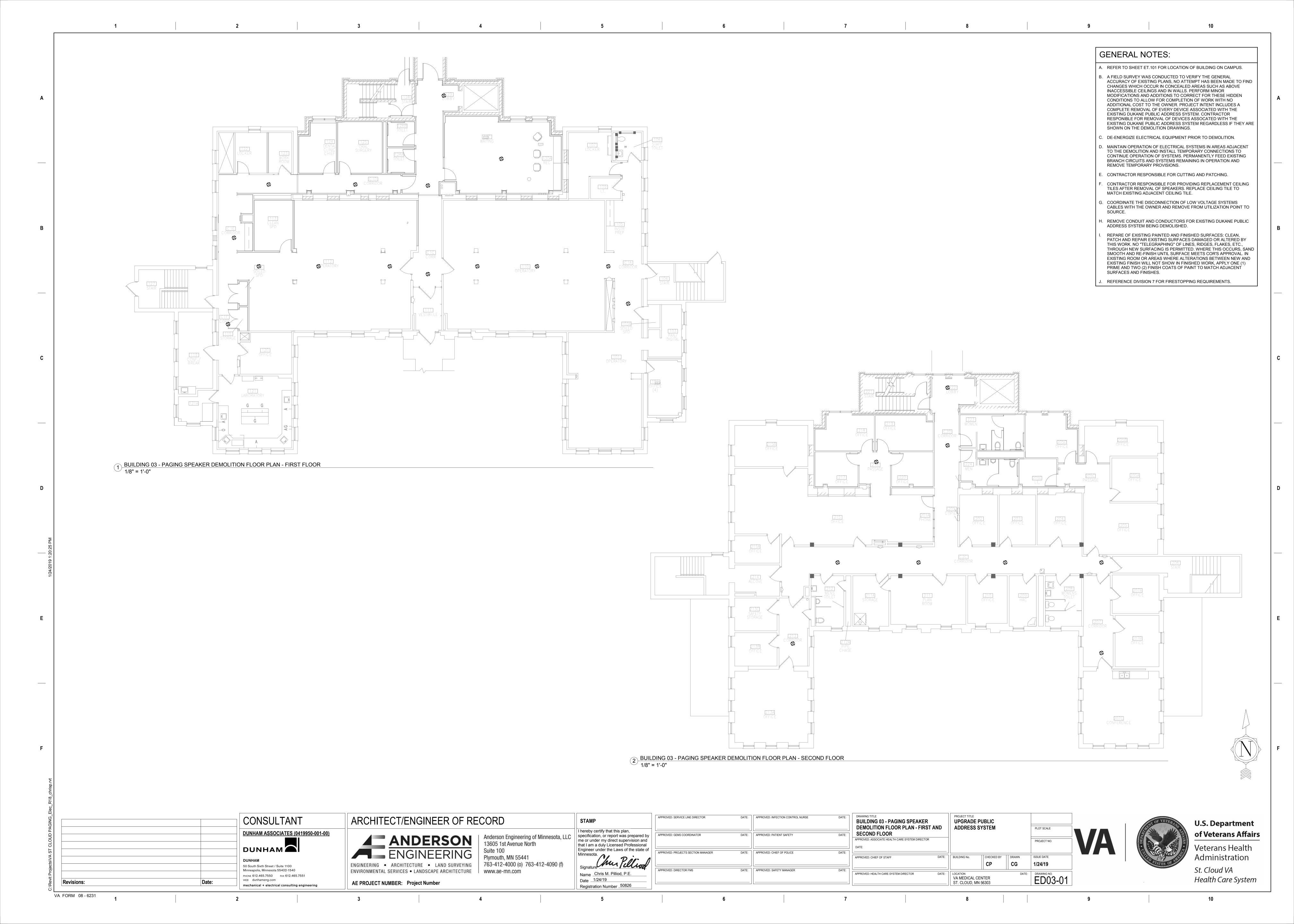





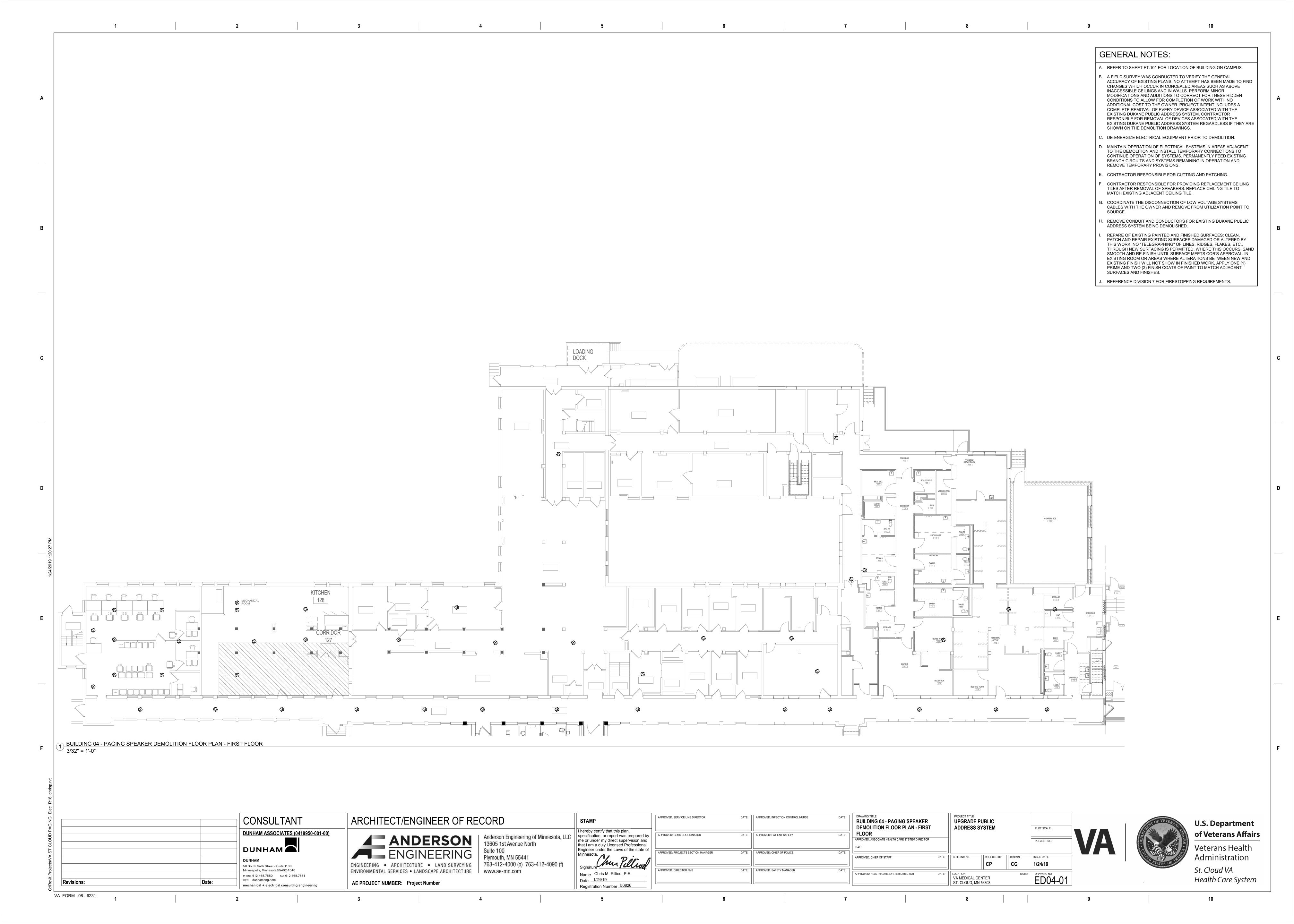





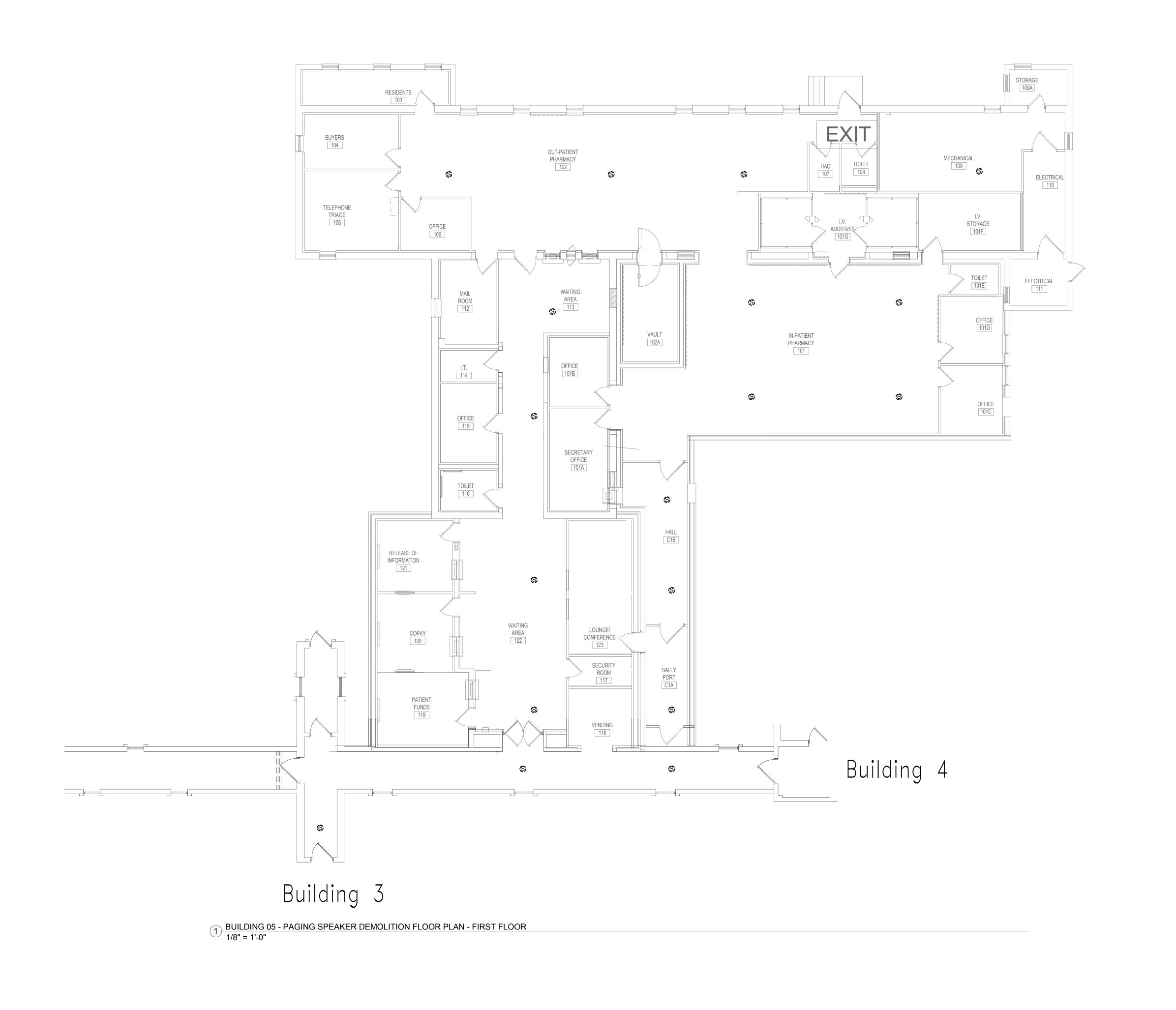












A. REFER TO SHEET ET.101 FOR LOCATION OF BUILDING ON CAMPUS. B. A FIELD SURVEY WAS CONDUCTED TO VERIFY THE GENERAL ACCURACY OF EXISTING PLANS, NO ATTEMPT HAS BEEN MADE TO FIND CHANGES WHICH OCCUR IN CONCEALED AREAS SUCH AS ABOVE INACCESSIBLE CEILINGS AND IN WALLS. PERFORM MINOR MODIFICATIONS AND ADDITIONS TO CORRECT FOR THESE HIDDEN CONDITIONS TO ALLOW FOR COMPLETION OF WORK WITH NO

ADDITIONAL COST TO THE OWNER. PROJECT INTENT INCLUDES A COMPLETE REMOVAL OF EVERY DEVICE ASSOCIATED WITH THE EXISTING DUKANE PUBLIC ADDRESS SYSTEM. CONTRACTOR RESPONIBLE FOR REMOVAL OF DEVICES ASSOCATED WITH THE EXISTING DUKANE PUBLIC ADDRESS SYSTEM REGARDLESS IF THEY ARE SHOWN ON THE DEMOLITION DRAWINGS.

- . DE-ENERGIZE ELECTRICAL EQUIPMENT PRIOR TO DEMOLITION.
- . MAINTAIN OPERATION OF ELECTRICAL SYSTEMS IN AREAS ADJACENT TO THE DEMOLITION AND INSTALL TEMPORARY CONNECTIONS TO CONTINUE OPERATION OF SYSTEMS. PERMANENTLY FEED EXISTING BRANCH CIRCUITS AND SYSTEMS REMAINING IN OPERATION AND REMOVE TEMPORARY PROVISIONS.
- CONTRACTOR RESPONSIBLE FOR CUTTING AND PATCHING. CONTRACTOR RESPONSIBLE FOR PROVIDING REPLACEMENT CEILING TILES AFTER REMOVAL OF SPEAKERS. REPLACE CEILING TILE TO

MATCH EXISTING ADJACENT CEILING TILE.

- 6. COORDINATE THE DISCONNECTION OF LOW VOLTAGE SYSTEMS CABLES WITH THE OWNER AND REMOVE FROM UTILIZATION POINT TO
- . REMOVE CONDUIT AND CONDUCTORS FOR EXISTING DUKANE PUBLIC ADDRESS SYSTEM BEING DEMOLISHED.

REPARE OF EXISTING PAINTED AND FINISHED SURFACES: CLEAN, PATCH AND REPAIR EXISTING SURFACES DAMAGED OR ALTERED BY THIS WORK. NO "TELEGRAPHING" OF LINES, RIDGES, FLAKES, ETC., THROUGH NEW SURFACING IS PERMITTED. WHERE THIS OCCURS, SAND SMOOTH AND RE-FINISH UNTIL SURFACE MEETS COR'S APPROVAL. IN EXISTING ROOM OR AREAS WHERE ALTERATIONS BETWEEN NEW AND EXISTING FINISH WILL NOT SHOW IN FINISHED WORK, APPLY ONE (1) PRIME AND TWO (2) FINISH COATS OF PAINT TO MATCH ADJACENT SURFACES AND FINISHES.

REFERENCE DIVISION 7 FOR FIRESTOPPING REQUIREMENTS.



PLOT SCALE

1/24/19

ED05-01



U.S. Department of Veterans Affairs Veterans Health Administration St. Cloud VA Health Care System

PHONE 612.465.7550 FAX 612.465.7551 WEB dunhameng.com AE PROJECT NUMBER: Project Number mechanical + electrical consulting engineering VA FORM 08 - 6231

DUNHAM

Revisions:

CONSULTANT

DUNHAM

50 South Sixth Street / Suite 1100

Minneapolis, Minnesota 55402-1540

DUNHAM ASSOCIATES (0419950-001-00)

ARCHITECT/ENGINEER OF RECORD ANDERSON Anderson Engineering of Minnesota, LLC 13605 1st Avenue North Plymouth, MN 55441

763-412-4000 (o) 763-412-4090 (f) ENVIRONMENTAL SERVICES • LANDSCAPE ARCHITECTURE | www.ae-mn.com

I hereby certify that this plan, specification, or report was prepared by me or under my direct supervision and that I am a duly Licensed Professional Engineer under the Laws of the state of Minnesota.

Signature

Minnesota

Signature Name Chris M. Pilliod, P.E. Registration Number 50826

STAMP

APPROVED: SERVICE LINE DIRECTOR

FLOOR APPROVED: GEMS COORDINATOR DATE: APPROVED: PATIENT SAFETY APPROVED: ASSOCIATE HEALTH CARE SYSTEM DIRECTOR APPROVED: PROJECTS SECTION MANAGER DATE: APPROVED: CHIEF OF POLICE APPROVED: DIRECTOR FMS DATE: APPROVED: SAFETY MANAGER

DATE: APPROVED: INFECTION CONTROL NURSE

APPROVED: CHIEF OF STAFF

APPROVED: HEALTH CARE SYSTEM DIRECTOR

BUILDING 05 - PAGING SPEAKER

DEMOLITION FLOOR PLAN - FIRST

DATE: BUILDING No. CHECKED BY DRAWN СР CG DATE: LOCATION VA MEDICAL CENTER ST. CLOUD, MN 56303

UPGRADE PUBLIC

ADDRESS SYSTEM

ELECTRICAL SHOP

BUILDING 06 - PAGING SPEAKER DEMOLITION FLOOR PLAN - FIRST FLOOR

CONSULTANT **DUNHAM ASSOCIATES (0419950-001-00)** DUNHAM DUNHAM 50 South Sixth Street / Suite 1100 Minneapolis, Minnesota 55402-1540

Revisions:

VA FORM 08 - 6231

PHONE 612.465.7550 FAX 612.465.7551

mechanical + electrical consulting engineering

WEB dunhameng.com

ARCHITECT/ENGINEER OF RECORD ANDERSON Anderson Engineering of Minnesota, LLC 13605 1st Avenue North ENVIRONMENTAL SERVICES • LANDSCAPE ARCHITECTURE | www.ae-mn.com

AE PROJECT NUMBER: Project Number

Plymouth, MN 55441 763-412-4000 (o) 763-412-4090 (f)

STAMP I hereby certify that this plan, specification, or report was prepared by me or under my direct supervision and that I am a duly Licensed Professional Engineer under the Laws of the state of Minnesota.

Signature

Minnesota

Signature Name Chris M. Pilliod, P.E. Date __1/24/19 Registration Number 50826

APPROVED: SERVICE LINE DIRECTOR

				DEMOLI
APPROVED: GEMS COORDINATOR	DATE:	APPROVED: PATIENT SAFETY	DATE:	FLOOR APPROVED: AS
				DATE:
APPROVED: PROJECTS SECTION MANAGER	DATE:	APPROVED: CHIEF OF POLICE	DATE:	
				APPROVED: CH
APPROVED: DIRECTOR FMS	DATE:	APPROVED: SAFETY MANAGER	DATE:	
				APPROVED: HE

DATE: APPROVED: INFECTION CONTROL NURSE

AWING TITLE UILDING 06 - PAGING SPEAKER		PROJECT TITLE UPGRADE PL				
EMOLITION FLOOR PLAN - FIRST LOOR		ADDRESS SY	STEM		PLOT SCALE	
ROVED: ASSOCIATE HEALTH CARE SYSTEM DIRECTOR					PROJECT NO.	
TE:						
ROVED: CHIEF OF STAFF	DATE:	BUILDING No.	CHECKED BY	DRAWN	ISSUE DATE	-
			СР	CG	1/24/19	
ROVED: HEALTH CARE SYSTEM DIRECTOR	DATE:	VA MEDICAL CEN ST. CLOUD, MN 5	ED06-01			





GENERAL NOTES:

A. REFER TO SHEET ET.101 FOR LOCATION OF BUILDING ON CAMPUS.

ACCURACY OF EXISTING PLANS, NO ATTEMPT HAS BEEN MADE TO FIND CHANGES WHICH OCCUR IN CONCEALED AREAS SUCH AS ABOVE

EXISTING DUKANE PUBLIC ADDRESS SYSTEM REGARDLESS IF THEY ARE

MODIFICATIONS AND ADDITIONS TO CORRECT FOR THESE HIDDEN CONDITIONS TO ALLOW FOR COMPLETION OF WORK WITH NO ADDITIONAL COST TO THE OWNER. PROJECT INTENT INCLUDES A COMPLETE REMOVAL OF EVERY DEVICE ASSOCIATED WITH THE EXISTING DUKANE PUBLIC ADDRESS SYSTEM. CONTRACTOR RESPONIBLE FOR REMOVAL OF DEVICES ASSOCATED WITH THE

B. A FIELD SURVEY WAS CONDUCTED TO VERIFY THE GENERAL

INACCESSIBLE CEILINGS AND IN WALLS. PERFORM MINOR

C. DE-ENERGIZE ELECTRICAL EQUIPMENT PRIOR TO DEMOLITION.

E. CONTRACTOR RESPONSIBLE FOR CUTTING AND PATCHING.

G. COORDINATE THE DISCONNECTION OF LOW VOLTAGE SYSTEMS

. MAINTAIN OPERATION OF ELECTRICAL SYSTEMS IN AREAS ADJACENT TO THE DEMOLITION AND INSTALL TEMPORARY CONNECTIONS TO CONTINUE OPERATION OF SYSTEMS. PERMANENTLY FEED EXISTING BRANCH CIRCUITS AND SYSTEMS REMAINING IN OPERATION AND

CONTRACTOR RESPONSIBLE FOR PROVIDING REPLACEMENT CEILING TILES AFTER REMOVAL OF SPEAKERS. REPLACE CEILING TILE TO

CABLES WITH THE OWNER AND REMOVE FROM UTILIZATION POINT TO

. REMOVE CONDUIT AND CONDUCTORS FOR EXISTING DUKANE PUBLIC

SMOOTH AND RE-FINISH UNTIL SURFACE MEETS COR'S APPROVAL. IN EXISTING ROOM OR AREAS WHERE ALTERATIONS BETWEEN NEW AND EXISTING FINISH WILL NOT SHOW IN FINISHED WORK, APPLY ONE (1) PRIME AND TWO (2) FINISH COATS OF PAINT TO MATCH ADJACENT

REPARE OF EXISTING PAINTED AND FINISHED SURFACES: CLEAN, PATCH AND REPAIR EXISTING SURFACES DAMAGED OR ALTERED BY THIS WORK. NO "TELEGRAPHING" OF LINES, RIDGES, FLAKES, ETC., THROUGH NEW SURFACING IS PERMITTED. WHERE THIS OCCURS, SAND

REFERENCE DIVISION 7 FOR FIRESTOPPING REQUIREMENTS.


SHOWN ON THE DEMOLITION DRAWINGS.

REMOVE TEMPORARY PROVISIONS.

MATCH EXISTING ADJACENT CEILING TILE.

ADDRESS SYSTEM BEING DEMOLISHED.

SURFACES AND FINISHES.



that I am a duly Licensed Professional

Minnesota.

Signature

Minder the Laws of the state of th

Name Chris M. Pilliod, P.E.

Plymouth, MN 55441

ENVIRONMENTAL SERVICES • LANDSCAPE ARCHITECTURE | www.ae-mn.com

AE PROJECT NUMBER: Project Number

763-412-4000 (o) 763-412-4090 (f)

Engineer under the Laws of the state of

APPROVED: PROJECTS SECTION MANAGER

APPROVED: DIRECTOR FMS

DATE: APPROVED: CHIEF OF POLICE

DATE: APPROVED: SAFETY MANAGER

CONSULTANT

DUNHAM

50 South Sixth Street / Suite 1100

WEB dunhameng.com

Minneapolis, Minnesota 55402-1540

PHONE 612.465.7550 FAX 612.465.7551

mechanical + electrical consulting engineering

DUNHAM

Revisions:

VA FORM 08 - 6231

DUNHAM ASSOCIATES (0419950-001-00)

GENERAL NOTES:

A. REFER TO SHEET ET.101 FOR LOCATION OF BUILDING ON CAMPUS. B. A FIELD SURVEY WAS CONDUCTED TO VERIFY THE GENERAL ACCURACY OF EXISTING PLANS, NO ATTEMPT HAS BEEN MADE TO FIND CHANGES WHICH OCCUR IN CONCEALED AREAS SUCH AS ABOVE INACCESSIBLE CEILINGS AND IN WALLS. PERFORM MINOR MODIFICATIONS AND ADDITIONS TO CORRECT FOR THESE HIDDEN CONDITIONS TO ALLOW FOR COMPLETION OF WORK WITH NO ADDITIONAL COST TO THE OWNER. PROJECT INTENT INCLUDES A COMPLETE REMOVAL OF EVERY DEVICE ASSOCIATED WITH THE

> SHOWN ON THE DEMOLITION DRAWINGS. C. DE-ENERGIZE ELECTRICAL EQUIPMENT PRIOR TO DEMOLITION.

EXISTING DUKANE PUBLIC ADDRESS SYSTEM. CONTRACTOR RESPONIBLE FOR REMOVAL OF DEVICES ASSOCATED WITH THE

EXISTING DUKANE PUBLIC ADDRESS SYSTEM REGARDLESS IF THEY ARE

. MAINTAIN OPERATION OF ELECTRICAL SYSTEMS IN AREAS ADJACENT TO THE DEMOLITION AND INSTALL TEMPORARY CONNECTIONS TO CONTINUE OPERATION OF SYSTEMS. PERMANENTLY FEED EXISTING BRANCH CIRCUITS AND SYSTEMS REMAINING IN OPERATION AND REMOVE TEMPORARY PROVISIONS.

E. CONTRACTOR RESPONSIBLE FOR CUTTING AND PATCHING. CONTRACTOR RESPONSIBLE FOR PROVIDING REPLACEMENT CEILING TILES AFTER REMOVAL OF SPEAKERS. REPLACE CEILING TILE TO

MATCH EXISTING ADJACENT CEILING TILE. G. COORDINATE THE DISCONNECTION OF LOW VOLTAGE SYSTEMS CABLES WITH THE OWNER AND REMOVE FROM UTILIZATION POINT TO

. REMOVE CONDUIT AND CONDUCTORS FOR EXISTING DUKANE PUBLIC ADDRESS SYSTEM BEING DEMOLISHED.

REPARE OF EXISTING PAINTED AND FINISHED SURFACES: CLEAN, PATCH AND REPAIR EXISTING SURFACES DAMAGED OR ALTERED BY THIS WORK. NO "TELEGRAPHING" OF LINES, RIDGES, FLAKES, ETC., THROUGH NEW SURFACING IS PERMITTED. WHERE THIS OCCURS, SAND SMOOTH AND RE-FINISH UNTIL SURFACE MEETS COR'S APPROVAL. IN EXISTING ROOM OR AREAS WHERE ALTERATIONS BETWEEN NEW AND EXISTING FINISH WILL NOT SHOW IN FINISHED WORK, APPLY ONE (1) PRIME AND TWO (2) FINISH COATS OF PAINT TO MATCH ADJACENT SURFACES AND FINISHES.

REFERENCE DIVISION 7 FOR FIRESTOPPING REQUIREMENTS.





U.S. Department of Veterans Affairs Veterans Health Administration St. Cloud VA Health Care System

ED07-01 VA MEDICAL CENTER ST. CLOUD, MN 56303 Date __1/24/19 Registration Number 50826

APPROVED: CHIEF OF STAFF

APPROVED: HEALTH CARE SYSTEM DIRECTOR

DATE: BUILDING No.

DATE: LOCATION

CHECKED BY DRAWN

CG

1/24/19

СР



A. REFER TO SHEET ET.101 FOR LOCATION OF BUILDING ON CAMPUS.

B. A FIELD SURVEY WAS CONDUCTED TO VERIFY THE GENERAL ACCURACY OF EXISTING PLANS, NO ATTEMPT HAS BEEN MADE TO FIND CHANGES WHICH OCCUR IN CONCEALED AREAS SUCH AS ABOVE INACCESSIBLE CEILINGS AND IN WALLS. PERFORM MINOR MODIFICATIONS AND ADDITIONS TO CORRECT FOR THESE HIDDEN CONDITIONS TO ALLOW FOR COMPLETION OF WORK WITH NO ADDITIONAL COST TO THE OWNER. PROJECT INTENT INCLUDES A COMPLETE REMOVAL OF EVERY DEVICE ASSOCIATED WITH THE EXISTING DUKANE PUBLIC ADDRESS SYSTEM. CONTRACTOR RESPONIBLE FOR REMOVAL OF DEVICES ASSOCATED WITH THE EXISTING DUKANE PUBLIC ADDRESS SYSTEM REGARDLESS IF THEY ARE SHOWN ON THE DEMOLITION DRAWINGS.

C. DE-ENERGIZE ELECTRICAL EQUIPMENT PRIOR TO DEMOLITION.

. MAINTAIN OPERATION OF ELECTRICAL SYSTEMS IN AREAS ADJACENT TO THE DEMOLITION AND INSTALL TEMPORARY CONNECTIONS TO CONTINUE OPERATION OF SYSTEMS. PERMANENTLY FEED EXISTING BRANCH CIRCUITS AND SYSTEMS REMAINING IN OPERATION AND REMOVE TEMPORARY PROVISIONS.

E. CONTRACTOR RESPONSIBLE FOR CUTTING AND PATCHING. CONTRACTOR RESPONSIBLE FOR PROVIDING REPLACEMENT CEILING TILES AFTER REMOVAL OF SPEAKERS. REPLACE CEILING TILE TO

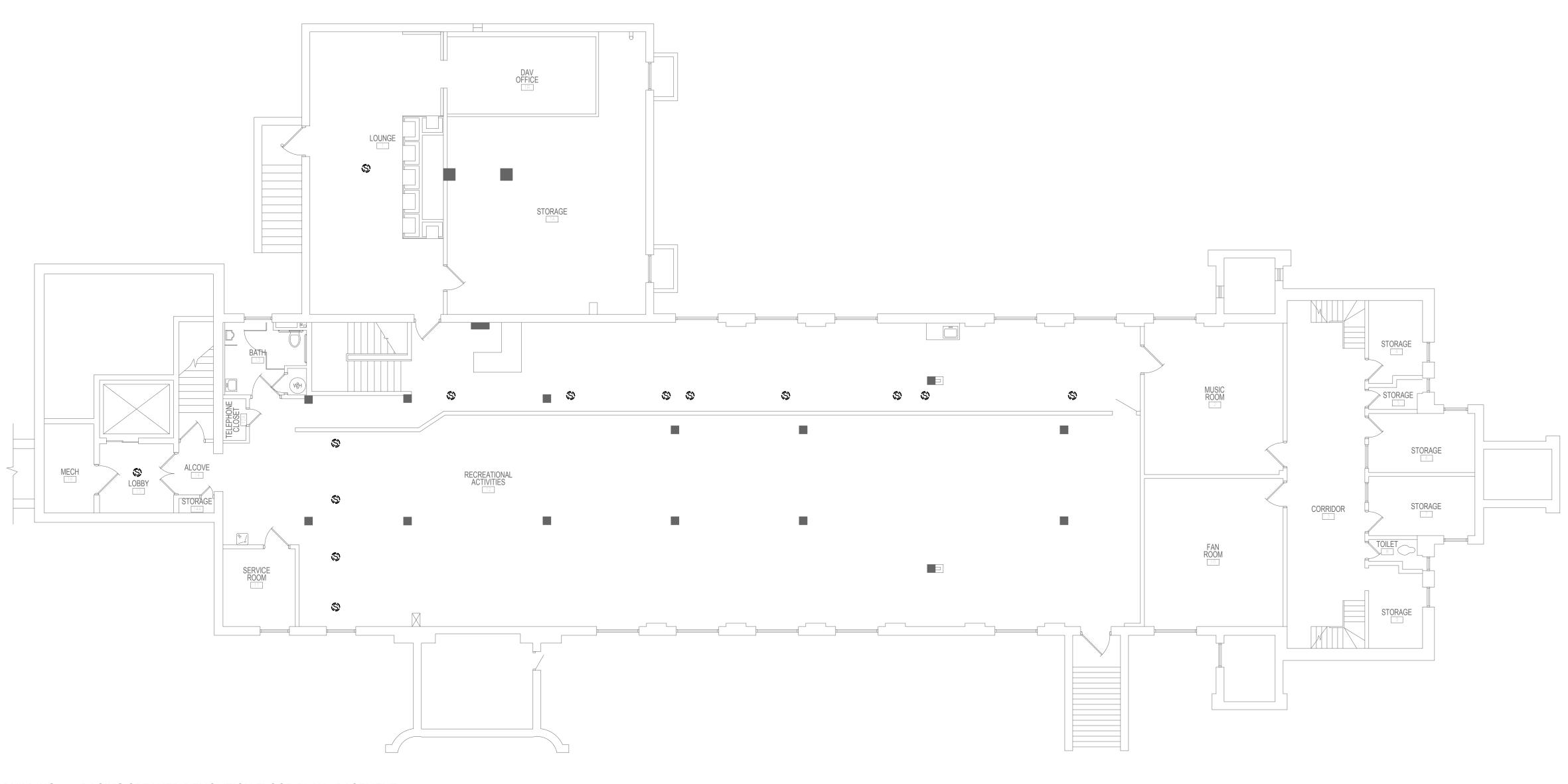
MATCH EXISTING ADJACENT CEILING TILE.

G. COORDINATE THE DISCONNECTION OF LOW VOLTAGE SYSTEMS CABLES WITH THE OWNER AND REMOVE FROM UTILIZATION POINT TO

. REMOVE CONDUIT AND CONDUCTORS FOR EXISTING DUKANE PUBLIC ADDRESS SYSTEM BEING DEMOLISHED.

REPARE OF EXISTING PAINTED AND FINISHED SURFACES: CLEAN, PATCH AND REPAIR EXISTING SURFACES DAMAGED OR ALTERED BY THIS WORK. NO "TELEGRAPHING" OF LINES, RIDGES, FLAKES, ETC., THROUGH NEW SURFACING IS PERMITTED. WHERE THIS OCCURS, SAND SMOOTH AND RE-FINISH UNTIL SURFACE MEETS COR'S APPROVAL. IN EXISTING ROOM OR AREAS WHERE ALTERATIONS BETWEEN NEW AND EXISTING FINISH WILL NOT SHOW IN FINISHED WORK, APPLY ONE (1) PRIME AND TWO (2) FINISH COATS OF PAINT TO MATCH ADJACENT SURFACES AND FINISHES.

REFERENCE DIVISION 7 FOR FIRESTOPPING REQUIREMENTS.



BUILDING 08 - PAGING SPEAKER DEMOLITION FLOOR PLAN - BASEMENT

CONSULTANT **DUNHAM ASSOCIATES (0419950-001-00)** DUNHAM DUNHAM 50 South Sixth Street / Suite 1100 Minneapolis, Minnesota 55402-1540

Revisions:

VA FORM 08 - 6231

PHONE 612.465.7550 FAX 612.465.7551

mechanical + electrical consulting engineering

WEB dunhameng.com

ARCHITECT/ENGINEER OF RECORD ANDERSON | Anderson Engineering of Minnesota, LLC 13605 1st Avenue North ENVIRONMENTAL SERVICES • LANDSCAPE ARCHITECTURE | www.ae-mn.com

AE PROJECT NUMBER: Project Number

Plymouth, MN 55441 763-412-4000 (o) 763-412-4090 (f)

STAMP I hereby certify that this plan, specification, or report was prepared by me or under my direct supervision and that I am a duly Licensed Professional Engineer under the Laws of the state of Minnesota.

Signature

Minder the Laws of the state of th Name Chris M. Pilliod, P.E. Date __1/24/19 Registration Number 50826

APPROVED: SERVICE LINE DIRECTOR DATE: APPROVED: INFECTION CONTROL NURSE APPROVED: GEMS COORDINATOR DATE: APPROVED: PATIENT SAFETY APPROVED: PROJECTS SECTION MANAGER DATE: APPROVED: CHIEF OF POLICE APPROVED: DIRECTOR FMS DATE: APPROVED: SAFETY MANAGER

UPGRADE PUBLIC BUILDING 08 - PAGING SPEAKER ADDRESS SYSTEM **DEMOLITION FLOOR PLAN - BASEMENT** PLOT SCALE APPROVED: ASSOCIATE HEALTH CARE SYSTEM DIRECTOR DATE: BUILDING No. CHECKED BY DRAWN APPROVED: CHIEF OF STAFF 1/24/19 СР CG ED08-00 APPROVED: HEALTH CARE SYSTEM DIRECTOR DATE: LOCATION VA MEDICAL CENTER ST. CLOUD, MN 56303







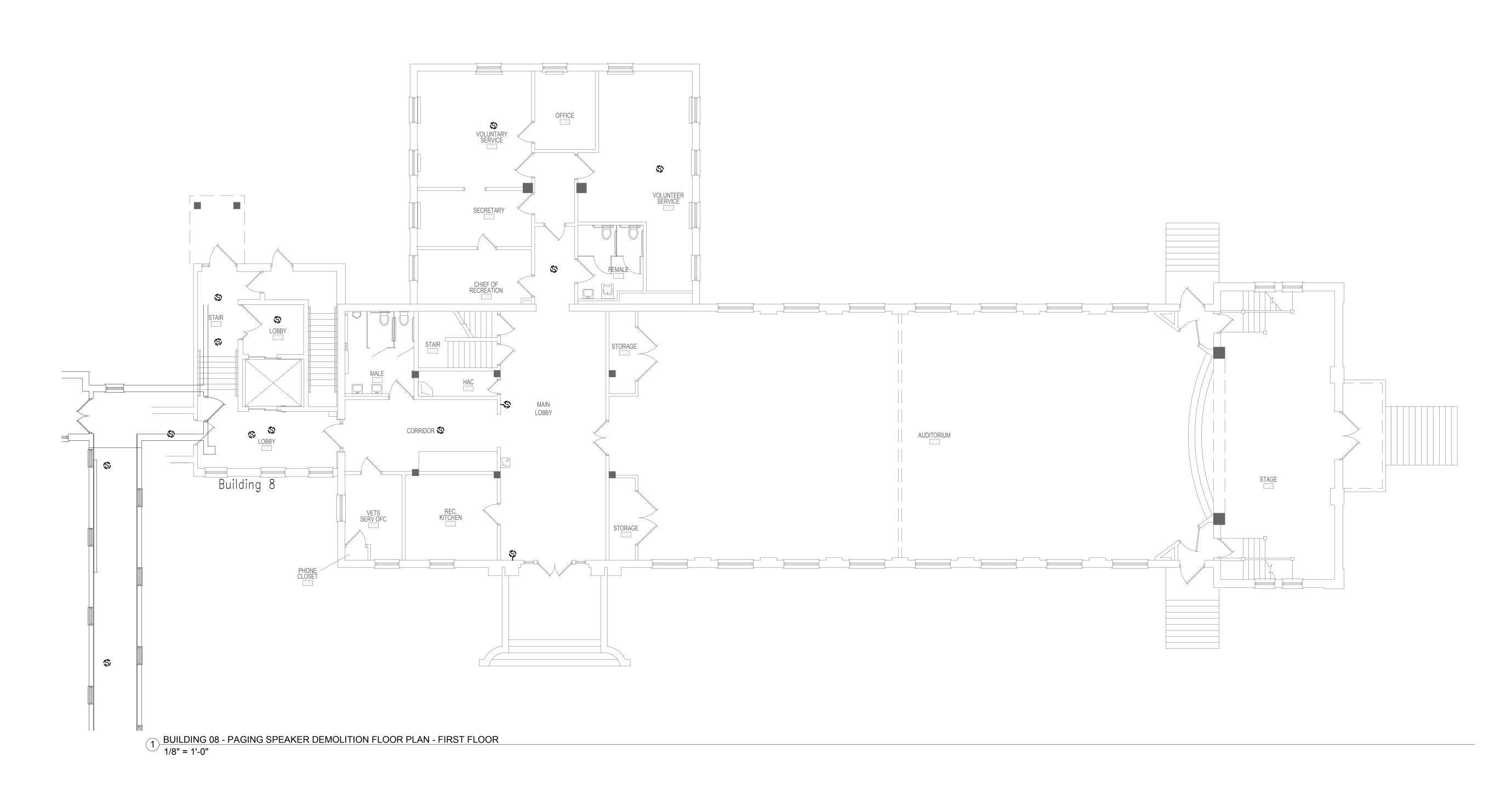
- A. REFER TO SHEET ET.101 FOR LOCATION OF BUILDING ON CAMPUS.
- B. A FIELD SURVEY WAS CONDUCTED TO VERIFY THE GENERAL ACCURACY OF EXISTING PLANS, NO ATTEMPT HAS BEEN MADE TO FIND CHANGES WHICH OCCUR IN CONCEALED AREAS SUCH AS ABOVE INACCESSIBLE CEILINGS AND IN WALLS. PERFORM MINOR MODIFICATIONS AND ADDITIONS TO CORRECT FOR THESE HIDDEN CONDITIONS TO ALLOW FOR COMPLETION OF WORK WITH NO ADDITIONAL COST TO THE OWNER. PROJECT INTENT INCLUDES A COMPLETE REMOVAL OF EVERY DEVICE ASSOCIATED WITH THE EXISTING DUKANE PUBLIC ADDRESS SYSTEM. CONTRACTOR RESPONIBLE FOR REMOVAL OF DEVICES ASSOCATED WITH THE EXISTING DUKANE PUBLIC ADDRESS SYSTEM REGARDLESS IF THEY ARE SHOWN ON THE DEMOLITION DRAWINGS.
- C. DE-ENERGIZE ELECTRICAL EQUIPMENT PRIOR TO DEMOLITION.
- . MAINTAIN OPERATION OF ELECTRICAL SYSTEMS IN AREAS ADJACENT TO THE DEMOLITION AND INSTALL TEMPORARY CONNECTIONS TO CONTINUE OPERATION OF SYSTEMS. PERMANENTLY FEED EXISTING BRANCH CIRCUITS AND SYSTEMS REMAINING IN OPERATION AND REMOVE TEMPORARY PROVISIONS.
- E. CONTRACTOR RESPONSIBLE FOR CUTTING AND PATCHING. CONTRACTOR RESPONSIBLE FOR PROVIDING REPLACEMENT CEILING TILES AFTER REMOVAL OF SPEAKERS. REPLACE CEILING TILE TO
- G. COORDINATE THE DISCONNECTION OF LOW VOLTAGE SYSTEMS CABLES WITH THE OWNER AND REMOVE FROM UTILIZATION POINT TO

MATCH EXISTING ADJACENT CEILING TILE.

. REMOVE CONDUIT AND CONDUCTORS FOR EXISTING DUKANE PUBLIC ADDRESS SYSTEM BEING DEMOLISHED.

REPARE OF EXISTING PAINTED AND FINISHED SURFACES: CLEAN, PATCH AND REPAIR EXISTING SURFACES DAMAGED OR ALTERED BY THIS WORK. NO "TELEGRAPHING" OF LINES, RIDGES, FLAKES, ETC., THROUGH NEW SURFACING IS PERMITTED. WHERE THIS OCCURS, SAND SMOOTH AND RE-FINISH UNTIL SURFACE MEETS COR'S APPROVAL. IN EXISTING ROOM OR AREAS WHERE ALTERATIONS BETWEEN NEW AND EXISTING FINISH WILL NOT SHOW IN FINISHED WORK, APPLY ONE (1) PRIME AND TWO (2) FINISH COATS OF PAINT TO MATCH ADJACENT SURFACES AND FINISHES.

REFERENCE DIVISION 7 FOR FIRESTOPPING REQUIREMENTS.



CONSULTANT **DUNHAM ASSOCIATES (0419950-001-00)** DUNHAM DUNHAM 50 South Sixth Street / Suite 1100 Minneapolis, Minnesota 55402-1540 PHONE 612.465.7550 FAX 612.465.7551 WEB dunhameng.com Revisions: mechanical + electrical consulting engineering

VA FORM 08 - 6231

ARCHITECT/ENGINEER OF RECORD

ANDERSON | Anderson Engineering of Minnesota, LLC 13605 1st Avenue North ENVIRONMENTAL SERVICES • LANDSCAPE ARCHITECTURE | www.ae-mn.com

AE PROJECT NUMBER: Project Number

Plymouth, MN 55441 763-412-4000 (o) 763-412-4090 (f)

STAMP I hereby certify that this plan, specification, or report was prepared by me or under my direct supervision and that I am a duly Licensed Professional Engineer under the Laws of the state of Minnesota.

Signature

Minder the Laws of the state of Minnesota. Name Chris M. Pilliod, P.E. Date 1/24/19 Registration Number 50826

APPROVED: SERVICE LINE DIRECTOR

FLOOR APPROVED: GEMS COORDINATOR DATE: APPROVED: PATIENT SAFETY APPROVED: PROJECTS SECTION MANAGER DATE: APPROVED: CHIEF OF POLICE DATE: APPROVED: SAFETY MANAGER APPROVED: DIRECTOR FMS

DATE: APPROVED: INFECTION CONTROL NURSE

UPGRADE PUBLIC BUILDING 08 - PAGING SPEAKER ADDRESS SYSTEM DEMOLITION FLOOR PLAN - FIRST PLOT SCALE APPROVED: ASSOCIATE HEALTH CARE SYSTEM DIRECTOR DATE: BUILDING No. CHECKED BY DRAWN APPROVED: CHIEF OF STAFF 1/24/19 СР CG ED08-01 APPROVED: HEALTH CARE SYSTEM DIRECTOR DATE: LOCATION VA MEDICAL CENTER ST. CLOUD, MN 56303





U.S. Department of Veterans Affairs Veterans Health Administration St. Cloud VA Health Care System

10

A. REFER TO SHEET ET.101 FOR LOCATION OF BUILDING ON CAMPUS. B. A FIELD SURVEY WAS CONDUCTED TO VERIFY THE GENERAL ACCURACY OF EXISTING PLANS, NO ATTEMPT HAS BEEN MADE TO FIND CHANGES WHICH OCCUR IN CONCEALED AREAS SUCH AS ABOVE INACCESSIBLE CEILINGS AND IN WALLS. PERFORM MINOR MODIFICATIONS AND ADDITIONS TO CORRECT FOR THESE HIDDEN CONDITIONS TO ALLOW FOR COMPLETION OF WORK WITH NO

ADDITIONAL COST TO THE OWNER. PROJECT INTENT INCLUDES A COMPLETE REMOVAL OF EVERY DEVICE ASSOCIATED WITH THE EXISTING DUKANE PUBLIC ADDRESS SYSTEM. CONTRACTOR RESPONIBLE FOR REMOVAL OF DEVICES ASSOCATED WITH THE EXISTING DUKANE PUBLIC ADDRESS SYSTEM REGARDLESS IF THEY ARE SHOWN ON THE DEMOLITION DRAWINGS.

C. DE-ENERGIZE ELECTRICAL EQUIPMENT PRIOR TO DEMOLITION.

. MAINTAIN OPERATION OF ELECTRICAL SYSTEMS IN AREAS ADJACENT TO THE DEMOLITION AND INSTALL TEMPORARY CONNECTIONS TO CONTINUE OPERATION OF SYSTEMS. PERMANENTLY FEED EXISTING BRANCH CIRCUITS AND SYSTEMS REMAINING IN OPERATION AND REMOVE TEMPORARY PROVISIONS.

E. CONTRACTOR RESPONSIBLE FOR CUTTING AND PATCHING. CONTRACTOR RESPONSIBLE FOR PROVIDING REPLACEMENT CEILING TILES AFTER REMOVAL OF SPEAKERS. REPLACE CEILING TILE TO

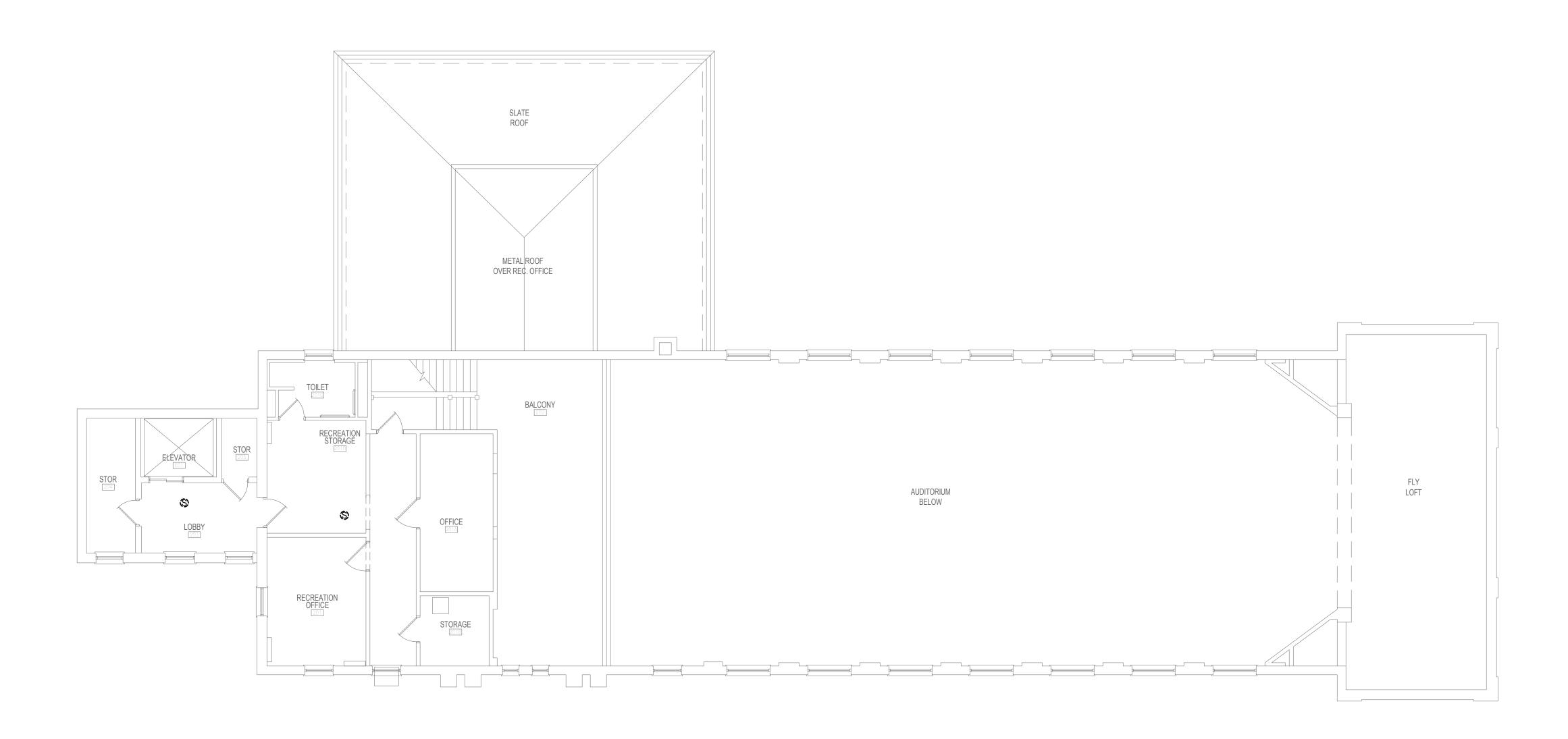
MATCH EXISTING ADJACENT CEILING TILE.

G. COORDINATE THE DISCONNECTION OF LOW VOLTAGE SYSTEMS CABLES WITH THE OWNER AND REMOVE FROM UTILIZATION POINT TO

. REMOVE CONDUIT AND CONDUCTORS FOR EXISTING DUKANE PUBLIC ADDRESS SYSTEM BEING DEMOLISHED.

REPARE OF EXISTING PAINTED AND FINISHED SURFACES: CLEAN, PATCH AND REPAIR EXISTING SURFACES DAMAGED OR ALTERED BY THIS WORK. NO "TELEGRAPHING" OF LINES, RIDGES, FLAKES, ETC., THROUGH NEW SURFACING IS PERMITTED. WHERE THIS OCCURS, SAND SMOOTH AND RE-FINISH UNTIL SURFACE MEETS COR'S APPROVAL. IN EXISTING ROOM OR AREAS WHERE ALTERATIONS BETWEEN NEW AND EXISTING FINISH WILL NOT SHOW IN FINISHED WORK, APPLY ONE (1) PRIME AND TWO (2) FINISH COATS OF PAINT TO MATCH ADJACENT SURFACES AND FINISHES.

REFERENCE DIVISION 7 FOR FIRESTOPPING REQUIREMENTS.



BUILDING 08 - PAGING SPEAKER DEMOLITION FLOOR PLAN - SECOND FLOOR

CONSULTANT
DUNHAM ASSOCIATES (0419950-001-0
DUNHAM 🕋
DUNHAM
50 South Sixth Street / Suite 1100 Minneapolis, Minnesota 55402-1540
PHONE 612.465.7550 FAX 612.465.7551

Revisions:

VA FORM 08 - 6231

WEB dunhameng.com

mechanical + electrical consulting engineering

ARCHITECT/ENGINEER OF RECORD ANDERSON Anderson Engineering of Minnesota, LLC 13605 1st Avenue North ENVIRONMENTAL SERVICES • LANDSCAPE ARCHITECTURE | www.ae-mn.com

AE PROJECT NUMBER: Project Number

Plymouth, MN 55441 763-412-4000 (o) 763-412-4090 (f)

APPROVED: SERVICE LINE DIRECTOR STAMP I hereby certify that this plan, specification, or report was prepared by me or under my direct supervision and that I am a duly Licensed Professional Engineer under the Laws of the state of Minnesota.

Signature

Minnesota

Signature Name Chris M. Pilliod, P.E. Date 1/24/19 Registration Number 50826


				DEMOL
APPROVED: GEMS COORDINATOR	DATE:	APPROVED: PATIENT SAFETY	DATE:	APPROVED: A
APPROVED: PROJECTS SECTION MANAGER	DATE:	APPROVED: CHIEF OF POLICE	DATE:	APPROVED: (
APPROVED: DIRECTOR FMS	DATE:	APPROVED: SAFETY MANAGER	DATE:	APPROVED: I

DATE: APPROVED: INFECTION CONTROL NURSE

	PROJECT TITLE UPGRADE PU	JBLIC		
ND	ADDRESS SY	STEM		PLOT SCALE
				PROJECT NO.
DATE:	BUILDING No.	CHECKED BY	DRAWN	ISSUE DATE
		СР	CG	1/24/19
DATE:			DATE:	ED08-02
	DATE:	DATE: LOCATION VA MEDICAL CEN	DATE: BUILDING No. CHECKED BY CP	DATE: LOCATION VA MEDICAL CENTER UPGRADE PUBLIC ADDRESS SYSTEM CHECKED BY CP DATE: DATE







- A. REFER TO SHEET ET.101 FOR LOCATION OF BUILDING ON CAMPUS. B. A FIELD SURVEY WAS CONDUCTED TO VERIFY THE GENERAL ACCURACY OF EXISTING PLANS, NO ATTEMPT HAS BEEN MADE TO FIND CHANGES WHICH OCCUR IN CONCEALED AREAS SUCH AS ABOVE INACCESSIBLE CEILINGS AND IN WALLS. PERFORM MINOR MODIFICATIONS AND ADDITIONS TO CORRECT FOR THESE HIDDEN CONDITIONS TO ALLOW FOR COMPLETION OF WORK WITH NO ADDITIONAL COST TO THE OWNER. PROJECT INTENT INCLUDES A COMPLETE REMOVAL OF EVERY DEVICE ASSOCIATED WITH THE EXISTING DUKANE PUBLIC ADDRESS SYSTEM. CONTRACTOR RESPONIBLE FOR REMOVAL OF DEVICES ASSOCATED WITH THE
 - . DE-ENERGIZE ELECTRICAL EQUIPMENT PRIOR TO DEMOLITION.

EXISTING DUKANE PUBLIC ADDRESS SYSTEM REGARDLESS IF THEY ARE

- . MAINTAIN OPERATION OF ELECTRICAL SYSTEMS IN AREAS ADJACENT TO THE DEMOLITION AND INSTALL TEMPORARY CONNECTIONS TO CONTINUE OPERATION OF SYSTEMS. PERMANENTLY FEED EXISTING BRANCH CIRCUITS AND SYSTEMS REMAINING IN OPERATION AND REMOVE TEMPORARY PROVISIONS.
- CONTRACTOR RESPONSIBLE FOR CUTTING AND PATCHING.

SHOWN ON THE DEMOLITION DRAWINGS.

- CONTRACTOR RESPONSIBLE FOR PROVIDING REPLACEMENT CEILING TILES AFTER REMOVAL OF SPEAKERS. REPLACE CEILING TILE TO MATCH EXISTING ADJACENT CEILING TILE.
- G. COORDINATE THE DISCONNECTION OF LOW VOLTAGE SYSTEMS CABLES WITH THE OWNER AND REMOVE FROM UTILIZATION POINT TO
- . REMOVE CONDUIT AND CONDUCTORS FOR EXISTING DUKANE PUBLIC ADDRESS SYSTEM BEING DEMOLISHED.
- REPARE OF EXISTING PAINTED AND FINISHED SURFACES: CLEAN, PATCH AND REPAIR EXISTING SURFACES DAMAGED OR ALTERED BY THIS WORK. NO "TELEGRAPHING" OF LINES, RIDGES, FLAKES, ETC., THROUGH NEW SURFACING IS PERMITTED. WHERE THIS OCCURS, SAND SMOOTH AND RE-FINISH UNTIL SURFACE MEETS COR'S APPROVAL. IN EXISTING ROOM OR AREAS WHERE ALTERATIONS BETWEEN NEW AND EXISTING FINISH WILL NOT SHOW IN FINISHED WORK, APPLY ONE (1) PRIME AND TWO (2) FINISH COATS OF PAINT TO MATCH ADJACENT SURFACES AND FINISHES.
- REFERENCE DIVISION 7 FOR FIRESTOPPING REQUIREMENTS.

3 BUILDING 09 - PAGING SPEAKER DEMOLITION FLOOR PLAN - SECOND FLOOR 1/8" = 1'-0"

Revisions:

VA FORM 08 - 6231

DUNHAM DUNHAM 50 South Sixth Street / Suite 1100

Minneapolis, Minnesota 55402-1540

WEB dunhameng.com

PHONE 612.465.7550 FAX 612.465.7551

mechanical + electrical consulting engineering

ENVIRONMENTAL SERVICES • LANDSCAPE ARCHITECTURE | www.ae-mn.com

AE PROJECT NUMBER: Project Number

Plymouth, MN 55441 763-412-4000 (o) 763-412-4090 (f)

I hereby certify that this plan, specification, or report was prepared by me or under my direct supervision and that I am a duly Licensed Professional Engineer under the Laws of the state of Minnesota.

Signature

Minnesota

Signature Name Chris M. Pilliod, P.E. Registration Number 50826

DATE: APPROVED: PATIENT SAFETY APPROVED: PROJECTS SECTION MANAGER DATE: APPROVED: CHIEF OF POLICE APPROVED: DIRECTOR FMS DATE: APPROVED: SAFETY MANAGER

UPGRADE PUBLIC **BUILDING 09 - PAGING SPEAKER DEMOLITION FLOOR PLAN -ADDRESS SYSTEM** PLOT SCALE BASEMENT, FIRST AND SECOND APPROPRISSOCIATE HEALTH CARE SYSTEM DIRECTOR DATE: BUILDING No. CHECKED BY DRAWN APPROVED: CHIEF OF STAFF СР CG 1/24/19 ED09-00 APPROVED: HEALTH CARE SYSTEM DIRECTOR DATE: LOCATION VA MEDICAL CENTER ST. CLOUD, MN 56303







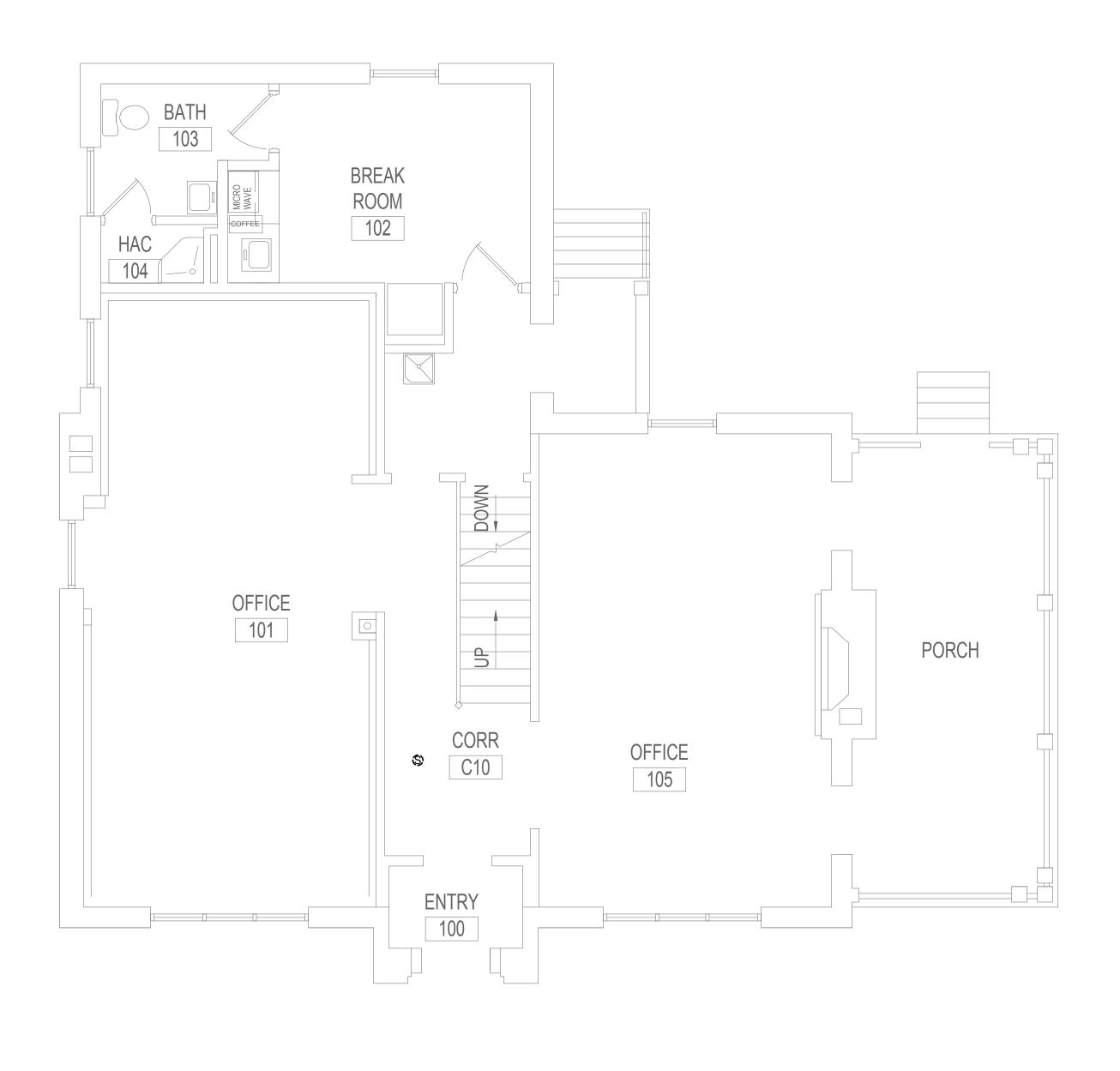


- A. REFER TO SHEET ET.101 FOR LOCATION OF BUILDING ON CAMPUS. B. A FIELD SURVEY WAS CONDUCTED TO VERIFY THE GENERAL ACCURACY OF EXISTING PLANS, NO ATTEMPT HAS BEEN MADE TO FIND CHANGES WHICH OCCUR IN CONCEALED AREAS SUCH AS ABOVE INACCESSIBLE CEILINGS AND IN WALLS. PERFORM MINOR MODIFICATIONS AND ADDITIONS TO CORRECT FOR THESE HIDDEN CONDITIONS TO ALLOW FOR COMPLETION OF WORK WITH NO ADDITIONAL COST TO THE OWNER. PROJECT INTENT INCLUDES A COMPLETE REMOVAL OF EVERY DEVICE ASSOCIATED WITH THE EXISTING DUKANE PUBLIC ADDRESS SYSTEM. CONTRACTOR RESPONIBLE FOR REMOVAL OF DEVICES ASSOCATED WITH THE EXISTING DUKANE PUBLIC ADDRESS SYSTEM REGARDLESS IF THEY ARE SHOWN ON THE DEMOLITION DRAWINGS.
 - . DE-ENERGIZE ELECTRICAL EQUIPMENT PRIOR TO DEMOLITION.
 - . MAINTAIN OPERATION OF ELECTRICAL SYSTEMS IN AREAS ADJACENT TO THE DEMOLITION AND INSTALL TEMPORARY CONNECTIONS TO CONTINUE OPERATION OF SYSTEMS. PERMANENTLY FEED EXISTING BRANCH CIRCUITS AND SYSTEMS REMAINING IN OPERATION AND REMOVE TEMPORARY PROVISIONS.
 - E. CONTRACTOR RESPONSIBLE FOR CUTTING AND PATCHING. CONTRACTOR RESPONSIBLE FOR PROVIDING REPLACEMENT CEILING TILES AFTER REMOVAL OF SPEAKERS. REPLACE CEILING TILE TO MATCH EXISTING ADJACENT CEILING TILE.
- G. COORDINATE THE DISCONNECTION OF LOW VOLTAGE SYSTEMS CABLES WITH THE OWNER AND REMOVE FROM UTILIZATION POINT TO
- . REMOVE CONDUIT AND CONDUCTORS FOR EXISTING DUKANE PUBLIC ADDRESS SYSTEM BEING DEMOLISHED.

REPARE OF EXISTING PAINTED AND FINISHED SURFACES: CLEAN, PATCH AND REPAIR EXISTING SURFACES DAMAGED OR ALTERED BY THIS WORK. NO "TELEGRAPHING" OF LINES, RIDGES, FLAKES, ETC., THROUGH NEW SURFACING IS PERMITTED. WHERE THIS OCCURS, SAND SMOOTH AND RE-FINISH UNTIL SURFACE MEETS COR'S APPROVAL. IN EXISTING ROOM OR AREAS WHERE ALTERATIONS BETWEEN NEW AND EXISTING FINISH WILL NOT SHOW IN FINISHED WORK, APPLY ONE (1) PRIME AND TWO (2) FINISH COATS OF PAINT TO MATCH ADJACENT SURFACES AND FINISHES.

REFERENCE DIVISION 7 FOR FIRESTOPPING REQUIREMENTS.





2 BUILDING 11 - PAGING SPEAKER DEMOLITION FLOOR PLAN - FIRST FLOOR 1/4" = 1'-0"

Revisions:

VA FORM 08 - 6231

CONSULTANT

DUNHAM

50 South Sixth Street / Suite 1100

WEB dunhameng.com

Minneapolis, Minnesota 55402-1540

PHONE 612.465.7550 FAX 612.465.7551

mechanical + electrical consulting engineering

DUNHAM

DUNHAM ASSOCIATES (0419950-001-00)

ARCHITECT/ENGINEER OF RECORD ANDERSON Anderson Engineering of Minnesota, LLC 13605 1st Avenue North ENVIRONMENTAL SERVICES • LANDSCAPE ARCHITECTURE | www.ae-mn.com

AE PROJECT NUMBER: Project Number

Plymouth, MN 55441 763-412-4000 (o) 763-412-4090 (f)

APPROVED: SERVICE LINE DIRECTOR STAMP I hereby certify that this plan, specification, or report was prepared by me or under my direct supervision and that I am a duly Licensed Professional Engineer under the Laws of the state of Minnesota.

Signature

Minnesota

Signature Name Chris M. Pilliod, P.E. Date 1/24/19 Registration Number 50826

				DEMOL
APPROVED: GEMS COORDINATOR	DATE:	APPROVED: PATIENT SAFETY	DATE:	BASEM
				APPROVED: A
				DATE:
APPROVED: PROJECTS SECTION MANAGER	DATE:	APPROVED: CHIEF OF POLICE	DATE:	
				APPROVED: C
APPROVED: DIRECTOR FMS	DATE:	APPROVED: SAFETY MANAGER	DATE:	
				APPROVED: H

DATE: APPROVED: INFECTION CONTROL NURSE

PROJECT TITLE UPGRADE PU	JBLIC		
ADDRESS SY	STEM		PLOT SCALE
1			PROJECT NO.
BUILDING No.	CHECKED BY	DRAWN	ISSUE DATE
	СР	CG	1/24/19
11		DATE:	ED11-00
	BUILDING No. LOCATION VA MEDICAL CEN	UPGRADE PUBLIC ADDRESS SYSTEM BUILDING No. CHECKED BY CP	UPGRADE PUBLIC ADDRESS SYSTEM BUILDING No. CHECKED BY CP CP CO LOCATION DATE: VA MEDICAL CENTER





A. REFER TO SHEET ET.101 FOR LOCATION OF BUILDING ON CAMPUS.

B. A FIELD SURVEY WAS CONDUCTED TO VERIFY THE GENERAL ACCURACY OF EXISTING PLANS, NO ATTEMPT HAS BEEN MADE TO FIND CHANGES WHICH OCCUR IN CONCEALED AREAS SUCH AS ABOVE INACCESSIBLE CEILINGS AND IN WALLS. PERFORM MINOR MODIFICATIONS AND ADDITIONS TO CORRECT FOR THESE HIDDEN CONDITIONS TO ALLOW FOR COMPLETION OF WORK WITH NO ADDITIONAL COST TO THE OWNER. PROJECT INTENT INCLUDES A COMPLETE REMOVAL OF EVERY DEVICE ASSOCIATED WITH THE EXISTING DUKANE PUBLIC ADDRESS SYSTEM. CONTRACTOR RESPONIBLE FOR REMOVAL OF DEVICES ASSOCATED WITH THE EXISTING DUKANE PUBLIC ADDRESS SYSTEM REGARDLESS IF THEY ARE SHOWN ON THE DEMOLITION DRAWINGS.

C. DE-ENERGIZE ELECTRICAL EQUIPMENT PRIOR TO DEMOLITION.

. MAINTAIN OPERATION OF ELECTRICAL SYSTEMS IN AREAS ADJACENT TO THE DEMOLITION AND INSTALL TEMPORARY CONNECTIONS TO CONTINUE OPERATION OF SYSTEMS. PERMANENTLY FEED EXISTING BRANCH CIRCUITS AND SYSTEMS REMAINING IN OPERATION AND REMOVE TEMPORARY PROVISIONS.

E. CONTRACTOR RESPONSIBLE FOR CUTTING AND PATCHING. CONTRACTOR RESPONSIBLE FOR PROVIDING REPLACEMENT CEILING TILES AFTER REMOVAL OF SPEAKERS. REPLACE CEILING TILE TO MATCH EXISTING ADJACENT CEILING TILE.

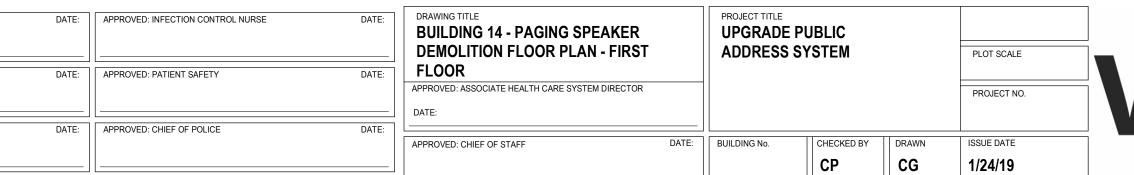
CABLES WITH THE OWNER AND REMOVE FROM UTILIZATION POINT TO

G. COORDINATE THE DISCONNECTION OF LOW VOLTAGE SYSTEMS

. REMOVE CONDUIT AND CONDUCTORS FOR EXISTING DUKANE PUBLIC ADDRESS SYSTEM BEING DEMOLISHED.

REPARE OF EXISTING PAINTED AND FINISHED SURFACES: CLEAN, PATCH AND REPAIR EXISTING SURFACES DAMAGED OR ALTERED BY THIS WORK. NO "TELEGRAPHING" OF LINES, RIDGES, FLAKES, ETC., THROUGH NEW SURFACING IS PERMITTED. WHERE THIS OCCURS, SAND SMOOTH AND RE-FINISH UNTIL SURFACE MEETS COR'S APPROVAL. IN EXISTING ROOM OR AREAS WHERE ALTERATIONS BETWEEN NEW AND EXISTING FINISH WILL NOT SHOW IN FINISHED WORK, APPLY ONE (1) PRIME AND TWO (2) FINISH COATS OF PAINT TO MATCH ADJACENT SURFACES AND FINISHES.

REFERENCE DIVISION 7 FOR FIRESTOPPING REQUIREMENTS.







U.S. Department of Veterans Affairs Veterans Health Administration St. Cloud VA

Revisions:

VA FORM 08 - 6231

AE PROJECT NUMBER: Project Number

ARCHITECT/ENGINEER OF RECORD

CONSULTANT

DUNHAM

50 South Sixth Street / Suite 1100

WEB dunhameng.com

Minneapolis, Minnesota 55402-1540

PHONE 612.465.7550 FAX 612.465.7551

mechanical + electrical consulting engineering

DUNHAM

DUNHAM ASSOCIATES (0419950-001-00)

ANDERSON | Anderson Engineering of Minnesota, LLC 13605 1st Avenue North Plymouth, MN 55441 763-412-4000 (o) 763-412-4090 (f) ENVIRONMENTAL SERVICES • LANDSCAPE ARCHITECTURE | www.ae-mn.com

I hereby certify that this plan, specification, or report was prepared by me or under my direct supervision and that I am a duly Licensed Professional Engineer under the Laws of the state of Minnesota.

Signature

Signature

Signature

Signature Name Chris M. Pilliod, P.E. Date __1/24/19 Registration Number 50826

STAMP

APPROVED: PROJECTS SECTION MANAGER APPROVED: DIRECTOR FMS DATE: APPROVED: SAFETY MANAGER

APPROVED: SERVICE LINE DIRECTOR

APPROVED: GEMS COORDINATOR

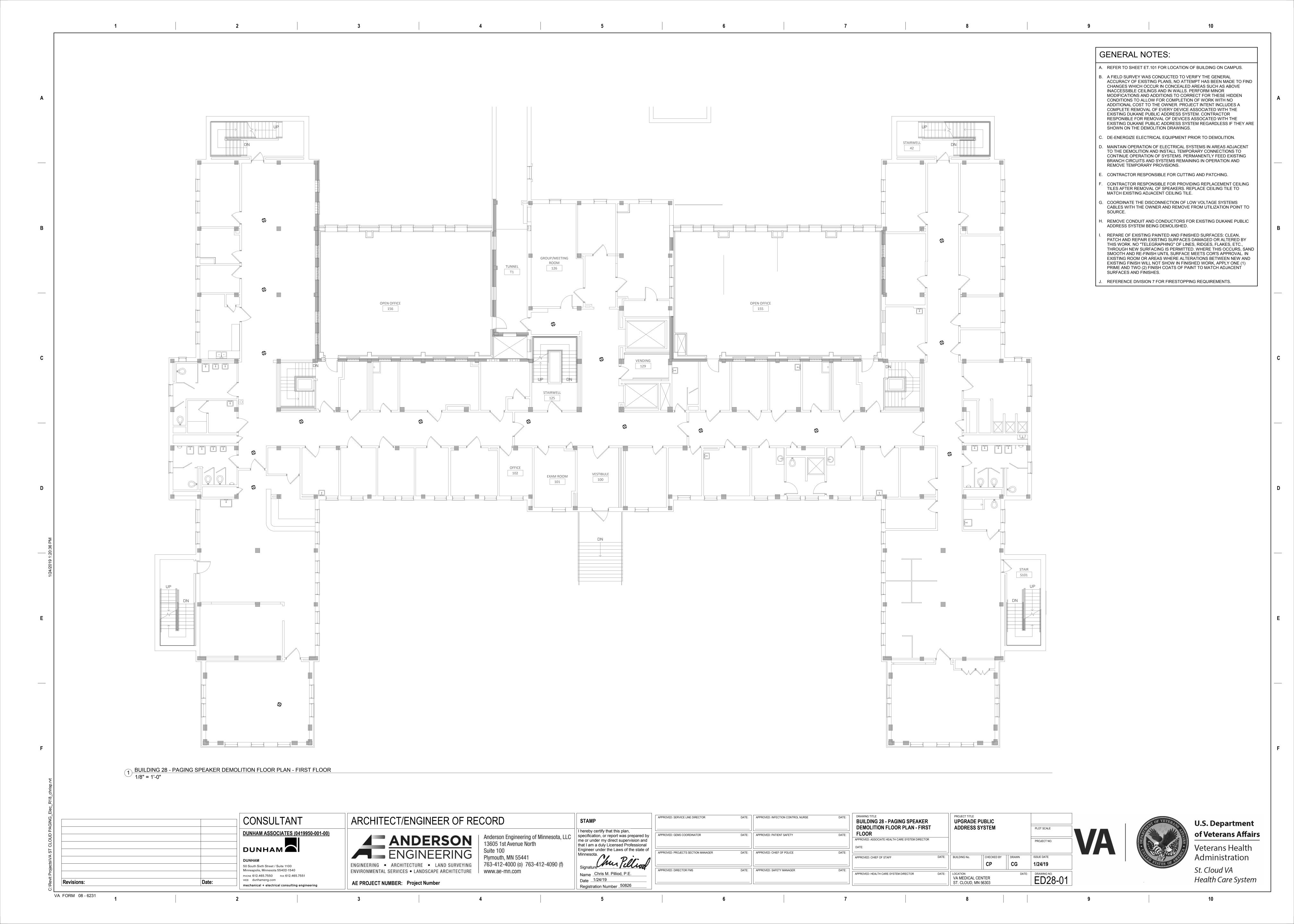
APPROVED: HEALTH CARE SYSTEM DIRECTOR


DATE: LOCATION VA MEDICAL CENTER ST. CLOUD, MN 56303

ED14-01

Health Care System







APPROVED: DIRECTOR FMS

Name Chris M. Pilliod, P.E

Registration Number 50826

DATE: APPROVED: SAFETY MANAGER

763-412-4000 (o) 763-412-4090 (f)

ENVIRONMENTAL SERVICES • LANDSCAPE ARCHITECTURE

AE PROJECT NUMBER: Project Number

DUNHAM

Revisions:

VA FORM 08 - 6231

50 South Sixth Street / Suite 1100

WEB dunhameng.com

Minneapolis, Minnesota 55402-1540

PHONE 612.465.7550 FAX 612.465.7551

mechanical + electrical consulting engineering

GENERAL NOTES:

A. REFER TO SHEET ET.101 FOR LOCATION OF BUILDING ON CAMPUS. B. A FIELD SURVEY WAS CONDUCTED TO VERIFY THE GENERAL ACCURACY OF EXISTING PLANS, NO ATTEMPT HAS BEEN MADE TO FIND CHANGES WHICH OCCUR IN CONCEALED AREAS SUCH AS ABOVE INACCESSIBLE CEILINGS AND IN WALLS. PERFORM MINOR MODIFICATIONS AND ADDITIONS TO CORRECT FOR THESE HIDDEN CONDITIONS TO ALLOW FOR COMPLETION OF WORK WITH NO ADDITIONAL COST TO THE OWNER. PROJECT INTENT INCLUDES A COMPLETE REMOVAL OF EVERY DEVICE ASSOCIATED WITH THE EXISTING DUKANE PUBLIC ADDRESS SYSTEM. CONTRACTOR

. DE-ENERGIZE ELECTRICAL EQUIPMENT PRIOR TO DEMOLITION.

SHOWN ON THE DEMOLITION DRAWINGS.

MATCH EXISTING ADJACENT CEILING TILE.

RESPONIBLE FOR REMOVAL OF DEVICES ASSOCATED WITH THE

EXISTING DUKANE PUBLIC ADDRESS SYSTEM REGARDLESS IF THEY ARE

MAINTAIN OPERATION OF ELECTRICAL SYSTEMS IN AREAS ADJACENT TO THE DEMOLITION AND INSTALL TEMPORARY CONNECTIONS TO CONTINUE OPERATION OF SYSTEMS. PERMANENTLY FEED EXISTING BRANCH CIRCUITS AND SYSTEMS REMAINING IN OPERATION AND REMOVE TEMPORARY PROVISIONS.

CONTRACTOR RESPONSIBLE FOR CUTTING AND PATCHING. CONTRACTOR RESPONSIBLE FOR PROVIDING REPLACEMENT CEILING TILES AFTER REMOVAL OF SPEAKERS. REPLACE CEILING TILE TO

6. COORDINATE THE DISCONNECTION OF LOW VOLTAGE SYSTEMS CABLES WITH THE OWNER AND REMOVE FROM UTILIZATION POINT TO

. REMOVE CONDUIT AND CONDUCTORS FOR EXISTING DUKANE PUBLIC ADDRESS SYSTEM BEING DEMOLISHED.

REPARE OF EXISTING PAINTED AND FINISHED SURFACES: CLEAN, PATCH AND REPAIR EXISTING SURFACES DAMAGED OR ALTERED BY THIS WORK. NO "TELEGRAPHING" OF LINES, RIDGES, FLAKES, ETC., THROUGH NEW SURFACING IS PERMITTED. WHERE THIS OCCURS, SAND SMOOTH AND RE-FINISH UNTIL SURFACE MEETS COR'S APPROVAL. IN EXISTING ROOM OR AREAS WHERE ALTERATIONS BETWEEN NEW AND EXISTING FINISH WILL NOT SHOW IN FINISHED WORK, APPLY ONE (1) PRIME AND TWO (2) FINISH COATS OF PAINT TO MATCH ADJACENT SURFACES AND FINISHES.

REFERENCE DIVISION 7 FOR FIRESTOPPING REQUIREMENTS.

KEY NOTES:

DEMOLISH EXISTING PUBLIC ADDRESS SYSTEM CABLING, CONNECTIVITY AND ENCLOSURE. REMOVE 120VAC BACK TO SOURCE. SALVAGE AND REINSTALL REMOVE AND RETURN PUBLIC ADDRESS SYSTEM AMPLIFIER(S) TO OWNER. REMOVAL OF EXISTING SYSTEM SHALL OCCUR AFTER THE NEW PUBLIC ADDRESS SYSTEM IS INTALLED AND TESTED PER PROJECT REQUIREMENTS. SALVAGE AND REINSTALL

REMOVE PUBLIC ADDRESS SYSTEM NETWORK SWITCH AND ASSOCIATED COMPONENTS. RETURN TO OWNER: REMOVAL OF EQUIPMENT SHALL OCCUR AFTER THE NEW PUBLIC ADDRESS SYSTEM IS INTALLED AND TESTED PER PROJECT REQUIREMENTS.

CG

CP

DATE: LOCATION

VA MEDICAL CENTER

ST. CLOUD, MN 56303

APPROVED: HEALTH CARE SYSTEM DIRECTOR


1/24/19

DRAWING NO.



U.S. Department of Veterans Affairs Veterans Health Administration St. Cloud VA

Health Care System



A. REFER TO SHEET ET.101 FOR LOCATION OF BUILDING ON CAMPUS. 3. A FIELD SURVEY WAS CONDUCTED TO VERIFY THE GENERAL ACCURACY OF EXISTING PLANS, NO ATTEMPT HAS BEEN MADE TO FIND CHANGES WHICH OCCUR IN CONCEALED AREAS SUCH AS ABOVE INACCESSIBLE CEILINGS AND IN WALLS. PERFORM MINOR MODIFICATIONS AND ADDITIONS TO CORRECT FOR THESE HIDDEN CONDITIONS TO ALLOW FOR COMPLETION OF WORK WITH NO ADDITIONAL COST TO THE OWNER. PROJECT INTENT INCLUDES A COMPLETE REMOVAL OF EVERY DEVICE ASSOCIATED WITH THE EXISTING DUKANE PUBLIC ADDRESS SYSTEM. CONTRACTOR

. DE-ENERGIZE ELECTRICAL EQUIPMENT PRIOR TO DEMOLITION.

SHOWN ON THE DEMOLITION DRAWINGS.

MATCH EXISTING ADJACENT CEILING TILE.

RESPONIBLE FOR REMOVAL OF DEVICES ASSOCATED WITH THE

EXISTING DUKANE PUBLIC ADDRESS SYSTEM REGARDLESS IF THEY ARE

MAINTAIN OPERATION OF ELECTRICAL SYSTEMS IN AREAS ADJACENT TO THE DEMOLITION AND INSTALL TEMPORARY CONNECTIONS TO CONTINUE OPERATION OF SYSTEMS. PERMANENTLY FEED EXISTING BRANCH CIRCUITS AND SYSTEMS REMAINING IN OPERATION AND REMOVE TEMPORARY PROVISIONS.

. CONTRACTOR RESPONSIBLE FOR CUTTING AND PATCHING. CONTRACTOR RESPONSIBLE FOR PROVIDING REPLACEMENT CEILING TILES AFTER REMOVAL OF SPEAKERS. REPLACE CEILING TILE TO

6. COORDINATE THE DISCONNECTION OF LOW VOLTAGE SYSTEMS CABLES WITH THE OWNER AND REMOVE FROM UTILIZATION POINT TO

. REMOVE CONDUIT AND CONDUCTORS FOR EXISTING DUKANE PUBLIC ADDRESS SYSTEM BEING DEMOLISHED.

REPARE OF EXISTING PAINTED AND FINISHED SURFACES: CLEAN, PATCH AND REPAIR EXISTING SURFACES DAMAGED OR ALTERED BY THIS WORK. NO "TELEGRAPHING" OF LINES, RIDGES, FLAKES, ETC., THROUGH NEW SURFACING IS PERMITTED. WHERE THIS OCCURS, SAND SMOOTH AND RE-FINISH UNTIL SURFACE MEETS COR'S APPROVAL. IN EXISTING ROOM OR AREAS WHERE ALTERATIONS BETWEEN NEW AND EXISTING FINISH WILL NOT SHOW IN FINISHED WORK, APPLY ONE (1) PRIME AND TWO (2) FINISH COATS OF PAINT TO MATCH ADJACENT SURFACES AND FINISHES.

REFERENCE DIVISION 7 FOR FIRESTOPPING REQUIREMENTS.





U.S. Department of Veterans Affairs Veterans Health Administration St. Cloud VA Health Care System

PHONE 612.465.7550 FAX 612.465.7551 WEB dunhameng.com AE PROJECT NUMBER: Project Number mechanical + electrical consulting engineering

ENVIRONMENTAL SERVICES • LANDSCAPE ARCHITECTURE

DUNHAM

50 South Sixth Street / Suite 1100

Minneapolis, Minnesota 55402-1540

DUNHAM

Revisions:

VA FORM 08 - 6231

I hereby certify that this plan, Anderson Engineering of Minnesota, LLC specification, or report was prepared by me or under my direct supervision and that I am a duly Licensed Professional Engineer under the Laws of the state of Minnesota.

Signature

Minnesota

Signature 763-412-4000 (o) 763-412-4090 (f) Name Chris M. Pilliod, P.E Date __1/24/19

13605 1st Avenue North

Plymouth, MN 55441

www.ae-mn.com

APPROVED: ASSOCIATE HEALTH CARE SYSTEM DIRECTOR APPROVED: PROJECTS SECTION MANAGER DATE: APPROVED: CHIEF OF POLICE APPROVED: CHIEF OF STAFF APPROVED: DIRECTOR FMS DATE: APPROVED: SAFETY MANAGER

DATE: APPROVED: PATIENT SAFETY

APPROVED: GEMS COORDINATOR

Registration Number 50826

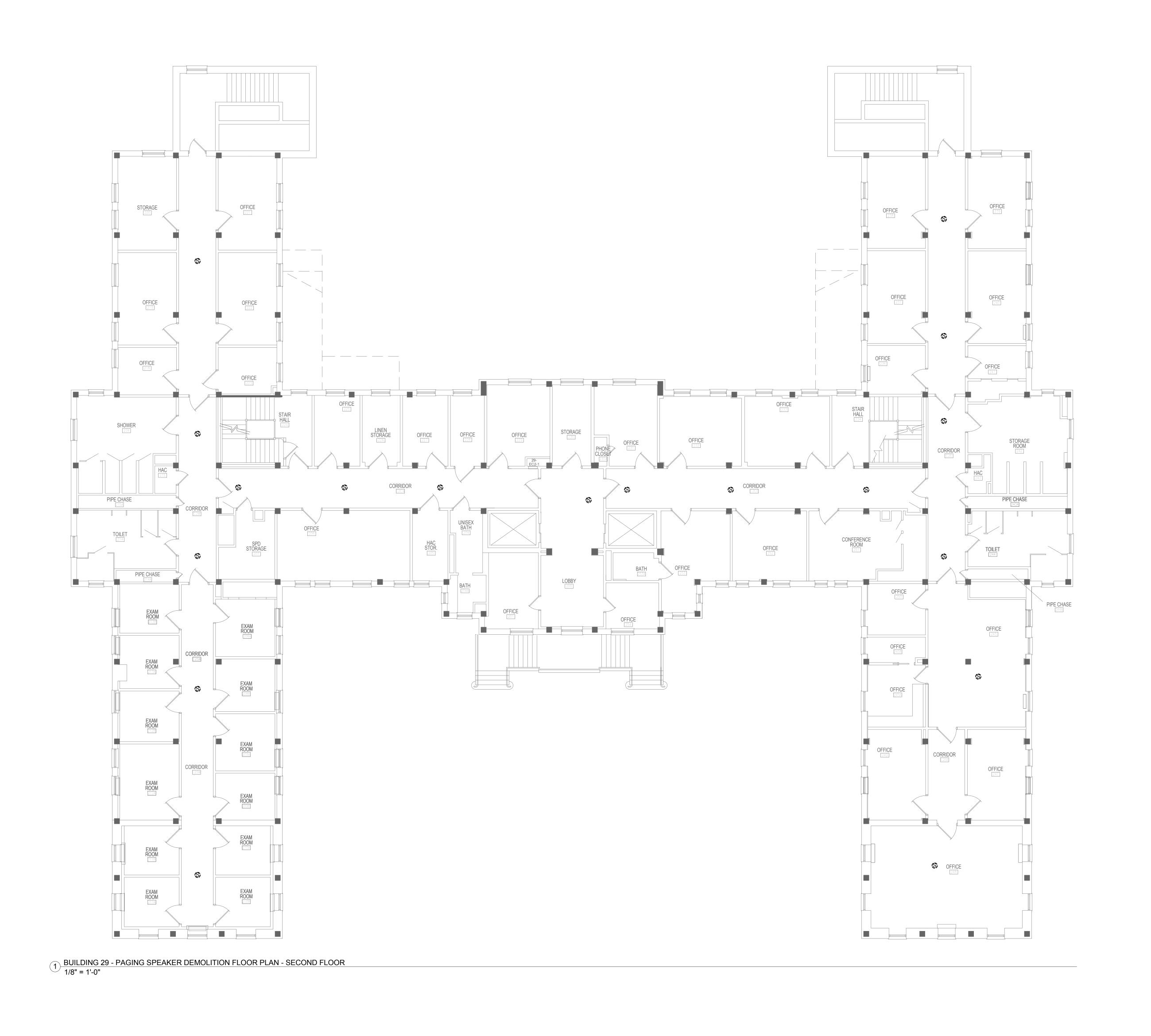
APPROVED: HEALTH CARE SYSTEM DIRECTOR DATE: LOCATION

FLOOR

СР VA MEDICAL CENTER ST. CLOUD, MN 56303

DATE: BUILDING No.

CHECKED BY DRAWN CG 1/24/19 DRAWING NO.



A. REFER TO SHEET ET.101 FOR LOCATION OF BUILDING ON CAMPUS. B. A FIELD SURVEY WAS CONDUCTED TO VERIFY THE GENERAL ACCURACY OF EXISTING PLANS, NO ATTEMPT HAS BEEN MADE TO FIND CHANGES WHICH OCCUR IN CONCEALED AREAS SUCH AS ABOVE INACCESSIBLE CEILINGS AND IN WALLS. PERFORM MINOR MODIFICATIONS AND ADDITIONS TO CORRECT FOR THESE HIDDEN CONDITIONS TO ALLOW FOR COMPLETION OF WORK WITH NO

ADDITIONAL COST TO THE OWNER. PROJECT INTENT INCLUDES A COMPLETE REMOVAL OF EVERY DEVICE ASSOCIATED WITH THE EXISTING DUKANE PUBLIC ADDRESS SYSTEM. CONTRACTOR RESPONIBLE FOR REMOVAL OF DEVICES ASSOCATED WITH THE EXISTING DUKANE PUBLIC ADDRESS SYSTEM REGARDLESS IF THEY ARE SHOWN ON THE DEMOLITION DRAWINGS.

- . DE-ENERGIZE ELECTRICAL EQUIPMENT PRIOR TO DEMOLITION.
- . MAINTAIN OPERATION OF ELECTRICAL SYSTEMS IN AREAS ADJACENT TO THE DEMOLITION AND INSTALL TEMPORARY CONNECTIONS TO CONTINUE OPERATION OF SYSTEMS. PERMANENTLY FEED EXISTING BRANCH CIRCUITS AND SYSTEMS REMAINING IN OPERATION AND REMOVE TEMPORARY PROVISIONS.
- E. CONTRACTOR RESPONSIBLE FOR CUTTING AND PATCHING. CONTRACTOR RESPONSIBLE FOR PROVIDING REPLACEMENT CEILING
- TILES AFTER REMOVAL OF SPEAKERS. REPLACE CEILING TILE TO MATCH EXISTING ADJACENT CEILING TILE.
- G. COORDINATE THE DISCONNECTION OF LOW VOLTAGE SYSTEMS CABLES WITH THE OWNER AND REMOVE FROM UTILIZATION POINT TO
- . REMOVE CONDUIT AND CONDUCTORS FOR EXISTING DUKANE PUBLIC ADDRESS SYSTEM BEING DEMOLISHED.

REPARE OF EXISTING PAINTED AND FINISHED SURFACES: CLEAN, PATCH AND REPAIR EXISTING SURFACES DAMAGED OR ALTERED BY THIS WORK. NO "TELEGRAPHING" OF LINES, RIDGES, FLAKES, ETC., THROUGH NEW SURFACING IS PERMITTED. WHERE THIS OCCURS, SAND SMOOTH AND RE-FINISH UNTIL SURFACE MEETS COR'S APPROVAL. IN EXISTING ROOM OR AREAS WHERE ALTERATIONS BETWEEN NEW AND EXISTING FINISH WILL NOT SHOW IN FINISHED WORK, APPLY ONE (1) PRIME AND TWO (2) FINISH COATS OF PAINT TO MATCH ADJACENT SURFACES AND FINISHES.

REFERENCE DIVISION 7 FOR FIRESTOPPING REQUIREMENTS.



PLOT SCALE



U.S. Department of Veterans Affairs Veterans Health Administration St. Cloud VA Health Care System

Revisions: VA FORM 08 - 6231

ARCHITECT/ENGINEER OF RECORD **DUNHAM ASSOCIATES (0419950-001-00)**

CONSULTANT

DUNHAM

50 South Sixth Street / Suite 1100

WEB dunhameng.com

Minneapolis, Minnesota 55402-1540

PHONE 612.465.7550 FAX 612.465.7551

mechanical + electrical consulting engineering

DUNHAM

ANDERSON Anderson Engineering of Minnesota, LLC 13605 1st Avenue North ENVIRONMENTAL SERVICES • LANDSCAPE ARCHITECTURE | www.ae-mn.com

AE PROJECT NUMBER: Project Number

Plymouth, MN 55441 763-412-4000 (o) 763-412-4090 (f) I hereby certify that this plan, specification, or report was prepared by me or under my direct supervision and that I am a duly Licensed Professional Engineer under the Laws of the state of Minnesota.

Signature

Minnesota

Signature Name Chris M. Pilliod, P.E. Registration Number 50826

STAMP

APPROVED: SERVICE LINE DIRECTOR

FLOOR APPROVED: GEMS COORDINATOR DATE: APPROVED: PATIENT SAFETY APPROVED: ASSOCIATE HEALTH CARE SYSTEM DIRECTOR APPROVED: PROJECTS SECTION MANAGER DATE: APPROVED: CHIEF OF POLICE APPROVED: DIRECTOR FMS DATE: APPROVED: SAFETY MANAGER

DATE: APPROVED: INFECTION CONTROL NURSE

DATE: BUILDING No. APPROVED: CHIEF OF STAFF APPROVED: HEALTH CARE SYSTEM DIRECTOR DATE: LOCATION

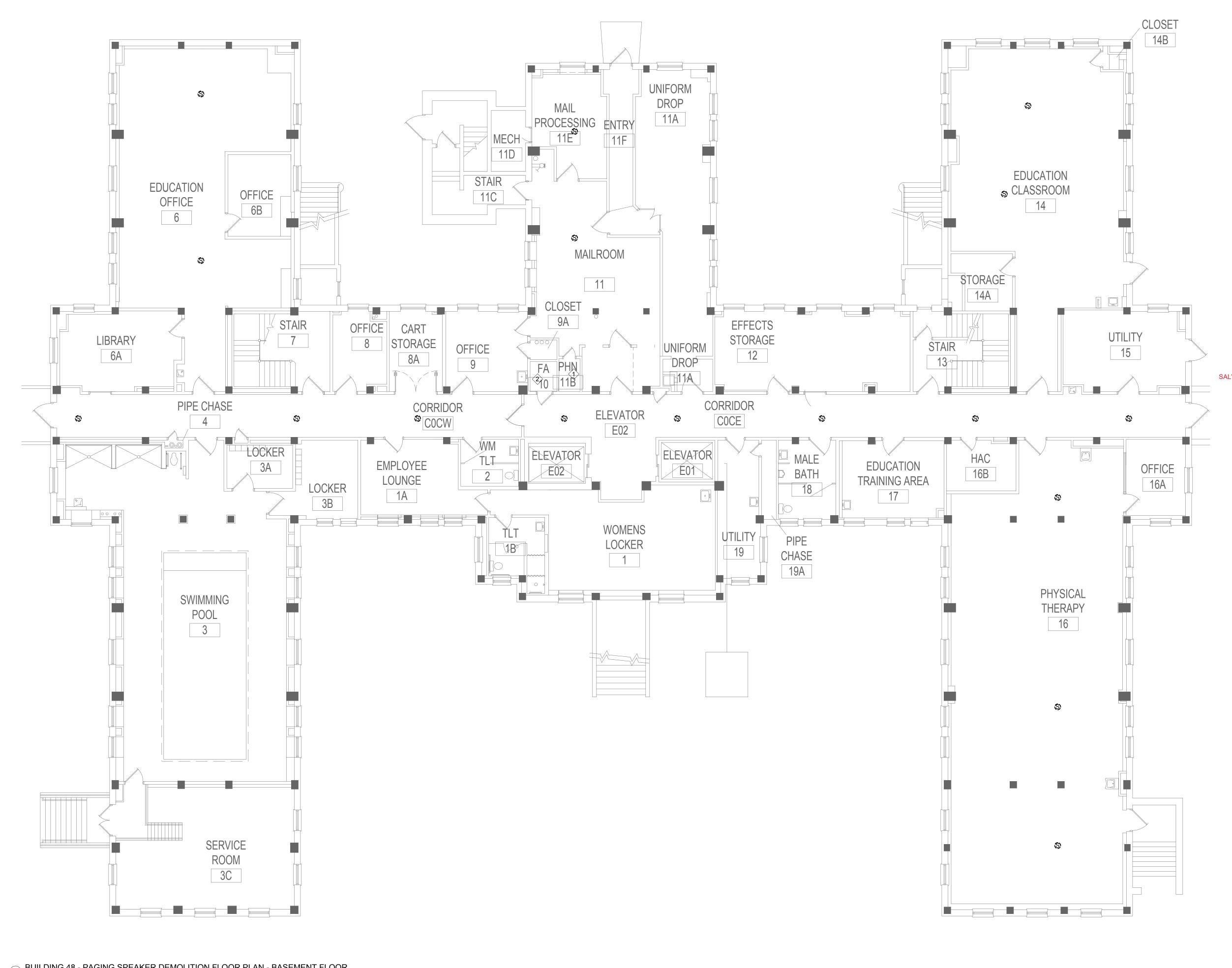
BUILDING 29 - PAGING SPEAKER

DEMOLITION FLOOR PLAN - SECOND

CHECKED BY DRAWN СР CG 1/24/19 ED29-02 VA MEDICAL CENTER ST. CLOUD, MN 56303

UPGRADE PUBLIC

ADDRESS SYSTEM



- A. REFER TO SHEET ET.101 FOR LOCATION OF BUILDING ON CAMPUS.
- B. A FIELD SURVEY WAS CONDUCTED TO VERIFY THE GENERAL ACCURACY OF EXISTING PLANS, NO ATTEMPT HAS BEEN MADE TO FIND CHANGES WHICH OCCUR IN CONCEALED AREAS SUCH AS ABOVE INACCESSIBLE CEILINGS AND IN WALLS. PERFORM MINOR MODIFICATIONS AND ADDITIONS TO CORRECT FOR THESE HIDDEN CONDITIONS TO ALLOW FOR COMPLETION OF WORK WITH NO ADDITIONAL COST TO THE OWNER. PROJECT INTENT INCLUDES A COMPLETE REMOVAL OF EVERY DEVICE ASSOCIATED WITH THE EXISTING DUKANE PUBLIC ADDRESS SYSTEM. CONTRACTOR RESPONIBLE FOR REMOVAL OF DEVICES ASSOCATED WITH THE EXISTING DUKANE PUBLIC ADDRESS SYSTEM REGARDLESS IF THEY ARE SHOWN ON THE DEMOLITION DRAWINGS.
- DE-ENERGIZE ELECTRICAL EQUIPMENT PRIOR TO DEMOLITION.
- MAINTAIN OPERATION OF ELECTRICAL SYSTEMS IN AREAS ADJACENT TO THE DEMOLITION AND INSTALL TEMPORARY CONNECTIONS TO CONTINUE OPERATION OF SYSTEMS. PERMANENTLY FEED EXISTING BRANCH CIRCUITS AND SYSTEMS REMAINING IN OPERATION AND REMOVE TEMPORARY PROVISIONS.
- CONTRACTOR RESPONSIBLE FOR CUTTING AND PATCHING.
- CONTRACTOR RESPONSIBLE FOR PROVIDING REPLACEMENT CEILING TILES AFTER REMOVAL OF SPEAKERS. REPLACE CEILING TILE TO
- MATCH EXISTING ADJACENT CEILING TILE. . COORDINATE THE DISCONNECTION OF LOW VOLTAGE SYSTEMS CABLES WITH THE OWNER AND REMOVE FROM UTILIZATION POINT TO
- REMOVE CONDUIT AND CONDUCTORS FOR EXISTING DUKANE PUBLIC ADDRESS SYSTEM BEING DEMOLISHED.
- REPARE OF EXISTING PAINTED AND FINISHED SURFACES: CLEAN, PATCH AND REPAIR EXISTING SURFACES DAMAGED OR ALTERED BY THIS WORK. NO "TELEGRAPHING" OF LINES, RIDGES, FLAKES, ETC., THROUGH NEW SURFACING IS PERMITTED. WHERE THIS OCCURS, SAND SMOOTH AND RE-FINISH UNTIL SURFACE MEETS COR'S APPROVAL. IN EXISTING ROOM OR AREAS WHERE ALTERATIONS BETWEEN NEW AND EXISTING FINISH WILL NOT SHOW IN FINISHED WORK, APPLY ONE (1) PRIME AND TWO (2) FINISH COATS OF PAINT TO MATCH ADJACENT SURFACES AND FINISHES.
- REFERENCE DIVISION 7 FOR FIRESTOPPING REQUIREMENTS.

KEY NOTES:

SOURCE.

- DEMOLISH EXISTING PUBLIC ADDRESS SYSTEM CABLING, CONNECTIVITY AND ENCLOSURE. REMOVE 120VAC BACK TO SOURCE. SALVAGE AND REINSTALL REMOVE AND RETURN PUBLIC ADDRESS SYSTEM AMPLIFIER(S) TO OWNER. REMOVAL OF EXISTING SYSTEM SHALL OCCUR AFTER THE NEW PUBLIC ADDRESS SYSTEM IS INTALLED AND TESTED PER PROJECT REQUIREMENTS.
 - SALVAGE AND REINSTALL

 REMOVE PUBLIC ADDRESS SYSTEM NETWORK SWITCH AND ASSOCIATED COMPONENTS. RETURN TO OWNER. REMOVAL OF EQUIPMENT SHALL OCCUR AFTER THE NEW PUBLIC ADDRESS SYSTEM IS INTALLED AND TESTED PER PROJECT REQUIREMENTS.

BUILDING 48 - PAGING SPEAKER DEMOLITION FLOOR PLAN - BASEMENT FLOOR 1/8" = 1'-0"

Revisions:

VA FORM 08 - 6231

CONSULTANT ARCHITECT/ENGINEER OF RECORD **DUNHAM ASSOCIATES (0419950-001-00)** DUNHAM 50 South Sixth Street / Suite 1100 Minneapolis, Minnesota 55402-1540

DUNHAM

WEB dunhameng.com

PHONE 612.465.7550 FAX 612.465.7551

mechanical + electrical consulting engineering

Anderson Engineering of Minnesota, LLC 13605 1st Avenue North Plymouth, MN 55441 763-412-4000 (o) 763-412-4090 (f) ENVIRONMENTAL SERVICES • LANDSCAPE ARCHITECTURE AE PROJECT NUMBER: Project Number

STAMP I hereby certify that this plan, specification, or report was prepared by me or under my direct supervision and that I am a duly Licensed Professional Engineer under the Laws of the state of Minnesota.

Signature

Minder the Laws of the state of th Name Chris M. Pilliod, P.E Date __1/24/19 Registration Number 50826

APPROVED: SERVICE LINE DIRECTOR DATE: APPROVED: INFECTION CONTROL NURSE APPROVED: GEMS COORDINATOR DATE: APPROVED: PATIENT SAFETY APPROVED: PROJECTS SECTION MANAGER DATE: APPROVED: CHIEF OF POLICE APPROVED: DIRECTOR FMS DATE: APPROVED: SAFETY MANAGER

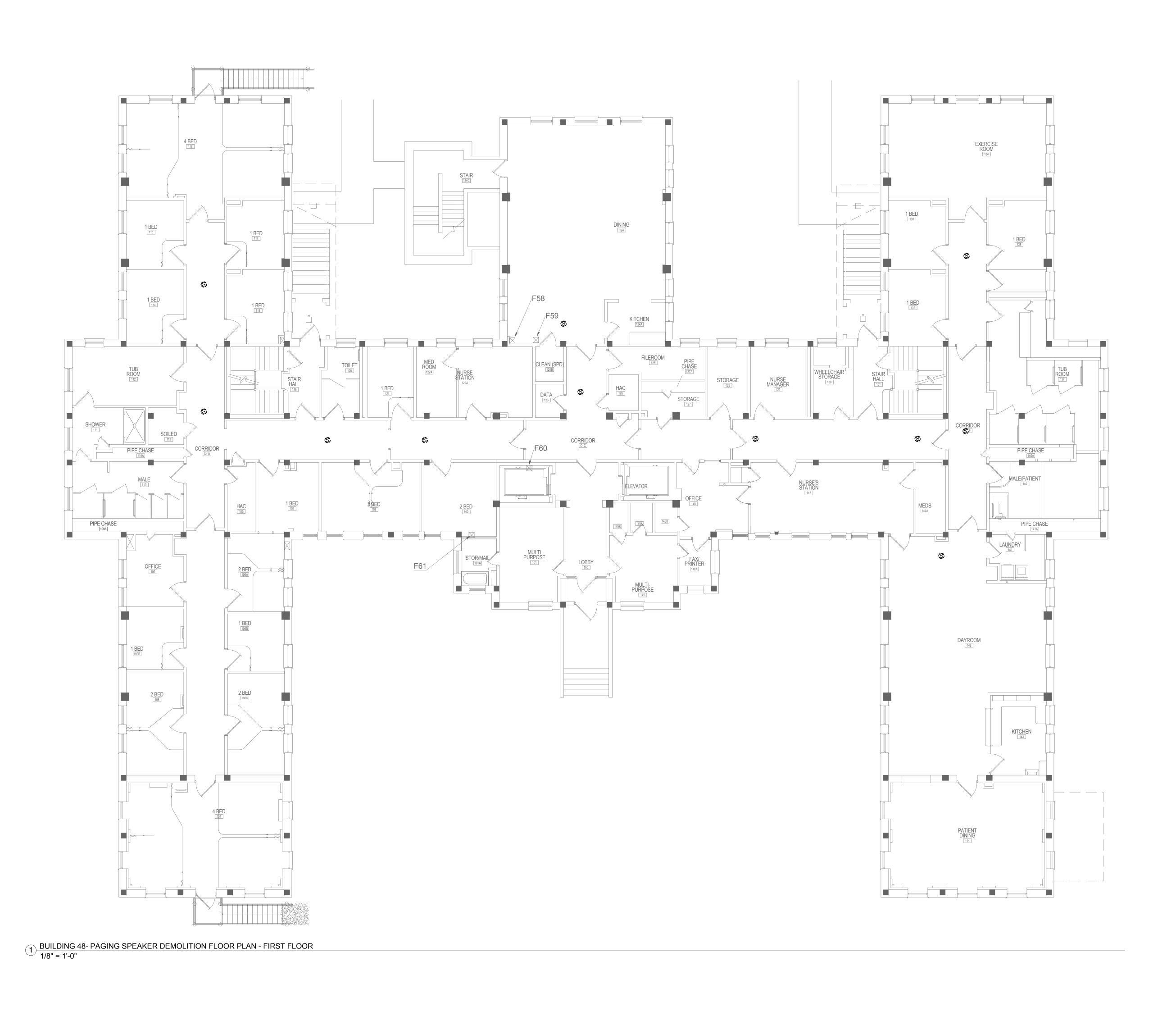
UPGRADE PUBLIC **BUILDING 48 - PAGING SPEAKER DEMOLITION FLOOR PLAN - BASEMENT** ADDRESS SYSTEM PLOT SCALE APPROVED: ASSOCIATE HEALTH CARE SYSTEM DIRECTOR DATE: BUILDING No. CHECKED BY DRAWN APPROVED: CHIEF OF STAFF CG 1/24/19 СР APPROVED: HEALTH CARE SYSTEM DIRECTOR DATE: LOCATION DRAWING NO. ED48-00 VA MEDICAL CENTER ST. CLOUD, MN 56303





U.S. Department of Veterans Affairs Veterans Health Administration St. Cloud VA

Health Care System



A. REFER TO SHEET ET.101 FOR LOCATION OF BUILDING ON CAMPUS. B. A FIELD SURVEY WAS CONDUCTED TO VERIFY THE GENERAL ACCURACY OF EXISTING PLANS, NO ATTEMPT HAS BEEN MADE TO FIND CHANGES WHICH OCCUR IN CONCEALED AREAS SUCH AS ABOVE INACCESSIBLE CEILINGS AND IN WALLS. PERFORM MINOR MODIFICATIONS AND ADDITIONS TO CORRECT FOR THESE HIDDEN CONDITIONS TO ALLOW FOR COMPLETION OF WORK WITH NO ADDITIONAL COST TO THE OWNER. PROJECT INTENT INCLUDES A COMPLETE REMOVAL OF EVERY DEVICE ASSOCIATED WITH THE EXISTING DUKANE PUBLIC ADDRESS SYSTEM. CONTRACTOR

. DE-ENERGIZE ELECTRICAL EQUIPMENT PRIOR TO DEMOLITION.

SHOWN ON THE DEMOLITION DRAWINGS.

RESPONIBLE FOR REMOVAL OF DEVICES ASSOCATED WITH THE

EXISTING DUKANE PUBLIC ADDRESS SYSTEM REGARDLESS IF THEY ARE

. MAINTAIN OPERATION OF ELECTRICAL SYSTEMS IN AREAS ADJACENT TO THE DEMOLITION AND INSTALL TEMPORARY CONNECTIONS TO CONTINUE OPERATION OF SYSTEMS. PERMANENTLY FEED EXISTING BRANCH CIRCUITS AND SYSTEMS REMAINING IN OPERATION AND REMOVE TEMPORARY PROVISIONS.

CONTRACTOR RESPONSIBLE FOR CUTTING AND PATCHING. CONTRACTOR RESPONSIBLE FOR PROVIDING REPLACEMENT CEILING TILES AFTER REMOVAL OF SPEAKERS. REPLACE CEILING TILE TO MATCH EXISTING ADJACENT CEILING TILE.

G. COORDINATE THE DISCONNECTION OF LOW VOLTAGE SYSTEMS CABLES WITH THE OWNER AND REMOVE FROM UTILIZATION POINT TO

. REMOVE CONDUIT AND CONDUCTORS FOR EXISTING DUKANE PUBLIC ADDRESS SYSTEM BEING DEMOLISHED.

REPARE OF EXISTING PAINTED AND FINISHED SURFACES: CLEAN, PATCH AND REPAIR EXISTING SURFACES DAMAGED OR ALTERED BY THIS WORK. NO "TELEGRAPHING" OF LINES, RIDGES, FLAKES, ETC., THROUGH NEW SURFACING IS PERMITTED. WHERE THIS OCCURS, SAND SMOOTH AND RE-FINISH UNTIL SURFACE MEETS COR'S APPROVAL. IN EXISTING ROOM OR AREAS WHERE ALTERATIONS BETWEEN NEW AND EXISTING FINISH WILL NOT SHOW IN FINISHED WORK, APPLY ONE (1) PRIME AND TWO (2) FINISH COATS OF PAINT TO MATCH ADJACENT SURFACES AND FINISHES.

REFERENCE DIVISION 7 FOR FIRESTOPPING REQUIREMENTS.





U.S. Department of Veterans Affairs Veterans Health Administration St. Cloud VA Health Care System

DUNHAM ASSOCIATES (0419950-001-00) DUNHAM DUNHAM 50 South Sixth Street / Suite 1100 Minneapolis, Minnesota 55402-1540 PHONE 612.465.7550 FAX 612.465.7551

Revisions:

VA FORM 08 - 6231

WEB dunhameng.com

CONSULTANT

mechanical + electrical consulting engineering

ARCHITECT/ENGINEER OF RECORD ANDERSON | Anderson Engineering of Minnesota, LLC 13605 1st Avenue North ENVIRONMENTAL SERVICES • LANDSCAPE ARCHITECTURE | www.ae-mn.com

AE PROJECT NUMBER: Project Number

Plymouth, MN 55441 763-412-4000 (o) 763-412-4090 (f)

I hereby certify that this plan, specification, or report was prepared by me or under my direct supervision and that I am a duly Licensed Professional Engineer under the Laws of the state of Minnesota.

Signature

Minnesota

Signature Name Chris M. Pilliod, P.E. Date __1/24/19

STAMP

FLOOR APPROVED: GEMS COORDINATOR DATE: APPROVED: PATIENT SAFETY APPROVED: ASSOCIATE HEALTH CARE SYSTEM DIRECTOR APPROVED: PROJECTS SECTION MANAGER DATE: APPROVED: CHIEF OF POLICE APPROVED: DIRECTOR FMS DATE: APPROVED: SAFETY MANAGER

APPROVED: CHIEF OF STAFF APPROVED: HEALTH CARE SYSTEM DIRECTOR

BUILDING 48 - PAGING SPEAKER

DEMOLITION FLOOR PLAN - FIRST

DATE: LOCATION VA MEDICAL CENTER ST. CLOUD, MN 56303

UPGRADE PUBLIC

ADDRESS SYSTEM

DATE: BUILDING No.

APPROVED: SERVICE LINE DIRECTOR

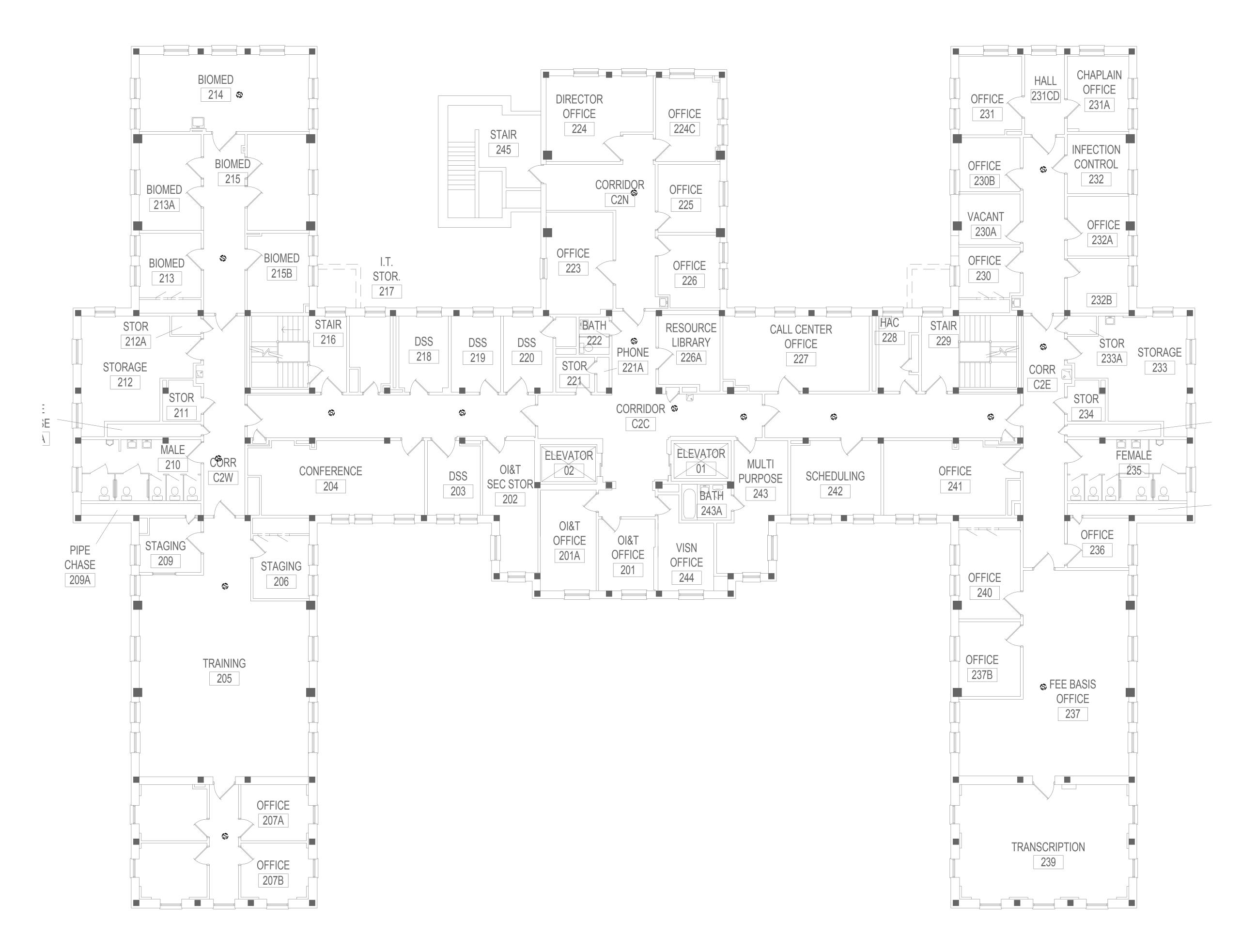
Registration Number 50826

DATE: APPROVED: INFECTION CONTROL NURSE

СР CG 1/24/19 DRAWING NO. ED48-01

CHECKED BY DRAWN

PLOT SCALE



A. REFER TO SHEET ET.101 FOR LOCATION OF BUILDING ON CAMPUS.

B. A FIELD SURVEY WAS CONDUCTED TO VERIFY THE GENERAL ACCURACY OF EXISTING PLANS, NO ATTEMPT HAS BEEN MADE TO FIND CHANGES WHICH OCCUR IN CONCEALED AREAS SUCH AS ABOVE INACCESSIBLE CEILINGS AND IN WALLS. PERFORM MINOR MODIFICATIONS AND ADDITIONS TO CORRECT FOR THESE HIDDEN CONDITIONS TO ALLOW FOR COMPLETION OF WORK WITH NO

INACCESSIBLE CEILINGS AND IN WALLS. PERFORM MINOR
MODIFICATIONS AND ADDITIONS TO CORRECT FOR THESE HIDDEN
CONDITIONS TO ALLOW FOR COMPLETION OF WORK WITH NO
ADDITIONAL COST TO THE OWNER. PROJECT INTENT INCLUDES A
COMPLETE REMOVAL OF EVERY DEVICE ASSOCIATED WITH THE
EXISTING DUKANE PUBLIC ADDRESS SYSTEM. CONTRACTOR
RESPONIBLE FOR REMOVAL OF DEVICES ASSOCATED WITH THE
EXISTING DUKANE PUBLIC ADDRESS SYSTEM REGARDLESS IF THEY ARE
SHOWN ON THE DEMOLITION DRAWINGS.

- C. DE-ENERGIZE ELECTRICAL EQUIPMENT PRIOR TO DEMOLITION.
- D. MAINTAIN OPERATION OF ELECTRICAL SYSTEMS IN AREAS ADJACENT TO THE DEMOLITION AND INSTALL TEMPORARY CONNECTIONS TO CONTINUE OPERATION OF SYSTEMS. PERMANENTLY FEED EXISTING BRANCH CIRCUITS AND SYSTEMS REMAINING IN OPERATION AND REMOVE TEMPORARY PROVISIONS.
- CONTRACTOR RESPONSIBLE FOR CUTTING AND PATCHING.
- F. CONTRACTOR RESPONSIBLE FOR PROVIDING REPLACEMENT CEILING TILES AFTER REMOVAL OF SPEAKERS. REPLACE CEILING TILE TO MATCH EXISTING ADJACENT CEILING TILE.
- G. COORDINATE THE DISCONNECTION OF LOW VOLTAGE SYSTEMS CABLES WITH THE OWNER AND REMOVE FROM UTILIZATION POINT TO SOURCE.
- REMOVE CONDUIT AND CONDUCTORS FOR EXISTING DUKANE PUBLIC ADDRESS SYSTEM BEING DEMOLISHED.

 REPARE OF EXISTING PAINTED AND FINISHED SURFACES: CLEAN,

PATCH AND REPAIR EXISTING SURFACES DAMAGED OR ALTERED BY THIS WORK. NO "TELEGRAPHING" OF LINES, RIDGES, FLAKES, ETC., THROUGH NEW SURFACING IS PERMITTED. WHERE THIS OCCURS, SAND SMOOTH AND RE-FINISH UNTIL SURFACE MEETS COR'S APPROVAL. IN EXISTING ROOM OR AREAS WHERE ALTERATIONS BETWEEN NEW AND EXISTING FINISH WILL NOT SHOW IN FINISHED WORK, APPLY ONE (1) PRIME AND TWO (2) FINISH COATS OF PAINT TO MATCH ADJACENT SURFACES AND FINISHES.

J. REFERENCE DIVISION 7 FOR FIRESTOPPING REQUIREMENTS.

1 BUILDING 08 - PAGING SPEAKER FLOOR PLAN - SECOND FLOOR 1/8" = 1'-0"

Revisions:

Date:

VA FORM 08 - 6231

DUNHAM

DUNHAM

DUNHAM

DUNHAM

50 South Sixth Street / Suite 1100

Minneapolis, Minnesota 55402-1540

PHONE 612.465.7550 FAX 612.465.7551

mechanical + electrical consulting engineering

WEB dunhameng.com

ARCHITECT/ENGINEER OF RECORD

ANDERSON

ENGINEERING

ENGINEERING

Anderson E
13605 1st /
Suite 100
Plymouth, N
763-412-4
ENVIRONMENTAL SERVICES • LANDSCAPE ARCHITECTURE

Www.ae-m

AE PROJECT NUMBER: Project Number

Anderson Engineering of Minnesota, LLC 13605 1st Avenue North Suite 100 Plymouth, MN 55441 763-412-4000 (o) 763-412-4090 (f) www.ae-mn.com

I hereby certify that this plan, specification, or report was prepared by me or under my direct supervision and that I am a duly Licensed Professional Engineer under the Laws of the state of Minnesota.

Signature

Name

Chris M. Pilliod, P.E.

Date

1/24/19

Registration Number

50826

APPROVED: SERVICE LINE DIRECTOR

DATE:

APPROVED: INFECTION CONTROL NURSE

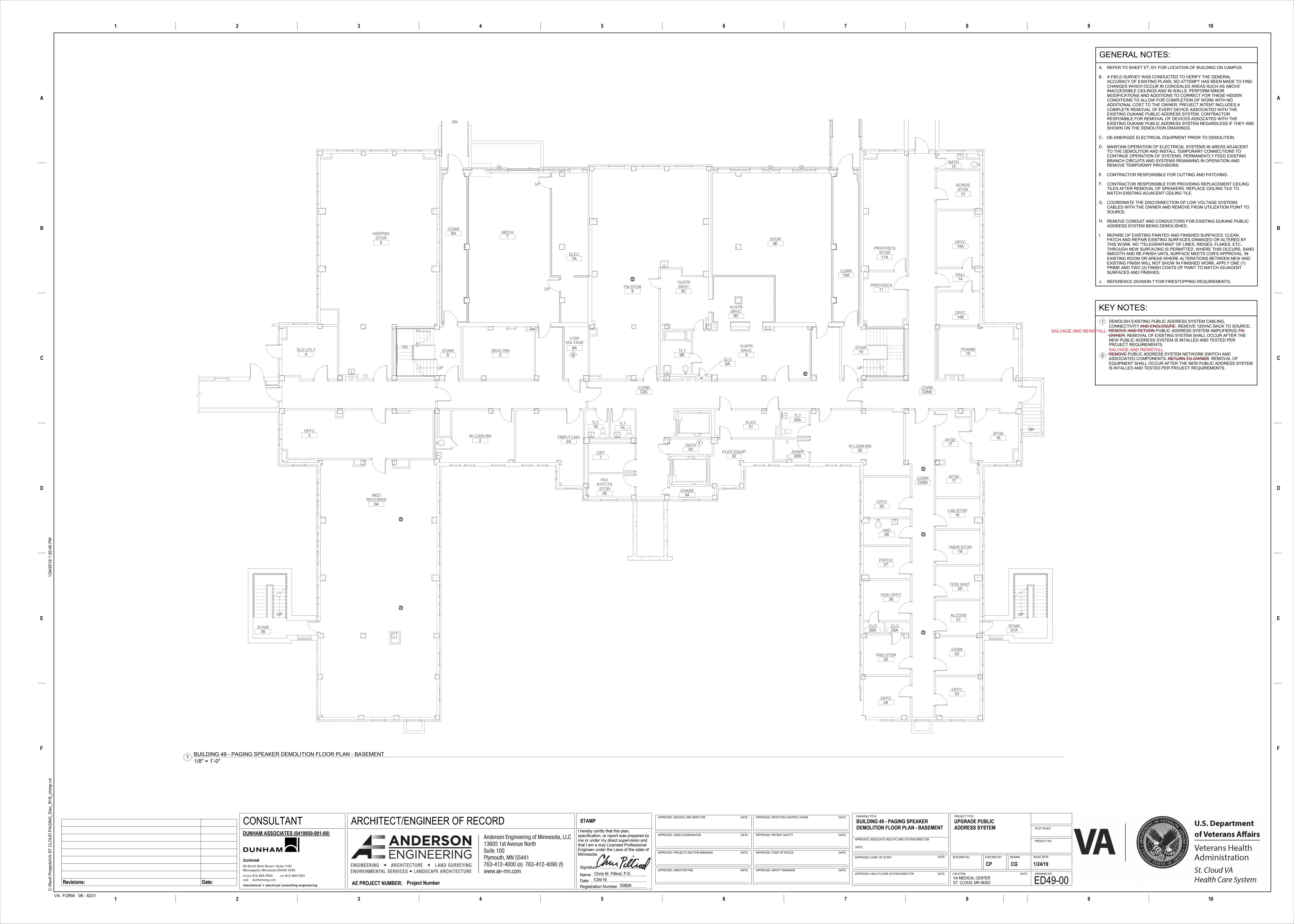
DATE:

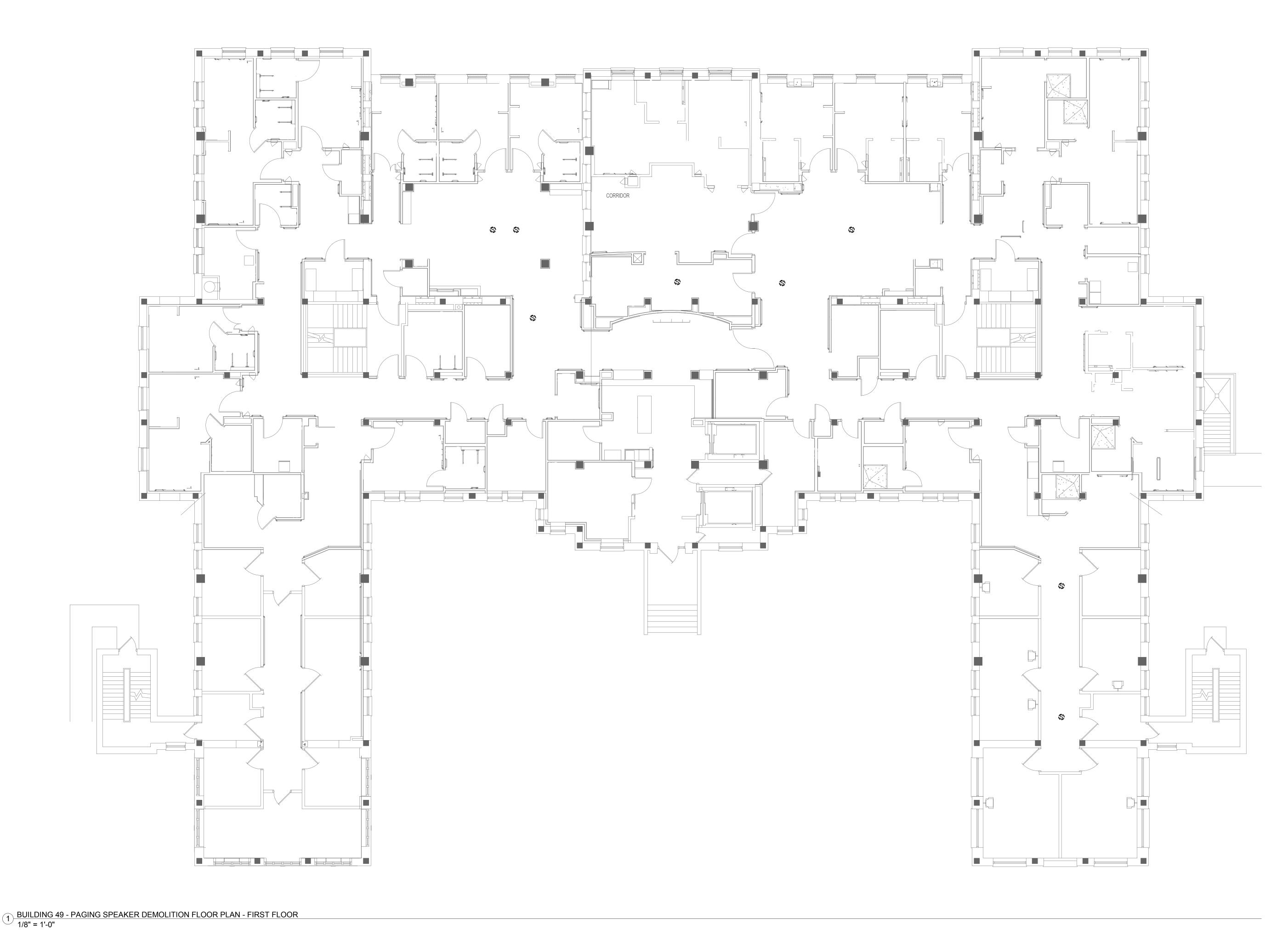
DEFINITION DEMOLITED BUILDIN
DEMOLITED

UPGRADE PUBLIC **BUILDING 48 - PAGING SPEAKER DEMOLITION FLOOR PLAN - SECOND ADDRESS SYSTEM** PLOT SCALE APPROVED: ASSOCIATE HEALTH CARE SYSTEM DIRECTOR DATE: BUILDING No. CHECKED BY DRAWN APPROVED: CHIEF OF STAFF CG 1/24/19 СР APPROVED: HEALTH CARE SYSTEM DIRECTOR DATE: LOCATION DRAWING NO. ED48-02 VA MEDICAL CENTER ST. CLOUD, MN 56303









Registration Number 50826

GENERAL NOTES:

A. REFER TO SHEET ET.101 FOR LOCATION OF BUILDING ON CAMPUS.

B. A FIELD SURVEY WAS CONDUCTED TO VERIFY THE GENERAL ACCURACY OF EXISTING PLANS, NO ATTEMPT HAS BEEN MADE TO FIND CHANGES WHICH OCCUR IN CONCEALED AREAS SUCH AS ABOVE INACCESSIBLE CEILINGS AND IN WALLS. PERFORM MINOR MODIFICATIONS AND ADDITIONS TO CORRECT FOR THESE HIDDEN CONDITIONS TO ALLOW FOR COMPLETION OF WORK WITH NO ADDITIONAL COST TO THE OWNER. PROJECT INTENT INCLUDES A COMPLETE REMOVAL OF EVERY DEVICE ASSOCIATED WITH THE EXISTING DUKANE PUBLIC ADDRESS SYSTEM. CONTRACTOR RESPONIBLE FOR REMOVAL OF DEVICES ASSOCATED WITH THE EXISTING DUKANE PUBLIC ADDRESS SYSTEM REGARDLESS IF THEY ARE SHOWN ON THE DEMOLITION DRAWINGS.

DE-ENERGIZE ELECTRICAL EQUIPMENT PRIOR TO DEMOLITION.

. MAINTAIN OPERATION OF ELECTRICAL SYSTEMS IN AREAS ADJACENT TO THE DEMOLITION AND INSTALL TEMPORARY CONNECTIONS TO CONTINUE OPERATION OF SYSTEMS. PERMANENTLY FEED EXISTING BRANCH CIRCUITS AND SYSTEMS REMAINING IN OPERATION AND REMOVE TEMPORARY PROVISIONS.

CONTRACTOR RESPONSIBLE FOR CUTTING AND PATCHING.

CONTRACTOR RESPONSIBLE FOR PROVIDING REPLACEMENT CEILING TILES AFTER REMOVAL OF SPEAKERS. REPLACE CEILING TILE TO MATCH EXISTING ADJACENT CEILING TILE.

CABLES WITH THE OWNER AND REMOVE FROM UTILIZATION POINT TO

6. COORDINATE THE DISCONNECTION OF LOW VOLTAGE SYSTEMS

. REMOVE CONDUIT AND CONDUCTORS FOR EXISTING DUKANE PUBLIC ADDRESS SYSTEM BEING DEMOLISHED.

REPARE OF EXISTING PAINTED AND FINISHED SURFACES: CLEAN, PATCH AND REPAIR EXISTING SURFACES DAMAGED OR ALTERED BY THIS WORK. NO "TELEGRAPHING" OF LINES, RIDGES, FLAKES, ETC., THROUGH NEW SURFACING IS PERMITTED. WHERE THIS OCCURS, SAND SMOOTH AND RE-FINISH UNTIL SURFACE MEETS COR'S APPROVAL. IN EXISTING ROOM OR AREAS WHERE ALTERATIONS BETWEEN NEW AND EXISTING FINISH WILL NOT SHOW IN FINISHED WORK, APPLY ONE (1) PRIME AND TWO (2) FINISH COATS OF PAINT TO MATCH ADJACENT SURFACES AND FINISHES.

REFERENCE DIVISION 7 FOR FIRESTOPPING REQUIREMENTS.

mechanical + electrical consulting engineering

VA FORM 08 - 6231

APPROVED: SERVICE LINE DIRECTOR CONSULTANT ARCHITECT/ENGINEER OF RECORD STAMP I hereby certify that this plan, specification, or report was prepared by me or under my direct supervision and **DUNHAM ASSOCIATES (0419950-001-00)** ANDERSON Anderson Engineering of Minnesota, LLC 13605 1st Avenue North APPROVED: GEMS COORDINATOR DUNHAM that I am a duly Licensed Professional Engineer under the Laws of the state of Minnesota.

Signature

Minnesota

Signature APPROVED: PROJECTS SECTION MANAGER Plymouth, MN 55441 DUNHAM 763-412-4000 (o) 763-412-4090 (f) 50 South Sixth Street / Suite 1100 Minneapolis, Minnesota 55402-1540 APPROVED: DIRECTOR FMS ENVIRONMENTAL SERVICES • LANDSCAPE ARCHITECTURE | www.ae-mn.com Name Chris M. Pilliod, P.E. PHONE 612.465.7550 FAX 612.465.7551 WEB dunhameng.com Revisions: AE PROJECT NUMBER: Project Number

DATE: APPROVED: INFECTION CONTROL NURSE **BUILDING 49 - PAGING SPEAKER** DEMOLITION FLOOR PLAN - FIRST FLOOR DATE: APPROVED: PATIENT SAFETY APPROVED: ASSOCIATE HEALTH CARE SYSTEM DIRECTOR DATE: APPROVED: CHIEF OF POLICE APPROVED: CHIEF OF STAFF DATE: APPROVED: SAFETY MANAGER APPROVED: HEALTH CARE SYSTEM DIRECTOR



PLOT SCALE

1/24/19

DRAWING NO.

ED49-01

UPGRADE PUBLIC

ADDRESS SYSTEM

VA MEDICAL CENTER ST. CLOUD, MN 56303

CHECKED BY DRAWN

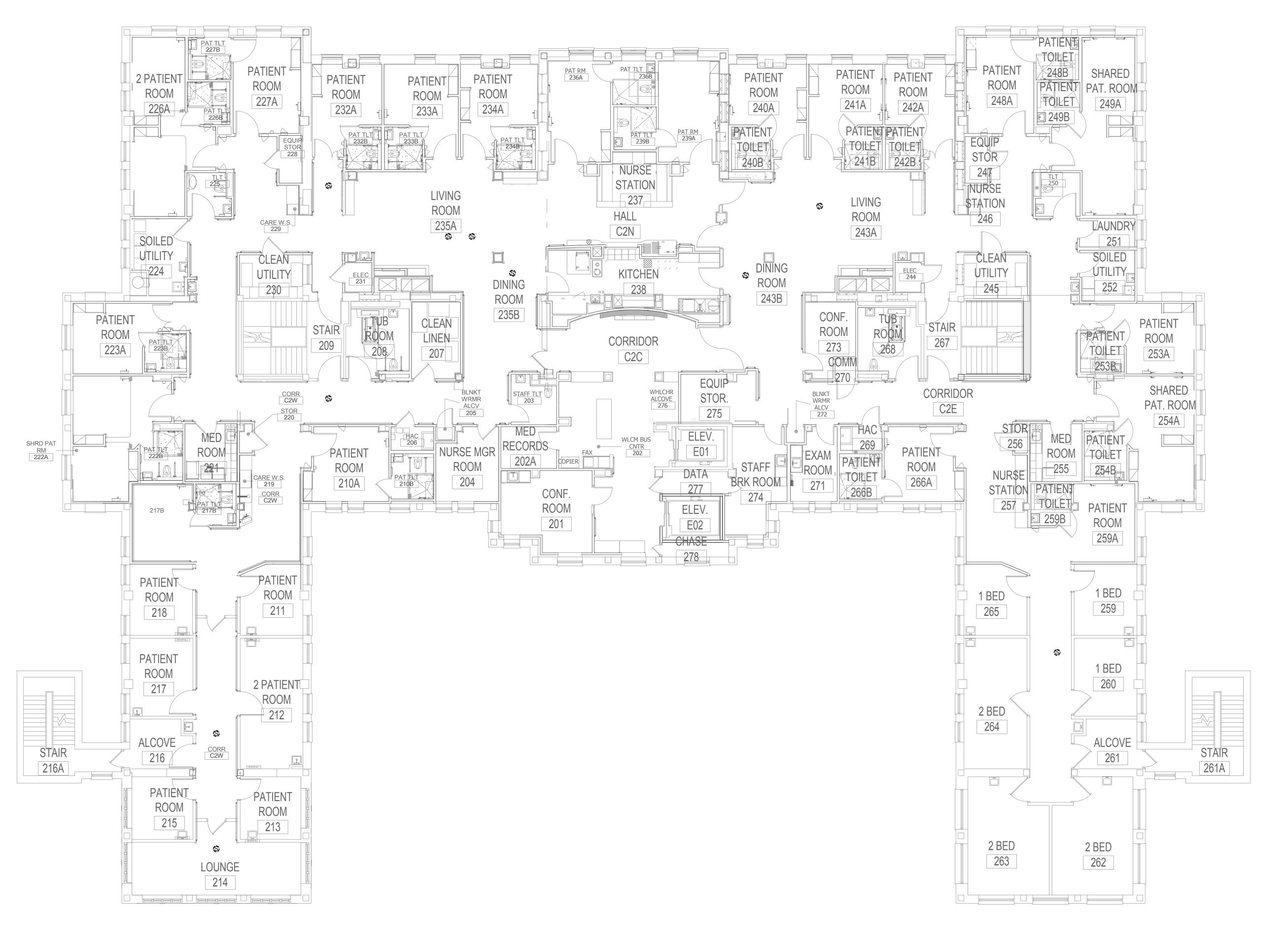
CG

СР

DATE: BUILDING No.

DATE: LOCATION





A. REFER TO SHEET ET.101 FOR LOCATION OF BUILDING ON CAMPUS.

B. A FIELD SURVEY WAS CONDUCTED TO VERIFY THE GENERAL ACCURACY OF EXISTING PLANS, NO ATTEMPT HAS BEEN MADE TO FIND CHANGES WHICH OCCUR IN CONCEALED AREAS SUCH AS ABOVE INACCESSIBLE CEILINGS AND IN WALLS. PERFORM MINOR MODIFICATIONS AND ADDITIONS TO CORRECT FOR THESE HIDDEN CONDITIONS TO ALLOW FOR COMPLETION OF WORK WITH NO ADDITIONAL COST TO THE OWNER. PROJECT INTENT INCLUDES A COMPLETE REMOVAL OF EVERY DEVICE ASSOCIATED WITH THE EXISTING DUKANE PUBLIC ADDRESS SYSTEM. CONTRACTOR RESPONIBLE FOR REMOVAL OF DEVICES ASSOCIATED WITH THE

C. DE-ENERGIZE ELECTRICAL EQUIPMENT PRIOR TO DEMOLITION.

SHOWN ON THE DEMOLITION DRAWINGS.

EXISTING DUKANE PUBLIC ADDRESS SYSTEM REGARDLESS IF THEY ARE

- D. MAINTAIN OPERATION OF ELECTRICAL SYSTEMS IN AREAS ADJACENT TO THE DEMOLITION AND INSTALL TEMPORARY CONNECTIONS TO CONTINUE OPERATION OF SYSTEMS. PERMANENTLY FEED EXISTING BRANCH CIRCUITS AND SYSTEMS REMAINING IN OPERATION AND REMOVE TEMPORARY PROVISIONS.
- E. CONTRACTOR RESPONSIBLE FOR CUTTING AND PATCHING.
- F. CONTRACTOR RESPONSIBLE FOR PROVIDING REPLACEMENT CEILING TILES AFTER REMOVAL OF SPEAKERS. REPLACE CEILING TILE TO MATCH EXISTING ADJACENT CEILING TILE.
- G. COORDINATE THE DISCONNECTION OF LOW VOLTAGE SYSTEMS CABLES WITH THE OWNER AND REMOVE FROM UTILIZATION POINT TO SOURCE.
- H. REMOVE CONDUIT AND CONDUCTORS FOR EXISTING DUKANE PUBLIC ADDRESS SYSTEM BEING DEMOLISHED.

REPARE OF EXISTING PAINTED AND FINISHED SURFACES: CLEAN, PATCH AND REPAIR EXISTING SURFACES DAMAGED OR ALTERED BY THIS WORK. NO "TELEGRAPHING" OF LINES, RIDGES, FLAKES, ETC., THROUGH NEW SURFACING IS PERMITTED. WHERE THIS OCCURS, SAND SMOOTH AND RE-FINISH UNTIL SURFACE MEETS COR'S APPROVAL. IN EXISTING ROOM OR AREAS WHERE ALTERATIONS BETWEEN NEW AND EXISTING FINISH WILL NOT SHOW IN FINISHED WORK, APPLY ONE (1) PRIME AND TWO (2) FINISH COATS OF PAINT TO MATCH ADJACENT SURFACES AND FINISHES.

J. REFERENCE DIVISION 7 FOR FIRESTOPPING REQUIREMENTS.

BUILDING 49 - PAGING SPEAKER DEMOLITION FLOOR PLAN - SECOND FLOOR

DUNHAM ASSOCIATES (0419950-00

DUNHAM

DUNHAM

50 South Sixth Street / Suite 1100

Minneapolis, Minnesota 55402-1540

PHONE 612.465.7550

Revisions:

Date:

Revisions:

VA FORM 08 - 6231

DUNHAM SSOCIATES (0419950-001-00)

DUNHAM SO South Sixth Street / Suite 1100

ARCHITECT/ENGINEER OF RECORD

Anderson E
13605 1st /
Suite 100
Plymouth, N
763-412-4

ANDERSON
ENGINEERING
ENGINEERING • ARCHITECTURE • LAND SURVEYING
ENVIRONMENTAL SERVICES • LANDSCAPE ARCHITECTURE

Anderson Engineering of Minnesota, LLC
13605 1st Avenue North
Suite 100
Plymouth, MN 55441
763-412-4000 (o) 763-412-4090 (f)
www.ae-mn.com

AE PROJECT NUMBER: Project Number

I hereby certify that this plan, specification, or report was prepared by me or under my direct supervision and that I am a duly Licensed Professional Engineer under the Laws of the state of Minnesota.

Signature

Name

Chris M. Pilliod, P.E.

Date

1/24/19

Registration Number

50826

APPROVED: SERVICE LINE DIRECTOR

APPROVED: GEMS COORDINATOR

DATE:

APPROVED: PATIENT SAFETY

DATE:

APPROVED: CHIEF OF POLICE

APPROVED: CHIEF OF POLICE

DATE:

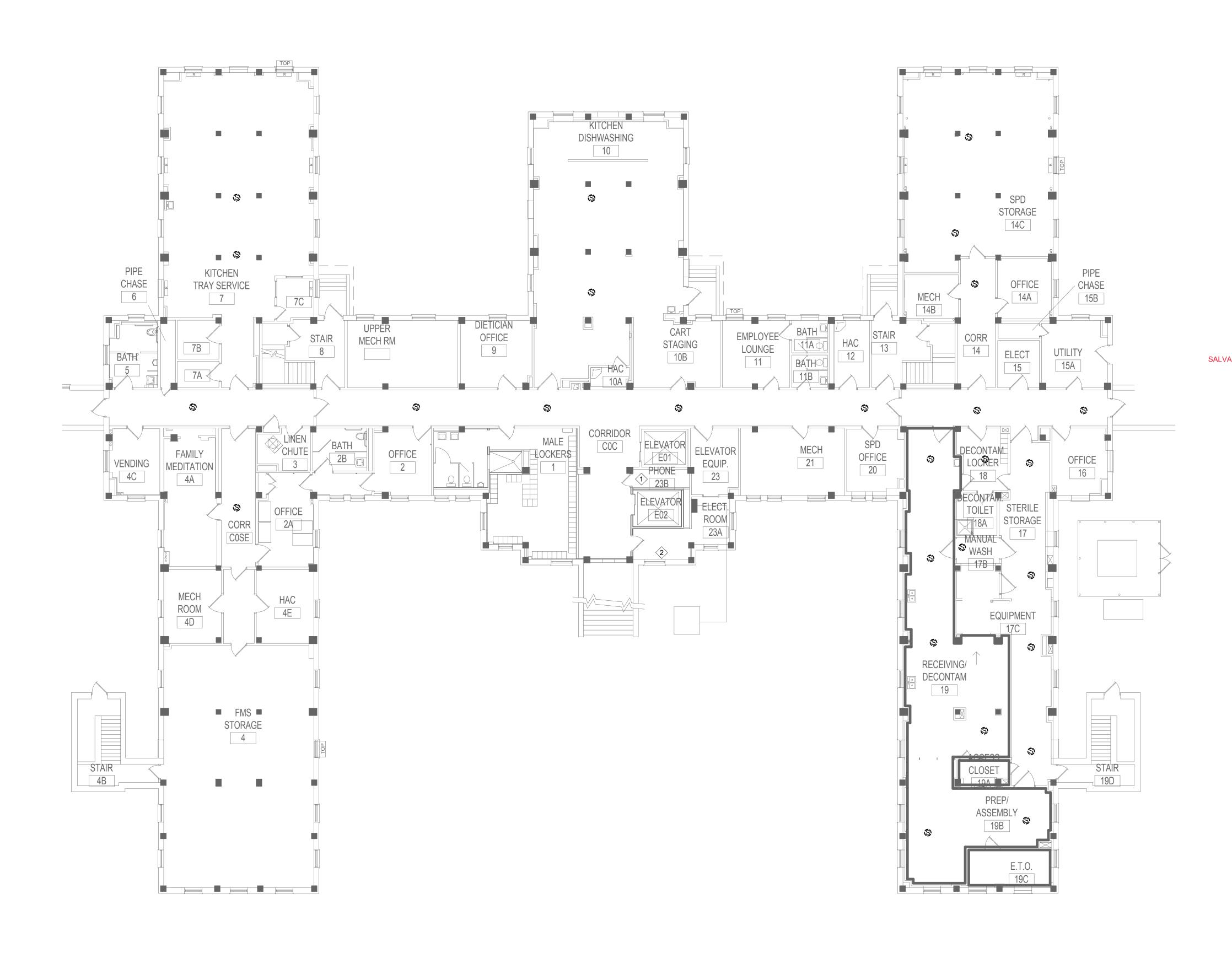
APPROVED: CHIEF OF POLICE

DATE: APPROVED: INFECTION CONTROL NURSE

BUILDING 49 - PAGING SPEAKER UPGRADE PUBLIC **DEMOLITION FLOOR PLAN - SECOND ADDRESS SYSTEM** PLOT SCALE APPROVED: ASSOCIATE HEALTH CARE SYSTEM DIRECTOR DATE: BUILDING No. CHECKED BY DRAWN APPROVED: CHIEF OF STAFF CG 1/24/19 СР APPROVED: HEALTH CARE SYSTEM DIRECTOR DATE: LOCATION DRAWING NO. VA MEDICAL CENTER ST. CLOUD, MN 56303







- A. REFER TO SHEET ET.101 FOR LOCATION OF BUILDING ON CAMPUS. B. A FIELD SURVEY WAS CONDUCTED TO VERIFY THE GENERAL ACCURACY OF EXISTING PLANS, NO ATTEMPT HAS BEEN MADE TO FIND CHANGES WHICH OCCUR IN CONCEALED AREAS SUCH AS ABOVE INACCESSIBLE CEILINGS AND IN WALLS. PERFORM MINOR MODIFICATIONS AND ADDITIONS TO CORRECT FOR THESE HIDDEN CONDITIONS TO ALLOW FOR COMPLETION OF WORK WITH NO ADDITIONAL COST TO THE OWNER. PROJECT INTENT INCLUDES A COMPLETE REMOVAL OF EVERY DEVICE ASSOCIATED WITH THE EXISTING DUKANE PUBLIC ADDRESS SYSTEM. CONTRACTOR RESPONIBLE FOR REMOVAL OF DEVICES ASSOCATED WITH THE EXISTING DUKANE PUBLIC ADDRESS SYSTEM REGARDLESS IF THEY ARE
 - DE-ENERGIZE ELECTRICAL EQUIPMENT PRIOR TO DEMOLITION.
- . MAINTAIN OPERATION OF ELECTRICAL SYSTEMS IN AREAS ADJACENT TO THE DEMOLITION AND INSTALL TEMPORARY CONNECTIONS TO CONTINUE OPERATION OF SYSTEMS. PERMANENTLY FEED EXISTING BRANCH CIRCUITS AND SYSTEMS REMAINING IN OPERATION AND REMOVE TEMPORARY PROVISIONS.
- CONTRACTOR RESPONSIBLE FOR CUTTING AND PATCHING.

SHOWN ON THE DEMOLITION DRAWINGS.

- CONTRACTOR RESPONSIBLE FOR PROVIDING REPLACEMENT CEILING TILES AFTER REMOVAL OF SPEAKERS. REPLACE CEILING TILE TO MATCH EXISTING ADJACENT CEILING TILE.
- G. COORDINATE THE DISCONNECTION OF LOW VOLTAGE SYSTEMS CABLES WITH THE OWNER AND REMOVE FROM UTILIZATION POINT TO
- REMOVE CONDUIT AND CONDUCTORS FOR EXISTING DUKANE PUBLIC ADDRESS SYSTEM BEING DEMOLISHED.
- REPARE OF EXISTING PAINTED AND FINISHED SURFACES: CLEAN, PATCH AND REPAIR EXISTING SURFACES DAMAGED OR ALTERED BY THIS WORK. NO "TELEGRAPHING" OF LINES, RIDGES, FLAKES, ETC., THROUGH NEW SURFACING IS PERMITTED. WHERE THIS OCCURS, SAND SMOOTH AND RE-FINISH UNTIL SURFACE MEETS COR'S APPROVAL. IN EXISTING ROOM OR AREAS WHERE ALTERATIONS BETWEEN NEW AND EXISTING FINISH WILL NOT SHOW IN FINISHED WORK, APPLY ONE (1) PRIME AND TWO (2) FINISH COATS OF PAINT TO MATCH ADJACENT SURFACES AND FINISHES.
- REFERENCE DIVISION 7 FOR FIRESTOPPING REQUIREMENTS.

KEY NOTES:

- DEMOLISH EXISTING PUBLIC ADDRESS SYSTEM CABLING, CONNECTIVITY AND ENCLOSURE. REMOVE 120VAC BACK TO SOURCE. SALVAGE AND REINSTALL REMOVE AND RETURN PUBLIC ADDRESS SYSTEM AMPLIFIER(S) TO -OWNER: REMOVAL OF EXISTING SYSTEM SHALL OCCUR AFTER THE NEW PUBLIC ADDRESS SYSTEM IS INTALLED AND TESTED PER PROJECT REQUIREMENTS.
 - REMOVE PUBLIC ADDRESS SYSTEM NETWORK SWITCH AND ASSOCIATED COMPONENTS. RETURN TO OWNER. REMOVAL OF EQUIPMENT SHALL OCCUR AFTER THE NEW PUBLIC ADDRESS SYSTEM IS INTALLED AND TESTED PER PROJECT REQUIREMENTS.

CONSULTANT ARCHITECT/ENGINEER OF RECORD **DUNHAM ASSOCIATES (0419950-001-00)**

Revisions:

VA FORM 08 - 6231

DUNHAM DUNHAM 50 South Sixth Street / Suite 1100 Minneapolis, Minnesota 55402-1540 PHONE 612.465.7550 FAX 612.465.7551 WEB dunhameng.com mechanical + electrical consulting engineering

ANDERSON | Anderson Engineering of Minnesota, LLC 13605 1st Avenue North ENVIRONMENTAL SERVICES • LANDSCAPE ARCHITECTURE

AE PROJECT NUMBER: Project Number

Plymouth, MN 55441 763-412-4000 (o) 763-412-4090 (f)

1 00 - 3/32" Signal - Demolition - BLDG 50 3/32" = 1'-0"

STAMP I hereby certify that this plan, specification, or report was prepared by me or under my direct supervision and that I am a duly Licensed Professional Engineer under the Laws of the state of Minnesota.

Signature

Minder the Laws of the state of th Name Chris M. Pilliod, P.E Registration Number 50826

APPROVED: SERVICE LINE DIRECTOR

APPROVED: GEMS COORDINATOR DATE: APPROVED: PATIENT SAFETY APPROVED: PROJECTS SECTION MANAGER DATE: APPROVED: CHIEF OF POLICE APPROVED: DIRECTOR FMS DATE: APPROVED: SAFETY MANAGER

DATE: APPROVED: INFECTION CONTROL NURSE

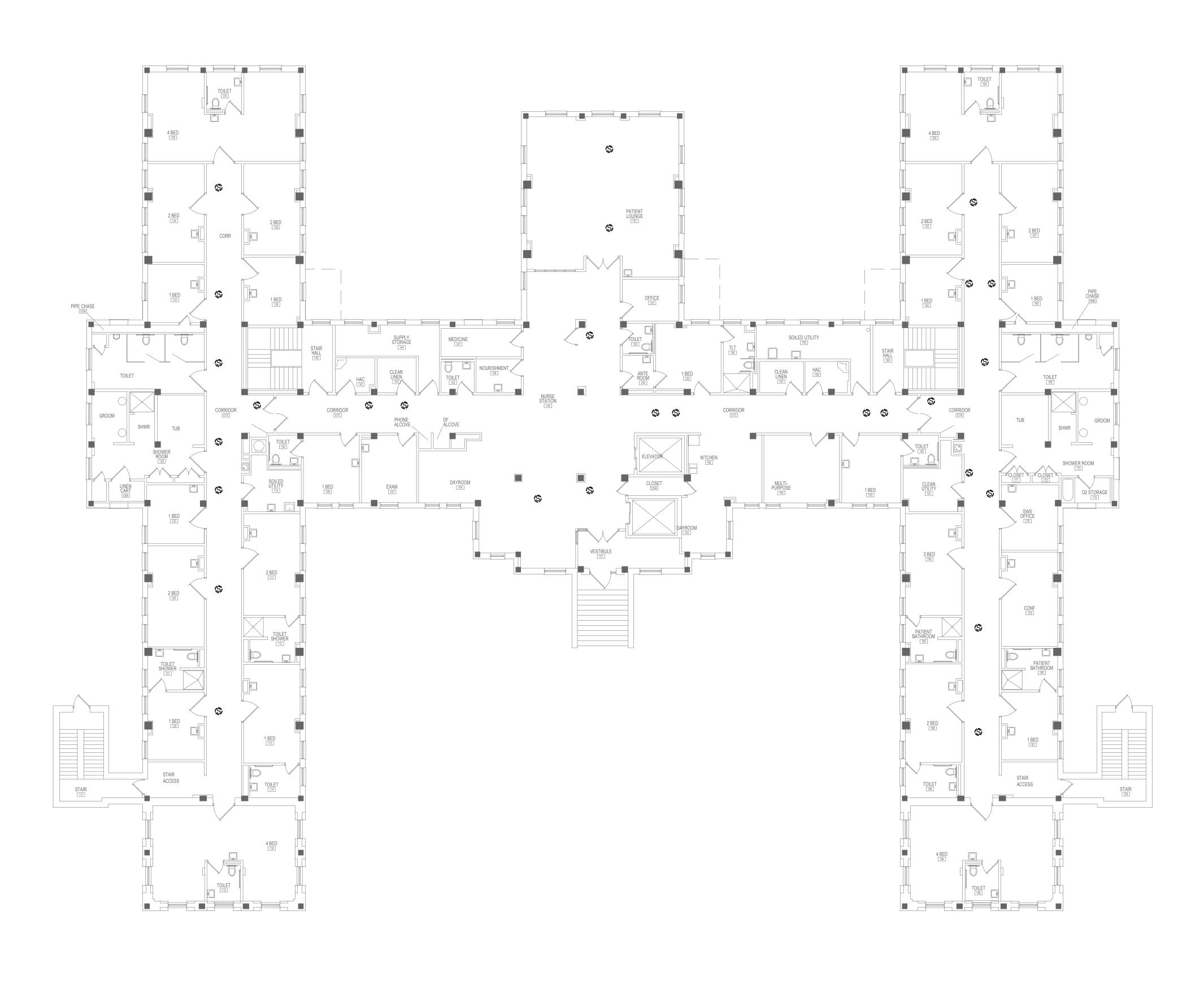
UPGRADE PUBLIC **BUILDING 50 - PAGING SPEAKER DEMOLITION FLOOR PLAN - BASEMENT** ADDRESS SYSTEM PLOT SCALE APPROVED: ASSOCIATE HEALTH CARE SYSTEM DIRECTOR DATE: BUILDING No. CHECKED BY DRAWN APPROVED: CHIEF OF STAFF CG 1/24/19 CP APPROVED: HEALTH CARE SYSTEM DIRECTOR DATE: LOCATION VA MEDICAL CENTER ST. CLOUD, MN 56303





U.S. Department of Veterans Affairs Veterans Health Administration St. Cloud VA

Health Care System



A. REFER TO SHEET ET.101 FOR LOCATION OF BUILDING ON CAMPUS. B. A FIELD SURVEY WAS CONDUCTED TO VERIFY THE GENERAL ACCURACY OF EXISTING PLANS, NO ATTEMPT HAS BEEN MADE TO FIND CHANGES WHICH OCCUR IN CONCEALED AREAS SUCH AS ABOVE INACCESSIBLE CEILINGS AND IN WALLS. PERFORM MINOR MODIFICATIONS AND ADDITIONS TO CORRECT FOR THESE HIDDEN CONDITIONS TO ALLOW FOR COMPLETION OF WORK WITH NO

ADDITIONAL COST TO THE OWNER. PROJECT INTENT INCLUDES A COMPLETE REMOVAL OF EVERY DEVICE ASSOCIATED WITH THE EXISTING DUKANE PUBLIC ADDRESS SYSTEM. CONTRACTOR RESPONIBLE FOR REMOVAL OF DEVICES ASSOCATED WITH THE EXISTING DUKANE PUBLIC ADDRESS SYSTEM REGARDLESS IF THEY ARE SHOWN ON THE DEMOLITION DRAWINGS.

- C. DE-ENERGIZE ELECTRICAL EQUIPMENT PRIOR TO DEMOLITION.
- . MAINTAIN OPERATION OF ELECTRICAL SYSTEMS IN AREAS ADJACENT TO THE DEMOLITION AND INSTALL TEMPORARY CONNECTIONS TO CONTINUE OPERATION OF SYSTEMS. PERMANENTLY FEED EXISTING BRANCH CIRCUITS AND SYSTEMS REMAINING IN OPERATION AND REMOVE TEMPORARY PROVISIONS.
- E. CONTRACTOR RESPONSIBLE FOR CUTTING AND PATCHING.
- CONTRACTOR RESPONSIBLE FOR PROVIDING REPLACEMENT CEILING TILES AFTER REMOVAL OF SPEAKERS. REPLACE CEILING TILE TO MATCH EXISTING ADJACENT CEILING TILE.
- 6. COORDINATE THE DISCONNECTION OF LOW VOLTAGE SYSTEMS CABLES WITH THE OWNER AND REMOVE FROM UTILIZATION POINT TO
- . REMOVE CONDUIT AND CONDUCTORS FOR EXISTING DUKANE PUBLIC ADDRESS SYSTEM BEING DEMOLISHED.

REPARE OF EXISTING PAINTED AND FINISHED SURFACES: CLEAN, PATCH AND REPAIR EXISTING SURFACES DAMAGED OR ALTERED BY THIS WORK. NO "TELEGRAPHING" OF LINES, RIDGES, FLAKES, ETC., THROUGH NEW SURFACING IS PERMITTED. WHERE THIS OCCURS, SAND SMOOTH AND RE-FINISH UNTIL SURFACE MEETS COR'S APPROVAL. IN EXISTING ROOM OR AREAS WHERE ALTERATIONS BETWEEN NEW AND EXISTING FINISH WILL NOT SHOW IN FINISHED WORK, APPLY ONE (1) PRIME AND TWO (2) FINISH COATS OF PAINT TO MATCH ADJACENT SURFACES AND FINISHES.

REFERENCE DIVISION 7 FOR FIRESTOPPING REQUIREMENTS.

50 South Sixth Street / Suite 1100 Minneapolis, Minnesota 55402-1540 PHONE 612.465.7550 FAX 612.465.7551 WEB dunhameng.com Revisions: mechanical + electrical consulting engineering

VA FORM 08 - 6231

CONSULTANT **DUNHAM ASSOCIATES (0419950-001-00)** DUNHAM DUNHAM

ARCHITECT/ENGINEER OF RECORD ANDERSON Anderson Engineering of Minnesota, LLC 13605 1st Avenue North ENVIRONMENTAL SERVICES • LANDSCAPE ARCHITECTURE | www.ae-mn.com

AE PROJECT NUMBER: Project Number

Plymouth, MN 55441 763-412-4000 (o) 763-412-4090 (f)

1 01 - 3/32" Signal - Demolition - BLDG 50 3/32" = 1'-0"

APPROVED: SERVICE LINE DIRECTOR STAMP I hereby certify that this plan, specification, or report was prepared by me or under my direct supervision and that I am a duly Licensed Professional Engineer under the Laws of the state of Minnesota.

Signature

Minnesota

Signature Name Chris M. Pilliod, P.E. Date __1/24/19 Registration Number 50826

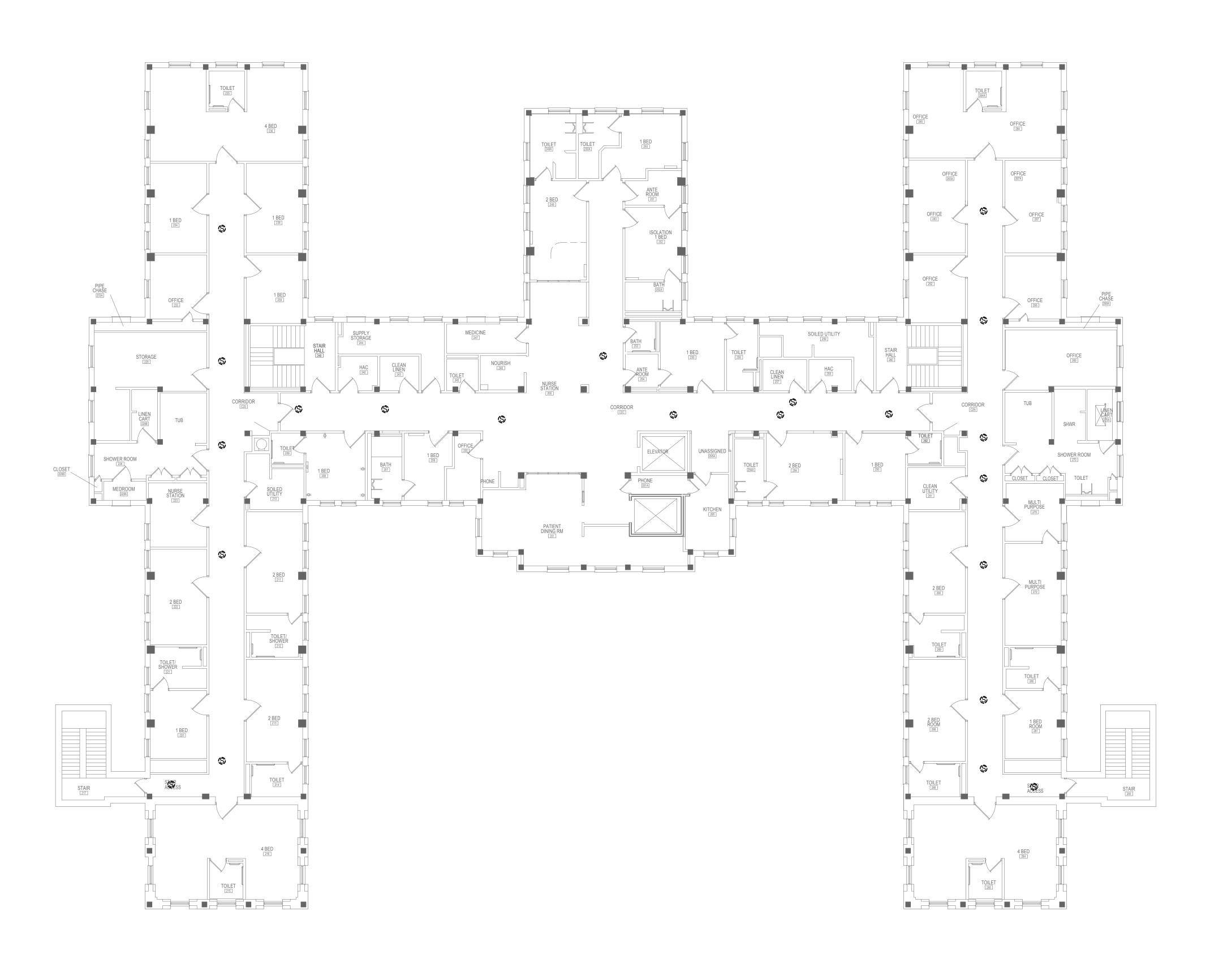
			DEMO
/	APPROVED: GEMS COORDINATOR DATE	APPROVED: PATIENT SAFETY DATE:	FLOO APPROVED
f			DATE:
1	APPROVED: PROJECTS SECTION MANAGER DATE	APPROVED: CHIEF OF POLICE DATE:	APPROVED
7			
	APPROVED: DIRECTOR FMS DATE	APPROVED: SAFETY MANAGER DATE:	APPROVE

DATE: APPROVED: INFECTION CONTROL NURSE

BUILDING 50 - PAGING SPEAKER UPGRADE PUBLIC ADDRESS SYSTEM MOLITION FLOOR PLAN - FIRST PLOT SCALE /ED: ASSOCIATE HEALTH CARE SYSTEM DIRECTOR DATE: BUILDING No. /ED: CHIEF OF STAFF CHECKED BY DRAWN 1/24/19 СР CG /ED: HEALTH CARE SYSTEM DIRECTOR DATE: LOCATION VA MEDICAL CENTER ST. CLOUD, MN 56303







A. REFER TO SHEET ET.101 FOR LOCATION OF BUILDING ON CAMPUS. B. A FIELD SURVEY WAS CONDUCTED TO VERIFY THE GENERAL ACCURACY OF EXISTING PLANS, NO ATTEMPT HAS BEEN MADE TO FIND CHANGES WHICH OCCUR IN CONCEALED AREAS SUCH AS ABOVE INACCESSIBLE CEILINGS AND IN WALLS. PERFORM MINOR MODIFICATIONS AND ADDITIONS TO CORRECT FOR THESE HIDDEN CONDITIONS TO ALLOW FOR COMPLETION OF WORK WITH NO ADDITIONAL COST TO THE OWNER. PROJECT INTENT INCLUDES A

COMPLETE REMOVAL OF EVERY DEVICE ASSOCIATED WITH THE EXISTING DUKANE PUBLIC ADDRESS SYSTEM. CONTRACTOR RESPONIBLE FOR REMOVAL OF DEVICES ASSOCATED WITH THE EXISTING DUKANE PUBLIC ADDRESS SYSTEM REGARDLESS IF THEY ARE SHOWN ON THE DEMOLITION DRAWINGS.

C. DE-ENERGIZE ELECTRICAL EQUIPMENT PRIOR TO DEMOLITION.

. MAINTAIN OPERATION OF ELECTRICAL SYSTEMS IN AREAS ADJACENT TO THE DEMOLITION AND INSTALL TEMPORARY CONNECTIONS TO CONTINUE OPERATION OF SYSTEMS. PERMANENTLY FEED EXISTING BRANCH CIRCUITS AND SYSTEMS REMAINING IN OPERATION AND REMOVE TEMPORARY PROVISIONS.

E. CONTRACTOR RESPONSIBLE FOR CUTTING AND PATCHING. CONTRACTOR RESPONSIBLE FOR PROVIDING REPLACEMENT CEILING

TILES AFTER REMOVAL OF SPEAKERS. REPLACE CEILING TILE TO MATCH EXISTING ADJACENT CEILING TILE. G. COORDINATE THE DISCONNECTION OF LOW VOLTAGE SYSTEMS

. REMOVE CONDUIT AND CONDUCTORS FOR EXISTING DUKANE PUBLIC

CABLES WITH THE OWNER AND REMOVE FROM UTILIZATION POINT TO

REPARE OF EXISTING PAINTED AND FINISHED SURFACES: CLEAN, PATCH AND REPAIR EXISTING SURFACES DAMAGED OR ALTERED BY THIS WORK. NO "TELEGRAPHING" OF LINES, RIDGES, FLAKES, ETC., THROUGH NEW SURFACING IS PERMITTED. WHERE THIS OCCURS, SAND SMOOTH AND RE-FINISH UNTIL SURFACE MEETS COR'S APPROVAL. IN EXISTING ROOM OR AREAS WHERE ALTERATIONS BETWEEN NEW AND

EXISTING FINISH WILL NOT SHOW IN FINISHED WORK, APPLY ONE (1) PRIME AND TWO (2) FINISH COATS OF PAINT TO MATCH ADJACENT

REFERENCE DIVISION 7 FOR FIRESTOPPING REQUIREMENTS.

ADDRESS SYSTEM BEING DEMOLISHED.

SURFACES AND FINISHES.

1 02 - 3/32" Signal - Demolition - BLDG 50 3/32" = 1'-0"

CONSULTANT ARCHITECT/ENGINEER OF RECORD STAMP **DUNHAM ASSOCIATES (0419950-001-00)** ANDERSON Anderson Engineering of Minnesota, LLC 13605 1st Avenue North DUNHAM Plymouth, MN 55441 DUNHAM 763-412-4000 (o) 763-412-4090 (f) 50 South Sixth Street / Suite 1100 Minneapolis, Minnesota 55402-1540 ENVIRONMENTAL SERVICES • LANDSCAPE ARCHITECTURE | www.ae-mn.com PHONE 612.465.7550 FAX 612.465.7551 WEB dunhameng.com Revisions: AE PROJECT NUMBER: Project Number

mechanical + electrical consulting engineering

VA FORM 08 - 6231

APPROVED: SERVICE LINE DIRECTOR I hereby certify that this plan, specification, or report was prepared by me or under my direct supervision and that I am a duly Licensed Professional Engineer under the Laws of the state of Minnesota.

Signature

Minnesota

Signature Name Chris M. Pilliod, P.E. Registration Number 50826

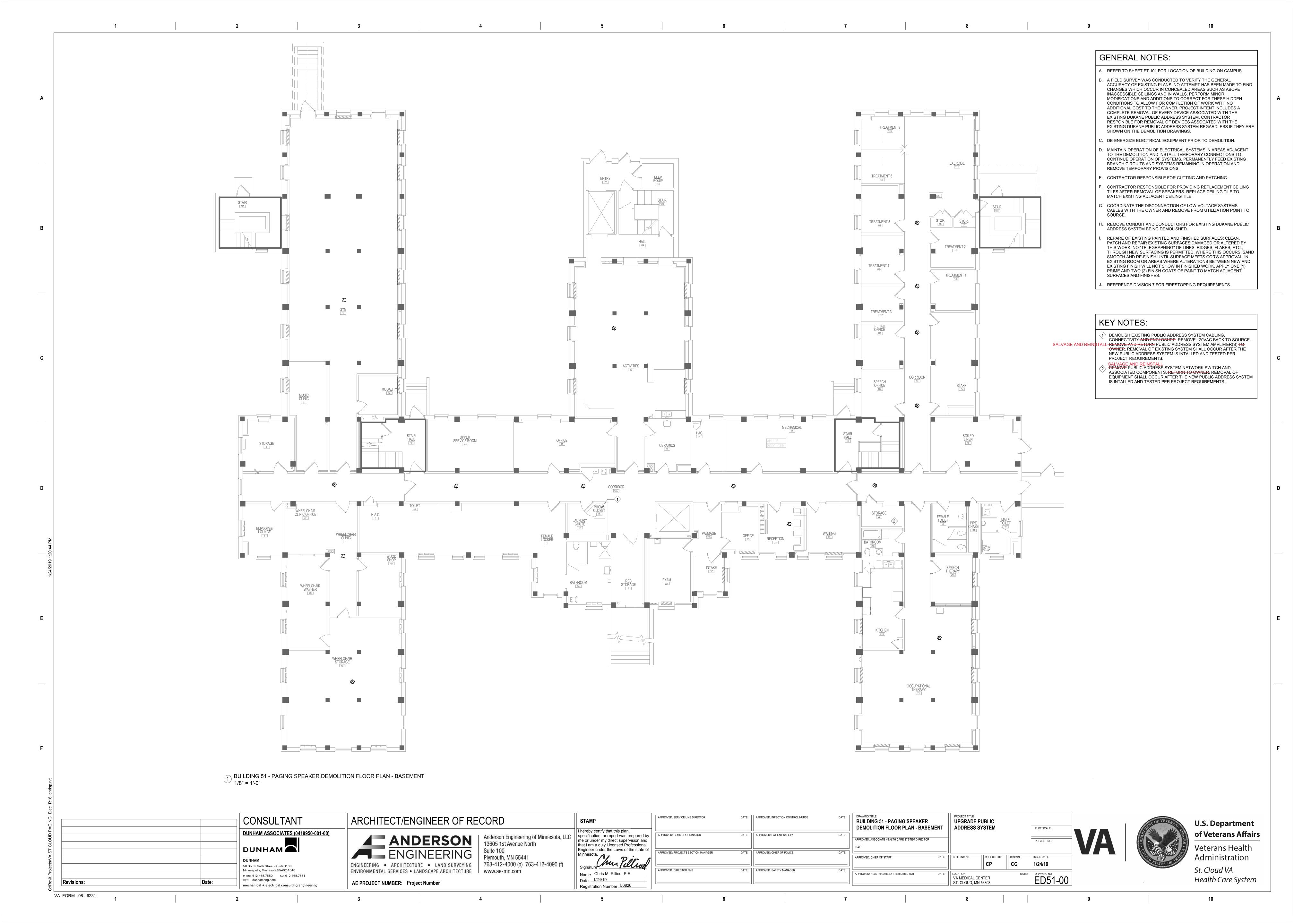
FLOOR APPROVED: GEMS COORDINATOR DATE: APPROVED: PATIENT SAFETY APPROVED: PROJECTS SECTION MANAGER DATE: APPROVED: CHIEF OF POLICE APPROVED: DIRECTOR FMS DATE: APPROVED: SAFETY MANAGER


DATE: APPROVED: INFECTION CONTROL NURSE


UPGRADE PUBLIC BUILDING 50 - PAGING SPEAKER ADDRESS SYSTEM DEMOLITION FLOOR PLAN - SECOND PLOT SCALE APPROVED: ASSOCIATE HEALTH CARE SYSTEM DIRECTOR DATE: BUILDING No. CHECKED BY DRAWN APPROVED: CHIEF OF STAFF СР CG 1/24/19 APPROVED: HEALTH CARE SYSTEM DIRECTOR DATE: LOCATION VA MEDICAL CENTER ST. CLOUD, MN 56303











A. REFER TO SHEET ET.101 FOR LOCATION OF BUILDING ON CAMPUS. B. A FIELD SURVEY WAS CONDUCTED TO VERIFY THE GENERAL ACCURACY OF EXISTING PLANS, NO ATTEMPT HAS BEEN MADE TO FIND CHANGES WHICH OCCUR IN CONCEALED AREAS SUCH AS ABOVE INACCESSIBLE CEILINGS AND IN WALLS. PERFORM MINOR MODIFICATIONS AND ADDITIONS TO CORRECT FOR THESE HIDDEN CONDITIONS TO ALLOW FOR COMPLETION OF WORK WITH NO ADDITIONAL COST TO THE OWNER. PROJECT INTENT INCLUDES A COMPLETE REMOVAL OF EVERY DEVICE ASSOCIATED WITH THE EXISTING DUKANE PUBLIC ADDRESS SYSTEM. CONTRACTOR

C. DE-ENERGIZE ELECTRICAL EQUIPMENT PRIOR TO DEMOLITION.

RESPONIBLE FOR REMOVAL OF DEVICES ASSOCATED WITH THE

SHOWN ON THE DEMOLITION DRAWINGS.

EXISTING DUKANE PUBLIC ADDRESS SYSTEM REGARDLESS IF THEY ARE

. MAINTAIN OPERATION OF ELECTRICAL SYSTEMS IN AREAS ADJACENT TO THE DEMOLITION AND INSTALL TEMPORARY CONNECTIONS TO CONTINUE OPERATION OF SYSTEMS. PERMANENTLY FEED EXISTING BRANCH CIRCUITS AND SYSTEMS REMAINING IN OPERATION AND REMOVE TEMPORARY PROVISIONS.

E. CONTRACTOR RESPONSIBLE FOR CUTTING AND PATCHING. CONTRACTOR RESPONSIBLE FOR PROVIDING REPLACEMENT CEILING

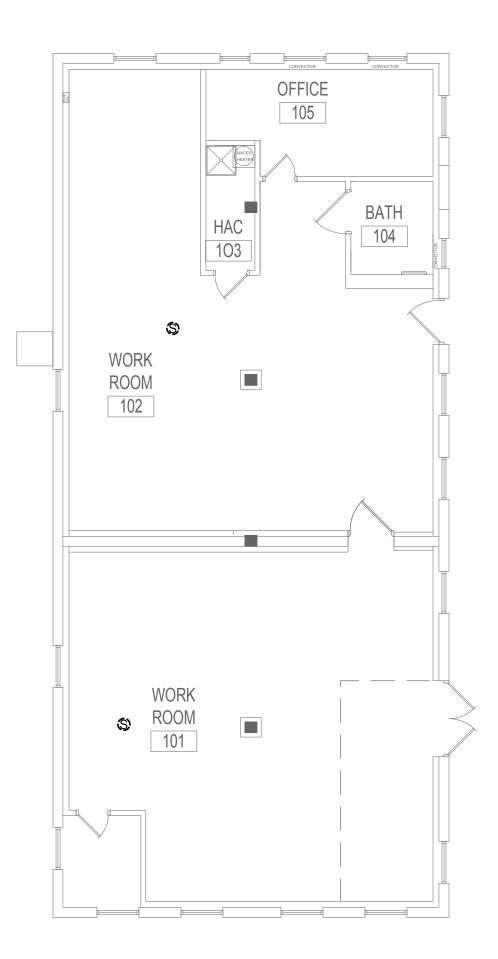
MATCH EXISTING ADJACENT CEILING TILE. G. COORDINATE THE DISCONNECTION OF LOW VOLTAGE SYSTEMS CABLES WITH THE OWNER AND REMOVE FROM UTILIZATION POINT TO

TILES AFTER REMOVAL OF SPEAKERS. REPLACE CEILING TILE TO

. REMOVE CONDUIT AND CONDUCTORS FOR EXISTING DUKANE PUBLIC ADDRESS SYSTEM BEING DEMOLISHED.

REPARE OF EXISTING PAINTED AND FINISHED SURFACES: CLEAN, PATCH AND REPAIR EXISTING SURFACES DAMAGED OR ALTERED BY THIS WORK. NO "TELEGRAPHING" OF LINES, RIDGES, FLAKES, ETC., THROUGH NEW SURFACING IS PERMITTED. WHERE THIS OCCURS, SAND SMOOTH AND RE-FINISH UNTIL SURFACE MEETS COR'S APPROVAL. IN EXISTING ROOM OR AREAS WHERE ALTERATIONS BETWEEN NEW AND EXISTING FINISH WILL NOT SHOW IN FINISHED WORK, APPLY ONE (1) PRIME AND TWO (2) FINISH COATS OF PAINT TO MATCH ADJACENT SURFACES AND FINISHES.

REFERENCE DIVISION 7 FOR FIRESTOPPING REQUIREMENTS.



1 BUILDING 57 - PAGING SPEAKER FLOOR PLAN - FIRST FLOOR 1/8" = 1'-0"

CONSULTANT **DUNHAM ASSOCIATES (0419950-001-00)** DUNHAM DUNHAM 50 South Sixth Street / Suite 1100 Minneapolis, Minnesota 55402-1540 PHONE 612.465.7550 FAX 612.465.7551 WEB dunhameng.com Revisions:

VA FORM 08 - 6231

mechanical + electrical consulting engineering

ARCHITECT/ENGINEER OF RECORD ANDERSON | Anderson Engineering of Minnesota, LLC 13605 1st Avenue North ENVIRONMENTAL SERVICES • LANDSCAPE ARCHITECTURE | www.ae-mn.com AE PROJECT NUMBER: Project Number

STAMP I hereby certify that this plan, specification, or report was prepared by me or under my direct supervision and that I am a duly Licensed Professional Engineer under the Laws of the state of Minnesota.

Signature

Minnesota

Signature Plymouth, MN 55441 763-412-4000 (o) 763-412-4090 (f) Name Chris M. Pilliod, P.E. Date __1/24/19 Registration Number 50826

				BUILDIN DEMOLI
APPROVED: GEMS COORDINATOR	DATE:	APPROVED: PATIENT SAFETY	DATE:	FLOOR APPROVED: AS
APPROVED: PROJECTS SECTION MANAGER	DATE:	APPROVED: CHIEF OF POLICE	DATE:	APPROVED: CH
APPROVED: DIRECTOR FMS	DATE:	APPROVED: SAFETY MANAGER	DATE:	APPROVED: HE

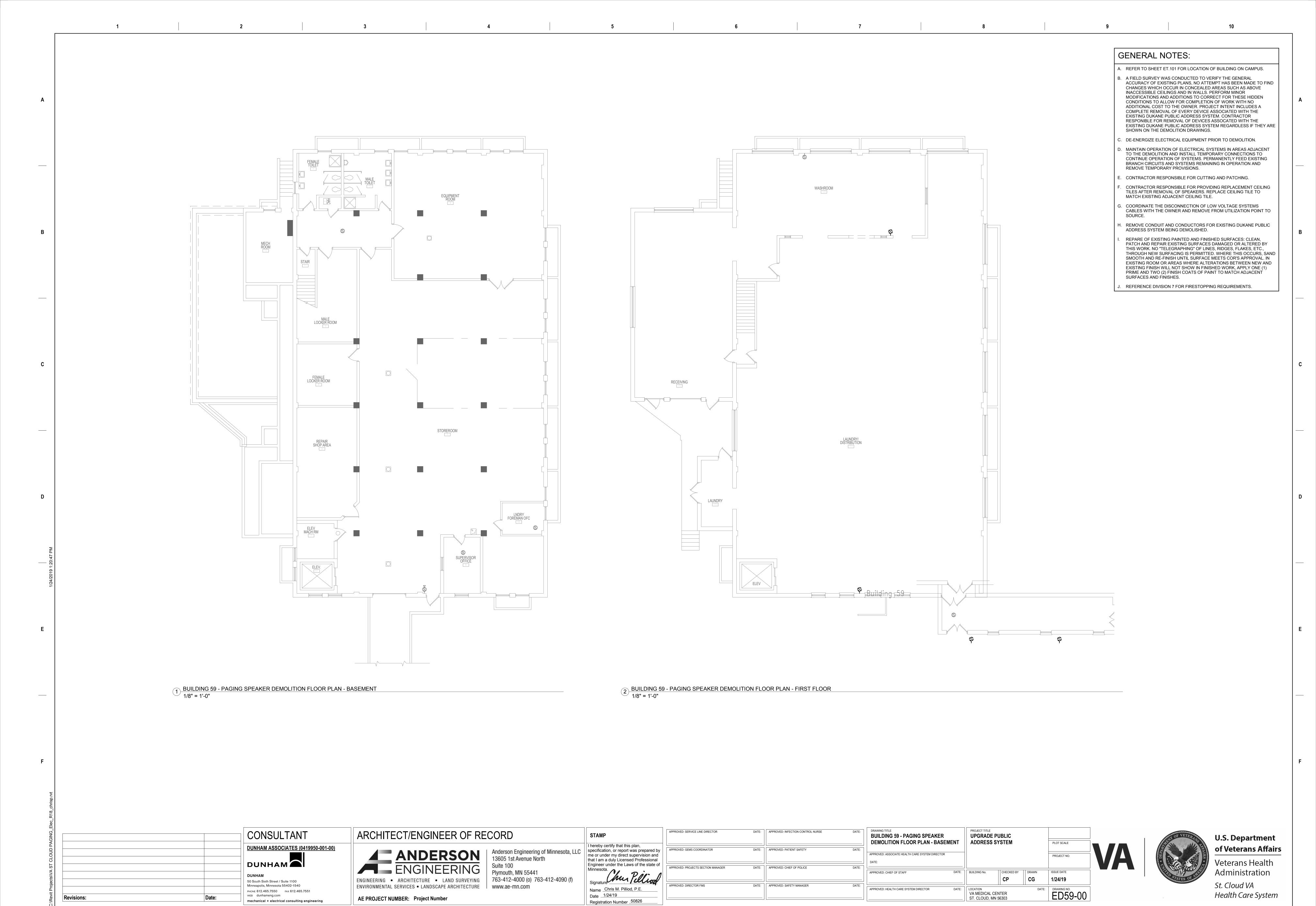
DATE: APPROVED: INFECTION CONTROL NURSE

APPROVED: SERVICE LINE DIRECTOR

UPGRADE PUBLIC ADDRESS SYSTEM LITION FLOOR PLAN - FIRST PLOT SCALE : ASSOCIATE HEALTH CARE SYSTEM DIRECTOR DATE: BUILDING No. : CHIEF OF STAFF CHECKED BY DRAWN 1/24/19 СР CG : HEALTH CARE SYSTEM DIRECTOR DATE: LOCATION VA MEDICAL CENTER ST. CLOUD, MN 56303

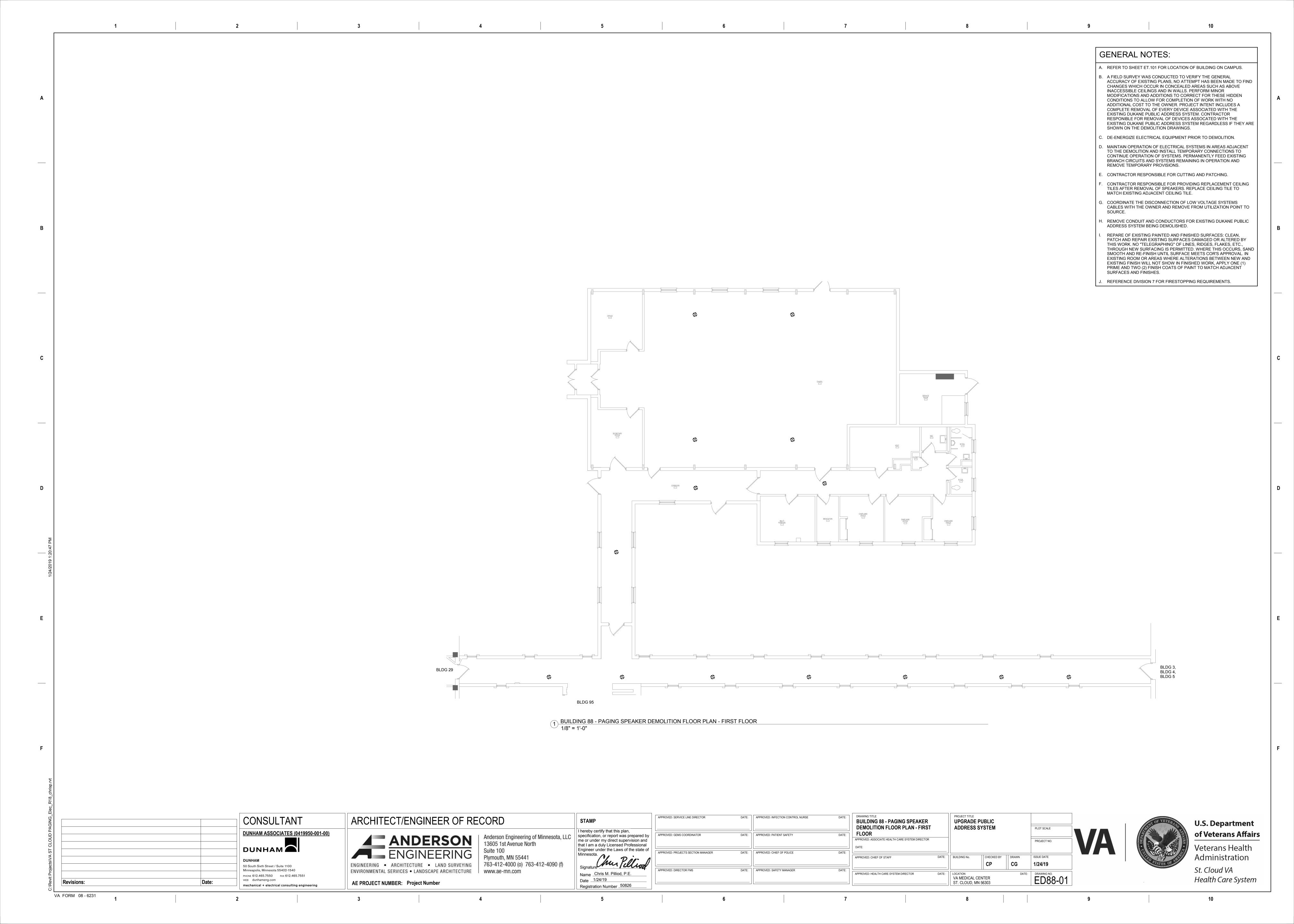


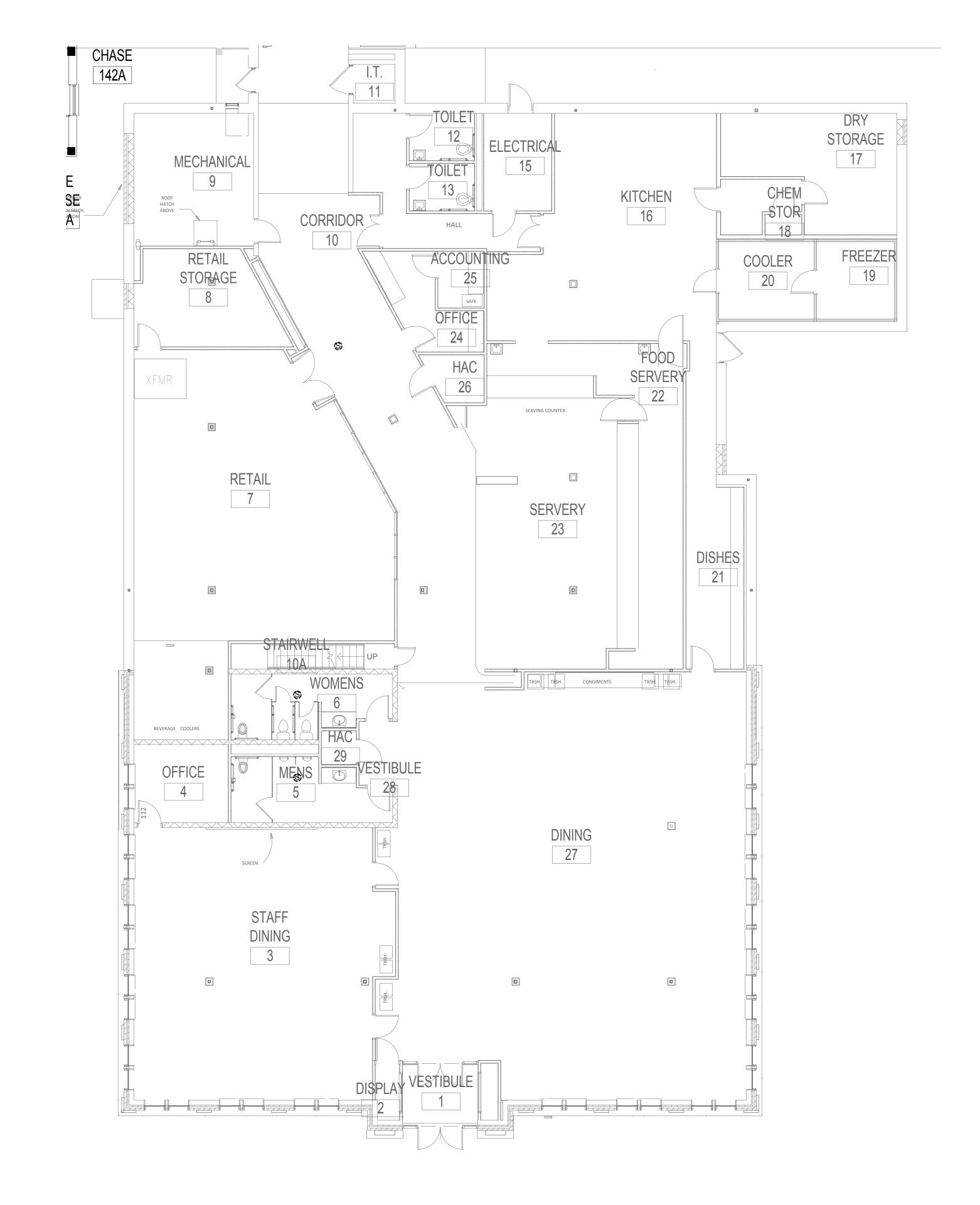




VA FORM 08 - 6231

10





BUILDING 95 - PAGING SPEAKER DEMOLITION FLOOR PLAN - FIRST FLOOR

ARCHITECT/ENGINEER OF RECORD CONSULTANT **DUNHAM ASSOCIATES (0419950-001-00)** DUNHAM DUNHAM 50 South Sixth Street / Suite 1100 Minneapolis, Minnesota 55402-1540 PHONE 612.465.7550 FAX 612.465.7551

Revisions:

VA FORM 08 - 6231

WEB dunhameng.com

mechanical + electrical consulting engineering

ANDERSON | Anderson Engineering of Minnesota, LLC 13605 1st Avenue North Plymouth, MN 55441 763-412-4000 (o) 763-412-4090 (f) ENVIRONMENTAL SERVICES • LANDSCAPE ARCHITECTURE | www.ae-mn.com

AE PROJECT NUMBER: Project Number

APPROVED: SERVICE LINE DIRECTOR STAMP I hereby certify that this plan, specification, or report was prepared by me or under my direct supervision and that I am a duly Licensed Professional Engineer under the Laws of the state of Minnesota.

Signature

Minnesota

Signature Name Chris M. Pilliod, P.E. Date __1/24/19 Registration Number 50826

				DEMO
APPROVED: GEMS COORDINATOR	DATE:	APPROVED: PATIENT SAFETY	DATE:	FLOOF
				APPROVED:
				DATE:
APPROVED: PROJECTS SECTION MANAGER	DATE:	APPROVED: CHIEF OF POLICE	DATE:	
				APPROVED:
APPROVED DIDECTOR FMO	DATE:]	ADDDOVED, OAFETY MANAGED	DATE	
APPROVED: DIRECTOR FMS	DATE:	APPROVED: SAFETY MANAGER	DATE:	APPROVED:

DATE: APPROVED: INFECTION CONTROL NURSE

APPROVED: HEALTH CARE SYSTEM DIRECTOR	DATE:	LOCATION VA MEDICAL CEN	NTER	DATE:	DRAWING NO.
APPROVED: CHIEF OF STAFF	DATE:	BUILDING No.	CP CHECKED BY	CG	1/24/19
DATE:					PROJECT NO.
BUILDING 95 - PAGING SPEAKER DEMOLITION FLOOR PLAN - FIRST FLOOR APPROVED: ASSOCIATE HEALTH CARE SYSTEM DIRECTOR		UPGRADE PU ADDRESS SY	_		PLOT SCALE





GENERAL NOTES:

A. REFER TO SHEET ET.101 FOR LOCATION OF BUILDING ON CAMPUS.

ACCURACY OF EXISTING PLANS, NO ATTEMPT HAS BEEN MADE TO FIND CHANGES WHICH OCCUR IN CONCEALED AREAS SUCH AS ABOVE

EXISTING DUKANE PUBLIC ADDRESS SYSTEM REGARDLESS IF THEY ARE

MODIFICATIONS AND ADDITIONS TO CORRECT FOR THESE HIDDEN CONDITIONS TO ALLOW FOR COMPLETION OF WORK WITH NO ADDITIONAL COST TO THE OWNER. PROJECT INTENT INCLUDES A COMPLETE REMOVAL OF EVERY DEVICE ASSOCIATED WITH THE EXISTING DUKANE PUBLIC ADDRESS SYSTEM. CONTRACTOR RESPONIBLE FOR REMOVAL OF DEVICES ASSOCATED WITH THE

. DE-ENERGIZE ELECTRICAL EQUIPMENT PRIOR TO DEMOLITION.

CONTRACTOR RESPONSIBLE FOR CUTTING AND PATCHING.

. MAINTAIN OPERATION OF ELECTRICAL SYSTEMS IN AREAS ADJACENT TO THE DEMOLITION AND INSTALL TEMPORARY CONNECTIONS TO CONTINUE OPERATION OF SYSTEMS. PERMANENTLY FEED EXISTING BRANCH CIRCUITS AND SYSTEMS REMAINING IN OPERATION AND

CONTRACTOR RESPONSIBLE FOR PROVIDING REPLACEMENT CEILING TILES AFTER REMOVAL OF SPEAKERS. REPLACE CEILING TILE TO

CABLES WITH THE OWNER AND REMOVE FROM UTILIZATION POINT TO

. REMOVE CONDUIT AND CONDUCTORS FOR EXISTING DUKANE PUBLIC

REPARE OF EXISTING PAINTED AND FINISHED SURFACES: CLEAN, PATCH AND REPAIR EXISTING SURFACES DAMAGED OR ALTERED BY THIS WORK. NO "TELEGRAPHING" OF LINES, RIDGES, FLAKES, ETC., THROUGH NEW SURFACING IS PERMITTED. WHERE THIS OCCURS, SAND SMOOTH AND RE-FINISH UNTIL SURFACE MEETS COR'S APPROVAL. IN EXISTING ROOM OR AREAS WHERE ALTERATIONS BETWEEN NEW AND EXISTING FINISH WILL NOT SHOW IN FINISHED WORK, APPLY ONE (1) PRIME AND TWO (2) FINISH COATS OF PAINT TO MATCH ADJACENT

REFERENCE DIVISION 7 FOR FIRESTOPPING REQUIREMENTS.

6. COORDINATE THE DISCONNECTION OF LOW VOLTAGE SYSTEMS

B. A FIELD SURVEY WAS CONDUCTED TO VERIFY THE GENERAL

INACCESSIBLE CEILINGS AND IN WALLS. PERFORM MINOR

SHOWN ON THE DEMOLITION DRAWINGS.

REMOVE TEMPORARY PROVISIONS.

MATCH EXISTING ADJACENT CEILING TILE.

ADDRESS SYSTEM BEING DEMOLISHED.

SURFACES AND FINISHES.

U.S. Department of Veterans Affairs Veterans Health Administration St. Cloud VA

Health Care System

STORAGE STORAGE 105 KITCHEN ACTIVITIES ROOM 101 GARAGE 106

1 BUILDING 96 - PAGING SPEAKER DEMOLITION FLOOR PLAN - FIRST FLOOR 1/8" = 1'-0"

DATE: APPROVED: INFECTION CONTROL NURSE UPGRADE PUBLIC BUILDING 96 - PAGING SPEAKER ADDRESS SYSTEM DEMOLITION FLOOR PLAN - FIRST PLOT SCALE FLOOR DATE: APPROVED: PATIENT SAFETY APPROVED: ASSOCIATE HEALTH CARE SYSTEM DIRECTOR DATE: APPROVED: CHIEF OF POLICE DATE: BUILDING No. CHECKED BY DRAWN APPROVED: CHIEF OF STAFF СР CG





GENERAL NOTES:

A. REFER TO SHEET ET.101 FOR LOCATION OF BUILDING ON CAMPUS.

MODIFICATIONS AND ADDITIONS TO CORRECT FOR THESE HIDDEN CONDITIONS TO ALLOW FOR COMPLETION OF WORK WITH NO ADDITIONAL COST TO THE OWNER. PROJECT INTENT INCLUDES A COMPLETE REMOVAL OF EVERY DEVICE ASSOCIATED WITH THE EXISTING DUKANE PUBLIC ADDRESS SYSTEM. CONTRACTOR RESPONIBLE FOR REMOVAL OF DEVICES ASSOCATED WITH THE

ACCURACY OF EXISTING PLANS, NO ATTEMPT HAS BEEN MADE TO FIND CHANGES WHICH OCCUR IN CONCEALED AREAS SUCH AS ABOVE

EXISTING DUKANE PUBLIC ADDRESS SYSTEM REGARDLESS IF THEY ARE

B. A FIELD SURVEY WAS CONDUCTED TO VERIFY THE GENERAL

INACCESSIBLE CEILINGS AND IN WALLS. PERFORM MINOR

C. DE-ENERGIZE ELECTRICAL EQUIPMENT PRIOR TO DEMOLITION.

E. CONTRACTOR RESPONSIBLE FOR CUTTING AND PATCHING.

. MAINTAIN OPERATION OF ELECTRICAL SYSTEMS IN AREAS ADJACENT TO THE DEMOLITION AND INSTALL TEMPORARY CONNECTIONS TO CONTINUE OPERATION OF SYSTEMS. PERMANENTLY FEED EXISTING BRANCH CIRCUITS AND SYSTEMS REMAINING IN OPERATION AND

CONTRACTOR RESPONSIBLE FOR PROVIDING REPLACEMENT CEILING TILES AFTER REMOVAL OF SPEAKERS. REPLACE CEILING TILE TO

CABLES WITH THE OWNER AND REMOVE FROM UTILIZATION POINT TO

. REMOVE CONDUIT AND CONDUCTORS FOR EXISTING DUKANE PUBLIC

REPARE OF EXISTING PAINTED AND FINISHED SURFACES: CLEAN, PATCH AND REPAIR EXISTING SURFACES DAMAGED OR ALTERED BY THIS WORK. NO "TELEGRAPHING" OF LINES, RIDGES, FLAKES, ETC., THROUGH NEW SURFACING IS PERMITTED. WHERE THIS OCCURS, SAND SMOOTH AND RE-FINISH UNTIL SURFACE MEETS COR'S APPROVAL. IN EXISTING ROOM OR AREAS WHERE ALTERATIONS BETWEEN NEW AND EXISTING FINISH WILL NOT SHOW IN FINISHED WORK, APPLY ONE (1) PRIME AND TWO (2) FINISH COATS OF PAINT TO MATCH ADJACENT

REFERENCE DIVISION 7 FOR FIRESTOPPING REQUIREMENTS.

G. COORDINATE THE DISCONNECTION OF LOW VOLTAGE SYSTEMS

SHOWN ON THE DEMOLITION DRAWINGS.

REMOVE TEMPORARY PROVISIONS.

MATCH EXISTING ADJACENT CEILING TILE.

ADDRESS SYSTEM BEING DEMOLISHED.

SURFACES AND FINISHES.

U.S. Department of Veterans Affairs Veterans Health Administration St. Cloud VA Health Care System

WEB dunhameng.com Revisions: mechanical + electrical consulting engineering VA FORM 08 - 6231

CONSULTANT

DUNHAM

50 South Sixth Street / Suite 1100

Minneapolis, Minnesota 55402-1540

PHONE 612.465.7550 FAX 612.465.7551

DUNHAM

DUNHAM ASSOCIATES (0419950-001-00)

ARCHITECT/ENGINEER OF RECORD ANDERSON | Anderson Engineering of Minnesota, LLC 13605 1st Avenue North

AE PROJECT NUMBER: Project Number

Plymouth, MN 55441 763-412-4000 (o) 763-412-4090 (f) ENVIRONMENTAL SERVICES • LANDSCAPE ARCHITECTURE | www.ae-mn.com

I hereby certify that this plan, specification, or report was prepared by me or under my direct supervision and that I am a duly Licensed Professional Engineer under the Laws of the state of Minnesota.

Signature

Minder the Laws of the state of th Name Chris M. Pilliod, P.E. Date __1/24/19 Registration Number 50826

STAMP

APPROVED: PROJECTS SECTION MANAGER APPROVED: DIRECTOR FMS

APPROVED: SERVICE LINE DIRECTOR

APPROVED: GEMS COORDINATOR

DATE: APPROVED: SAFETY MANAGER

APPROVED: HEALTH CARE SYSTEM DIRECTOR

DATE: LOCATION VA MEDICAL CENTER ST. CLOUD, MN 56303

1/24/19 ED96-01

1 BUILDING 108 - PAGING SPEAKER DEMOLITION FLOOR PLAN - FIRST FLOOR

GENERAL NOTES:

A. REFER TO SHEET ET.101 FOR LOCATION OF BUILDING ON CAMPUS.

B. A FIELD SURVEY WAS CONDUCTED TO VERIFY THE GENERAL ACCURACY OF EXISTING PLANS, NO ATTEMPT HAS BEEN MADE TO FIND CHANGES WHICH OCCUR IN CONCEALED AREAS SUCH AS ABOVE INACCESSIBLE CEILINGS AND IN WALLS. PERFORM MINOR MODIFICATIONS AND ADDITIONS TO CORRECT FOR THESE HIDDEN CONDITIONS TO ALLOW FOR COMPLETION OF WORK WITH NO ADDITIONAL COST TO THE OWNER. PROJECT INTENT INCLUDES A COMPLETE REMOVAL OF EVERY DEVICE ASSOCIATED WITH THE EXISTING DUKANE PUBLIC ADDRESS SYSTEM. CONTRACTOR RESPONIBLE FOR REMOVAL OF DEVICES ASSOCATED WITH THE EXISTING DUKANE PUBLIC ADDRESS SYSTEM REGARDLESS IF THEY ARE SHOWN ON THE DEMOLITION DRAWINGS.

. DE-ENERGIZE ELECTRICAL EQUIPMENT PRIOR TO DEMOLITION.

. MAINTAIN OPERATION OF ELECTRICAL SYSTEMS IN AREAS ADJACENT TO THE DEMOLITION AND INSTALL TEMPORARY CONNECTIONS TO CONTINUE OPERATION OF SYSTEMS. PERMANENTLY FEED EXISTING BRANCH CIRCUITS AND SYSTEMS REMAINING IN OPERATION AND REMOVE TEMPORARY PROVISIONS.

E. CONTRACTOR RESPONSIBLE FOR CUTTING AND PATCHING.

CONTRACTOR RESPONSIBLE FOR PROVIDING REPLACEMENT CEILING TILES AFTER REMOVAL OF SPEAKERS. REPLACE CEILING TILE TO MATCH EXISTING ADJACENT CEILING TILE.

CABLES WITH THE OWNER AND REMOVE FROM UTILIZATION POINT TO

G. COORDINATE THE DISCONNECTION OF LOW VOLTAGE SYSTEMS

. REMOVE CONDUIT AND CONDUCTORS FOR EXISTING DUKANE PUBLIC ADDRESS SYSTEM BEING DEMOLISHED.

REPARE OF EXISTING PAINTED AND FINISHED SURFACES: CLEAN, PATCH AND REPAIR EXISTING SURFACES DAMAGED OR ALTERED BY THIS WORK. NO "TELEGRAPHING" OF LINES, RIDGES, FLAKES, ETC., THROUGH NEW SURFACING IS PERMITTED. WHERE THIS OCCURS, SAND SMOOTH AND RE-FINISH UNTIL SURFACE MEETS COR'S APPROVAL. IN EXISTING ROOM OR AREAS WHERE ALTERATIONS BETWEEN NEW AND EXISTING FINISH WILL NOT SHOW IN FINISHED WORK, APPLY ONE (1) PRIME AND TWO (2) FINISH COATS OF PAINT TO MATCH ADJACENT SURFACES AND FINISHES.

REFERENCE DIVISION 7 FOR FIRESTOPPING REQUIREMENTS.

KEY NOTES:

1 DEMOLISH PAGING ADDRESS SYSTEM CAMPUS HEADEND EQUIPMENT AND ASSOCIATED CABLING AND CONNECTIVITY REMOVE 120VAC BACK TO SOURCE. REMOVE AND RETURN HEADEND ELECTRONICS, AMPLIFIERS AND VO EQUIPMENT TO OWNER. COORDINATE WITH OWNER TO CONFIRM ITEMS TO BE SALVAGED.

PA SYSTEM HEAD END IN BUILDING 108 HAS ALREADY BEEN DEMOLISHED EXISTING PA SPEAKER CIRCUITS HAVE BEEN EXTENDED FROM BUILDING 108 TO THE NEW PA HEAD END IN THE BUILDING 4 DATA CENTER. AFTER THE EXISTING PA SPEAKER CIRCUITS HAVE BEEN DISCONNECTED FROM THE PA HEAD END, THE CONTRACTOR SHALL DEMOLISH THESE EXTENDED CIRCUITS BETWEEN BUILDING 108 AND BUILDING 4.

DUNHAM 50 South Sixth Street / Suite 1100 Minneapolis, Minnesota 55402-1540 PHONE 612.465.7550 FAX 612.465.7551 WEB dunhameng.com Revisions: mechanical + electrical consulting engineering

VA FORM 08 - 6231

CONSULTANT **DUNHAM ASSOCIATES (0419950-001-00)** DUNHAM

ENVIRONMENTAL SERVICES • LANDSCAPE ARCHITECTURE | www.ae-mn.com AE PROJECT NUMBER: Project Number

ARCHITECT/ENGINEER OF RECORD ANDERSON Anderson Engineering of Minnesota, LLC 13605 1st Avenue North Plymouth, MN 55441 763-412-4000 (o) 763-412-4090 (f)

STAMP I hereby certify that this plan, specification, or report was prepared by me or under my direct supervision and that I am a duly Licensed Professional Engineer under the Laws of the state of Minnesota.

Signature

Minnesota

Signature Name Chris M. Pilliod, P.E. Registration Number 50826

APPROVED: SERVICE LINE DIRECTOR

FLOOR APPROVED: GEMS COORDINATOR DATE: APPROVED: PATIENT SAFETY APPROVED: PROJECTS SECTION MANAGER DATE: APPROVED: CHIEF OF POLICE APPROVED: DIRECTOR FMS DATE: APPROVED: SAFETY MANAGER

DATE: APPROVED: INFECTION CONTROL NURSE

UPGRADE PUBLIC **BUILDING 108 - PAGING SPEAKER** ADDRESS SYSTEM DEMOLITION FLOOR PLAN - FIRST PLOT SCALE APPROVED: ASSOCIATE HEALTH CARE SYSTEM DIRECTOR DATE: BUILDING No. CHECKED BY DRAWN APPROVED: CHIEF OF STAFF СР CG 1/24/19 DRAWING NO. ED108-01 APPROVED: HEALTH CARE SYSTEM DIRECTOR DATE: LOCATION VA MEDICAL CENTER ST. CLOUD, MN 56303





U.S. Department of Veterans Affairs Veterans Health Administration St. Cloud VA

Health Care System

1) BUILDING 109 - PAGING SPEAKER DEMOLITION FLOOR PLAN - FIRST FLOOR 1/8" = 1'-0"

GENERAL NOTES:

A. REFER TO SHEET ET.101 FOR LOCATION OF BUILDING ON CAMPUS. B. A FIELD SURVEY WAS CONDUCTED TO VERIFY THE GENERAL ACCURACY OF EXISTING PLANS, NO ATTEMPT HAS BEEN MADE TO FIND CHANGES WHICH OCCUR IN CONCEALED AREAS SUCH AS ABOVE INACCESSIBLE CEILINGS AND IN WALLS. PERFORM MINOR MODIFICATIONS AND ADDITIONS TO CORRECT FOR THESE HIDDEN CONDITIONS TO ALLOW FOR COMPLETION OF WORK WITH NO ADDITIONAL COST TO THE OWNER. PROJECT INTENT INCLUDES A

> EXISTING DUKANE PUBLIC ADDRESS SYSTEM REGARDLESS IF THEY ARE SHOWN ON THE DEMOLITION DRAWINGS.

C. DE-ENERGIZE ELECTRICAL EQUIPMENT PRIOR TO DEMOLITION.

COMPLETE REMOVAL OF EVERY DEVICE ASSOCIATED WITH THE EXISTING DUKANE PUBLIC ADDRESS SYSTEM. CONTRACTOR RESPONIBLE FOR REMOVAL OF DEVICES ASSOCATED WITH THE

. MAINTAIN OPERATION OF ELECTRICAL SYSTEMS IN AREAS ADJACENT TO THE DEMOLITION AND INSTALL TEMPORARY CONNECTIONS TO CONTINUE OPERATION OF SYSTEMS. PERMANENTLY FEED EXISTING BRANCH CIRCUITS AND SYSTEMS REMAINING IN OPERATION AND REMOVE TEMPORARY PROVISIONS.

E. CONTRACTOR RESPONSIBLE FOR CUTTING AND PATCHING.

CONTRACTOR RESPONSIBLE FOR PROVIDING REPLACEMENT CEILING TILES AFTER REMOVAL OF SPEAKERS. REPLACE CEILING TILE TO MATCH EXISTING ADJACENT CEILING TILE.

CABLES WITH THE OWNER AND REMOVE FROM UTILIZATION POINT TO

G. COORDINATE THE DISCONNECTION OF LOW VOLTAGE SYSTEMS

. REMOVE CONDUIT AND CONDUCTORS FOR EXISTING DUKANE PUBLIC ADDRESS SYSTEM BEING DEMOLISHED.

REPARE OF EXISTING PAINTED AND FINISHED SURFACES: CLEAN, PATCH AND REPAIR EXISTING SURFACES DAMAGED OR ALTERED BY THIS WORK. NO "TELEGRAPHING" OF LINES, RIDGES, FLAKES, ETC., THROUGH NEW SURFACING IS PERMITTED. WHERE THIS OCCURS, SAND SMOOTH AND RE-FINISH UNTIL SURFACE MEETS COR'S APPROVAL. IN EXISTING ROOM OR AREAS WHERE ALTERATIONS BETWEEN NEW AND EXISTING FINISH WILL NOT SHOW IN FINISHED WORK, APPLY ONE (1) PRIME AND TWO (2) FINISH COATS OF PAINT TO MATCH ADJACENT SURFACES AND FINISHES.

REFERENCE DIVISION 7 FOR FIRESTOPPING REQUIREMENTS.



U.S. Department of Veterans Affairs Veterans Health Administration St. Cloud VA Health Care System

Revisions:

ARCHITECT/ENGINEER OF RECORD ANDERSON | Anderson Engineering of Minnesota, LLC 13605 1st Avenue North

AE PROJECT NUMBER: Project Number

CONSULTANT

DUNHAM

50 South Sixth Street / Suite 1100

WEB dunhameng.com

Minneapolis, Minnesota 55402-1540

PHONE 612.465.7550 FAX 612.465.7551

mechanical + electrical consulting engineering

DUNHAM

DUNHAM ASSOCIATES (0419950-001-00)

Plymouth, MN 55441 763-412-4000 (o) 763-412-4090 (f) ENVIRONMENTAL SERVICES • LANDSCAPE ARCHITECTURE | www.ae-mn.com

I hereby certify that this plan, specification, or report was prepared by me or under my direct supervision and that I am a duly Licensed Professional Engineer under the Laws of the state of Minnesota.

Signature

Minder the Laws of the state of Minnesota. Name Chris M. Pilliod, P.E. Date __1/24/19 Registration Number 50826

STAMP

FLOOR APPROVED: GEMS COORDINATOR DATE: APPROVED: PATIENT SAFETY APPROVED: ASSOCIATE HEALTH CARE SYSTEM DIRECTOR APPROVED: PROJECTS SECTION MANAGER DATE: APPROVED: CHIEF OF POLICE APPROVED: DIRECTOR FMS DATE: APPROVED: SAFETY MANAGER

DATE: APPROVED: INFECTION CONTROL NURSE

DATE: BUILDING No. CHECKED BY DRAWN APPROVED: CHIEF OF STAFF 1/24/19 СР CG DATE: DRAWING NO. ED109-01 APPROVED: HEALTH CARE SYSTEM DIRECTOR DATE: LOCATION VA MEDICAL CENTER ST. CLOUD, MN 56303

BUILDING 109 - PAGING SPEAKER

DEMOLITION FLOOR PLAN - FIRST

UPGRADE PUBLIC

ADDRESS SYSTEM

VA FORM 08 - 6231

APPROVED: SERVICE LINE DIRECTOR

PLOT SCALE



A. REFER TO SHEET ET.101 FOR LOCATION OF BUILDING ON CAMPUS. B. A FIELD SURVEY WAS CONDUCTED TO VERIFY THE GENERAL ACCURACY OF EXISTING PLANS, NO ATTEMPT HAS BEEN MADE TO FIND CHANGES WHICH OCCUR IN CONCEALED AREAS SUCH AS ABOVE INACCESSIBLE CEILINGS AND IN WALLS. PERFORM MINOR MODIFICATIONS AND ADDITIONS TO CORRECT FOR THESE HIDDEN CONDITIONS TO ALLOW FOR COMPLETION OF WORK WITH NO ADDITIONAL COST TO THE OWNER. PROJECT INTENT INCLUDES A COMPLETE REMOVAL OF EVERY DEVICE ASSOCIATED WITH THE

. DE-ENERGIZE ELECTRICAL EQUIPMENT PRIOR TO DEMOLITION.

SHOWN ON THE DEMOLITION DRAWINGS.

MATCH EXISTING ADJACENT CEILING TILE.

EXISTING DUKANE PUBLIC ADDRESS SYSTEM. CONTRACTOR RESPONIBLE FOR REMOVAL OF DEVICES ASSOCATED WITH THE

EXISTING DUKANE PUBLIC ADDRESS SYSTEM REGARDLESS IF THEY ARE

MAINTAIN OPERATION OF ELECTRICAL SYSTEMS IN AREAS ADJACENT TO THE DEMOLITION AND INSTALL TEMPORARY CONNECTIONS TO CONTINUE OPERATION OF SYSTEMS. PERMANENTLY FEED EXISTING BRANCH CIRCUITS AND SYSTEMS REMAINING IN OPERATION AND REMOVE TEMPORARY PROVISIONS.

. CONTRACTOR RESPONSIBLE FOR CUTTING AND PATCHING. CONTRACTOR RESPONSIBLE FOR PROVIDING REPLACEMENT CEILING TILES AFTER REMOVAL OF SPEAKERS. REPLACE CEILING TILE TO

6. COORDINATE THE DISCONNECTION OF LOW VOLTAGE SYSTEMS CABLES WITH THE OWNER AND REMOVE FROM UTILIZATION POINT TO

. REMOVE CONDUIT AND CONDUCTORS FOR EXISTING DUKANE PUBLIC ADDRESS SYSTEM BEING DEMOLISHED.

REPARE OF EXISTING PAINTED AND FINISHED SURFACES: CLEAN, PATCH AND REPAIR EXISTING SURFACES DAMAGED OR ALTERED BY THIS WORK. NO "TELEGRAPHING" OF LINES, RIDGES, FLAKES, ETC., THROUGH NEW SURFACING IS PERMITTED. WHERE THIS OCCURS, SAND SMOOTH AND RE-FINISH UNTIL SURFACE MEETS COR'S APPROVAL. IN EXISTING ROOM OR AREAS WHERE ALTERATIONS BETWEEN NEW AND EXISTING FINISH WILL NOT SHOW IN FINISHED WORK, APPLY ONE (1) PRIME AND TWO (2) FINISH COATS OF PAINT TO MATCH ADJACENT SURFACES AND FINISHES.

REFERENCE DIVISION 7 FOR FIRESTOPPING REQUIREMENTS.



PLOT SCALE

1/24/19



U.S. Department of Veterans Affairs Veterans Health Administration St. Cloud VA Health Care System

DUNHAM 50 South Sixth Street / Suite 1100 Minneapolis, Minnesota 55402-1540 PHONE 612.465.7550 FAX 612.465.7551 WEB dunhameng.com Revisions: mechanical + electrical consulting engineering

VA FORM 08 - 6231

CONSULTANT

DUNHAM

DUNHAM ASSOCIATES (0419950-001-00)

ARCHITECT/ENGINEER OF RECORD

AE PROJECT NUMBER: Project Number

Anderson Engineering of Minnesota, LLC 13605 1st Avenue North Plymouth, MN 55441 763-412-4000 (o) 763-412-4090 (f) ENVIRONMENTAL SERVICES • LANDSCAPE ARCHITECTURE www.ae-mn.com

I hereby certify that this plan, specification, or report was prepared by me or under my direct supervision and that I am a duly Licensed Professional Engineer under the Laws of the state of Minnesota.

Signature

Minder the Laws of the state of th Name Chris M. Pilliod, P.E Registration Number 50826

STAMP

APPROVED: SERVICE LINE DIRECTOR

FLOOR APPROVED: GEMS COORDINATOR DATE: APPROVED: PATIENT SAFETY APPROVED: ASSOCIATE HEALTH CARE SYSTEM DIRECTOR APPROVED: PROJECTS SECTION MANAGER DATE: APPROVED: CHIEF OF POLICE APPROVED: DIRECTOR FMS DATE: APPROVED: SAFETY MANAGER

DATE: APPROVED: INFECTION CONTROL NURSE

APPROVED: CHIEF OF STAFF

DATE: BUILDING No. CHECKED BY DRAWN APPROVED: HEALTH CARE SYSTEM DIRECTOR DATE: LOCATION

BUILDING 111 - PAGING SPEAKER

DEMOLITION FLOOR PLAN - FIRST


СР VA MEDICAL CENTER ST. CLOUD, MN 56303

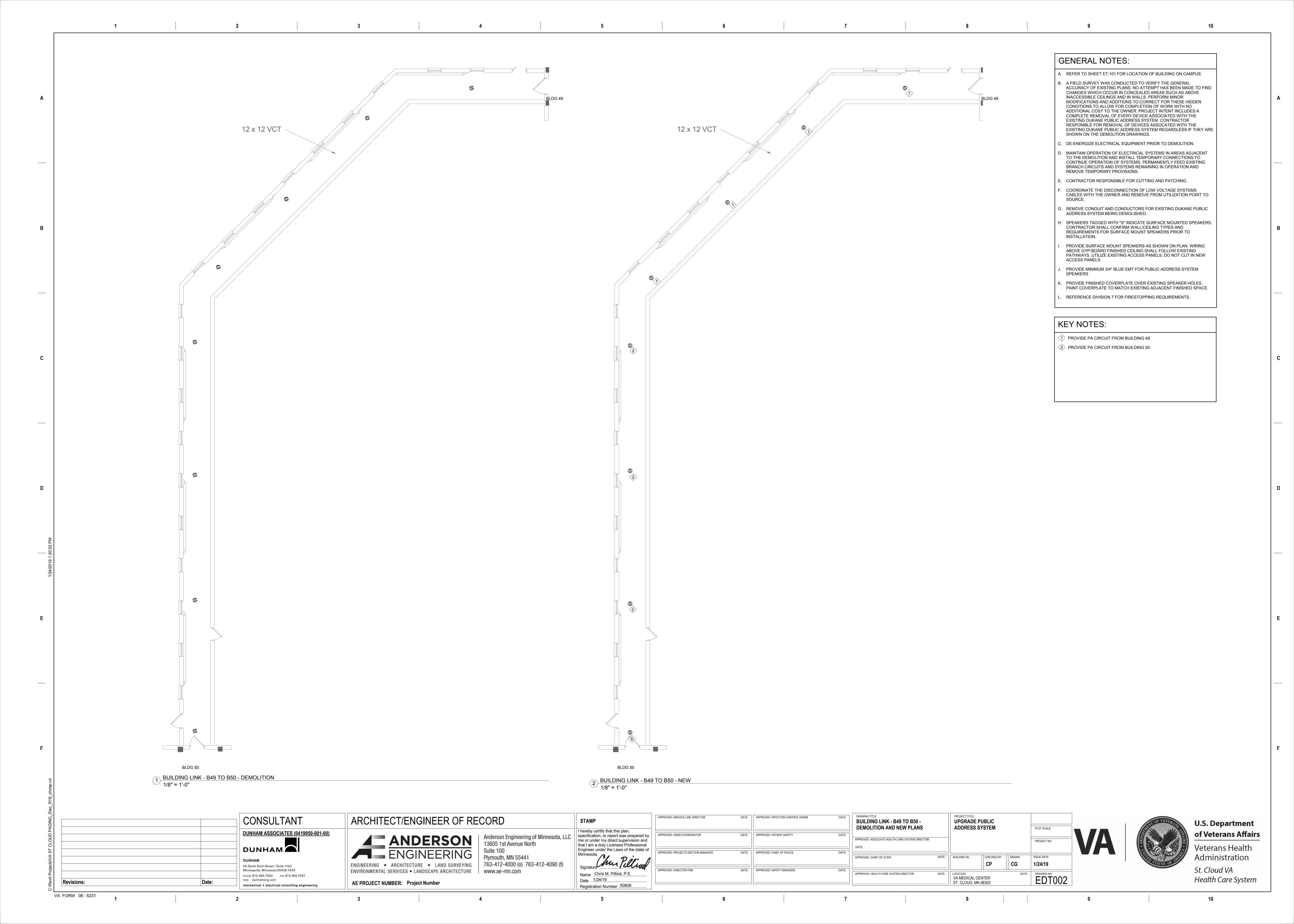
DATE: DRAWING NO. ED111-01

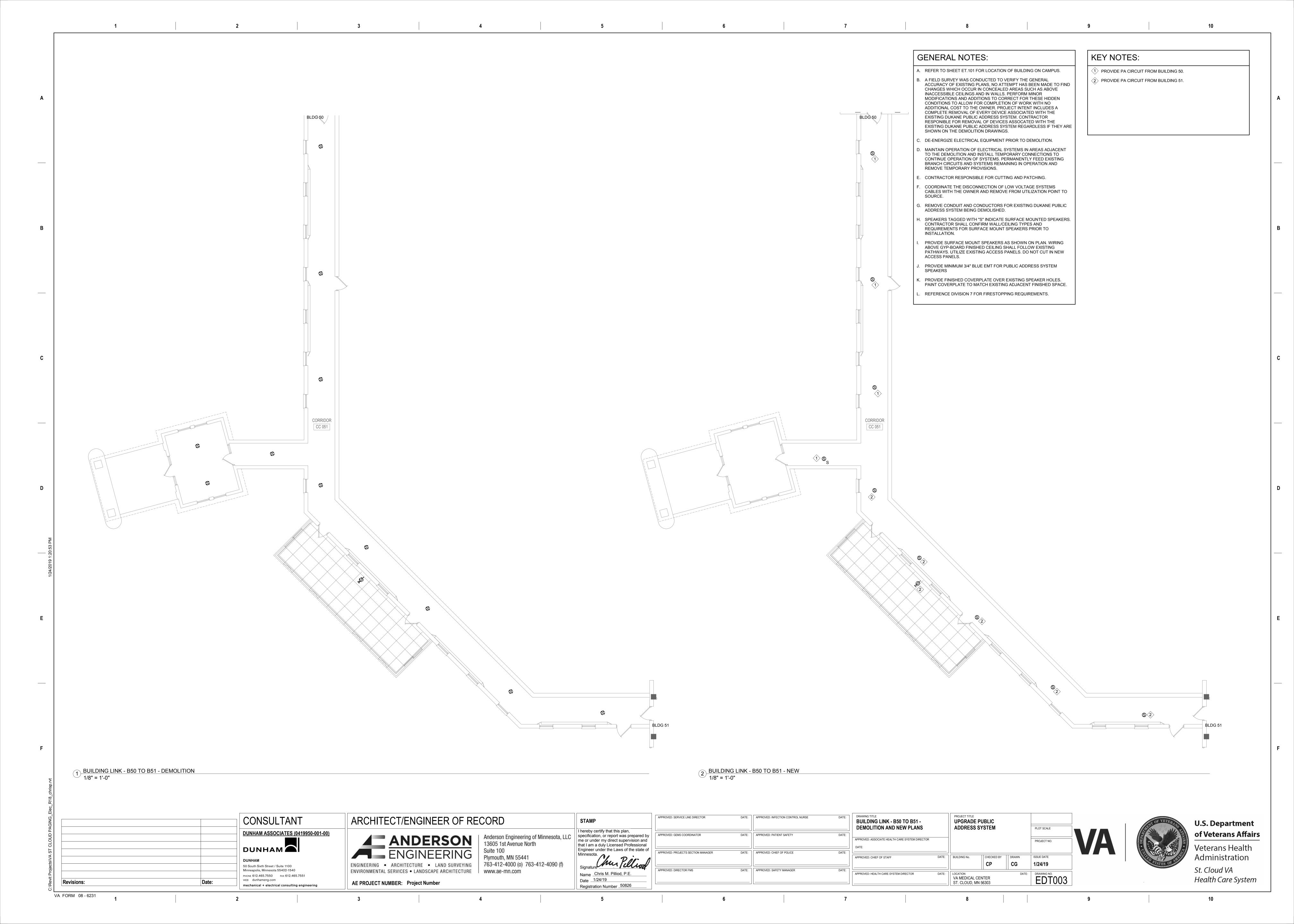
CG


UPGRADE PUBLIC

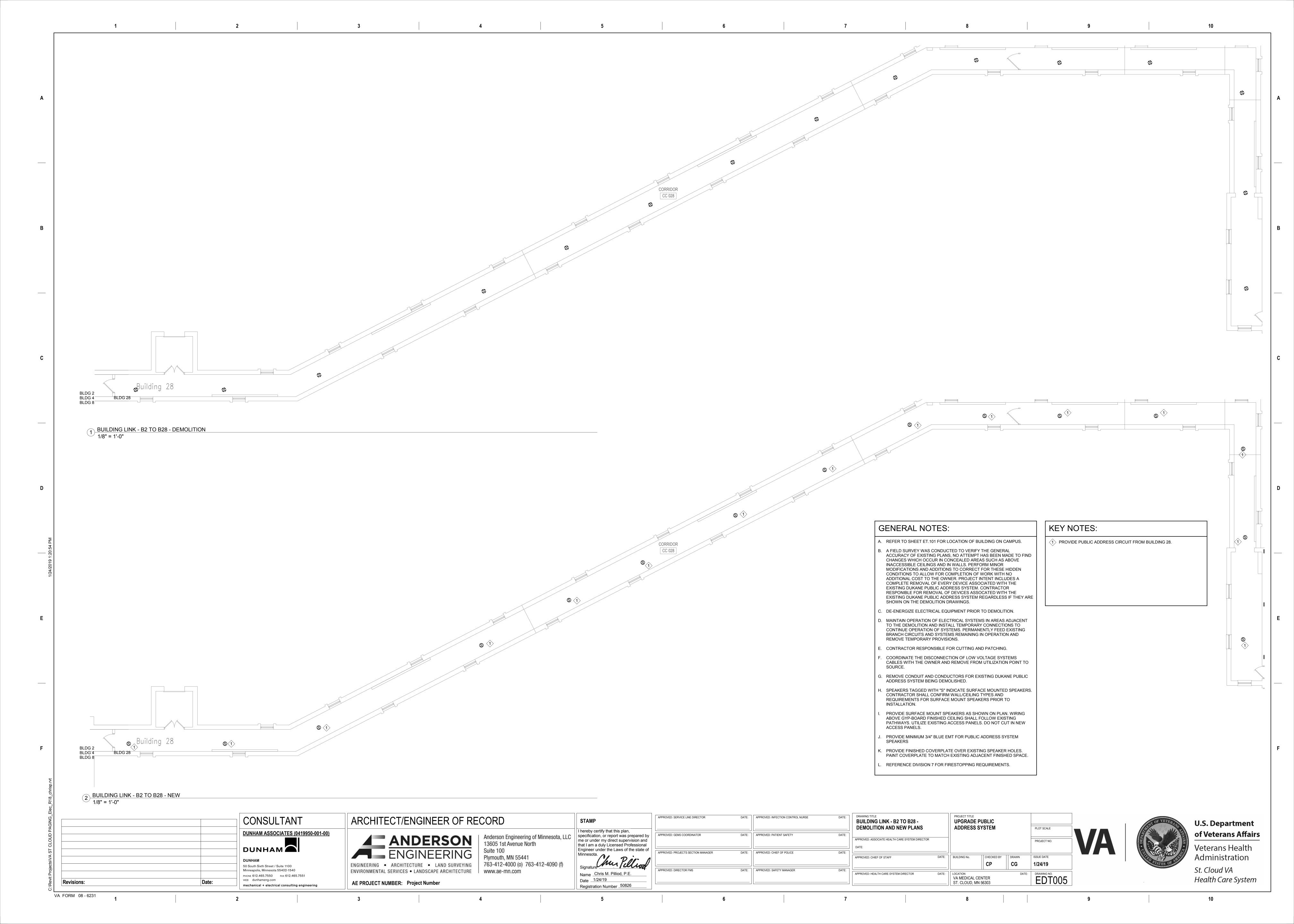
ADDRESS SYSTEM




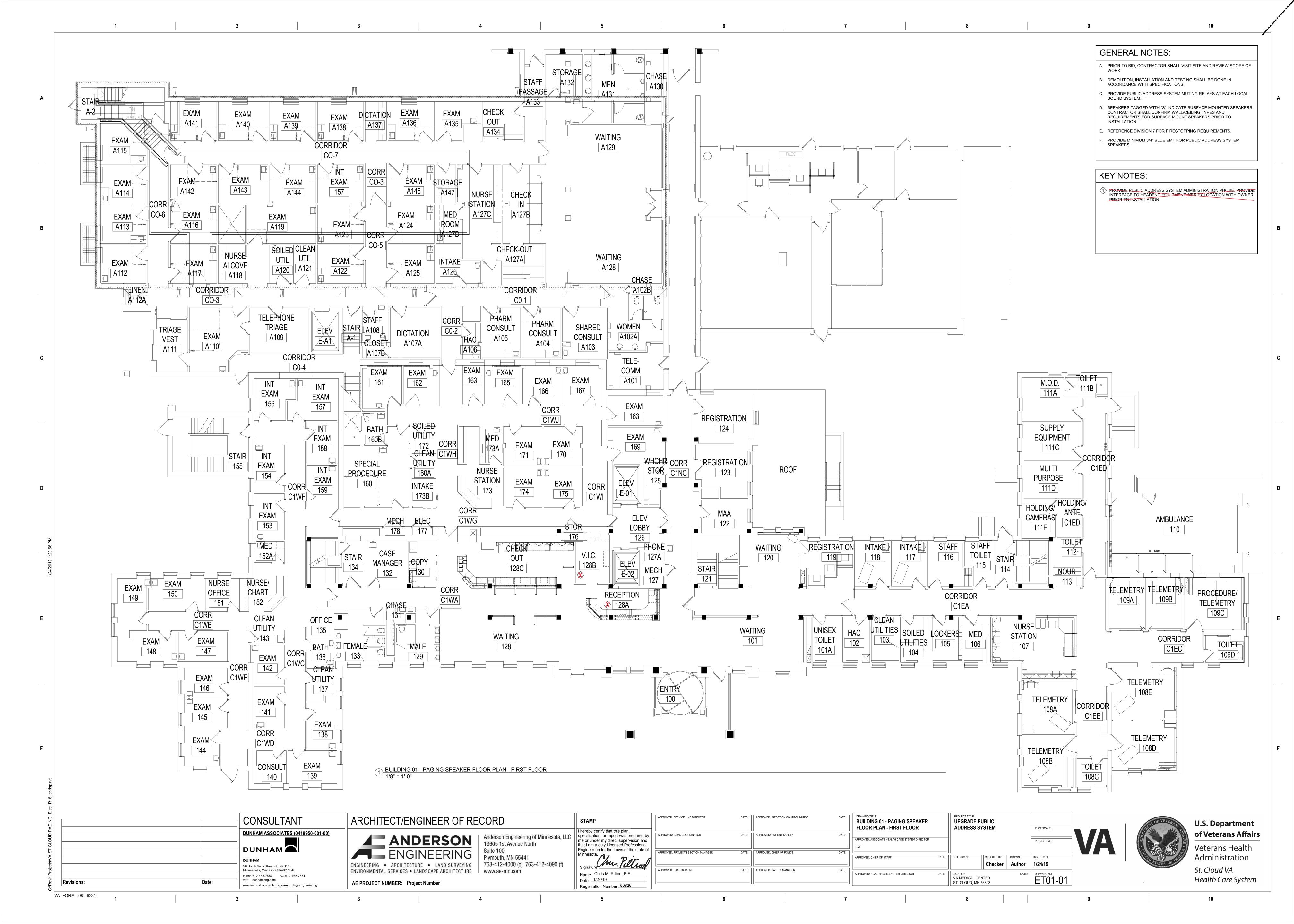


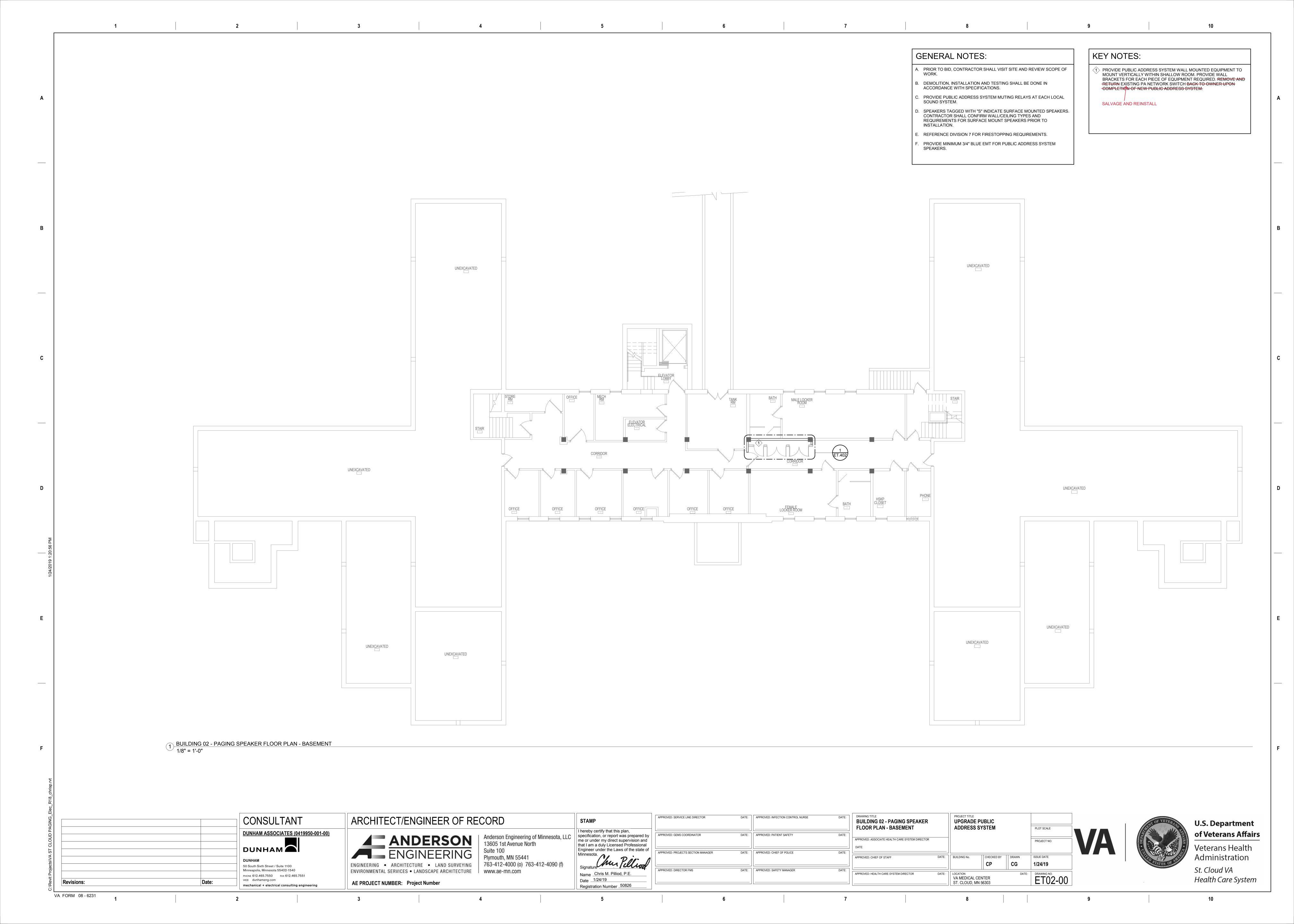












GENERAL NOTES: A. PRIOR TO BID, CONTRACTOR SHALL VISIT SITE AND REVIEW SCOPE OF B. DEMOLITION, INSTALLATION AND TESTING SHALL BE DONE IN ACCORDANCE WITH SPECIFICATIONS. . PROVIDE PUBLIC ADDRESS SYSTEM MUTING RELAYS AT EACH LOCAL SOUND SYSTEM. D. SPEAKERS TAGGED WITH "S" INDICATE SURFACE MOUNTED SPEAKERS.
CONTRACTOR SHALL CONFIRM WALL/CEILING TYPES AND
REQUIREMENTS FOR SURFACE MOUNT SPEAKERS PRIOR TO INSTALLATION. E. REFERENCE DIVISION 7 FOR FIRESTOPPING REQUIREMENTS. PROVIDE MINIMUM 3/4" BLUE EMT FOR PUBLIC ADDRESS SYSTEM SPEAKERS. \square N E X \square AVATE \square UNEXCANAFED CRAWL5P4CE CRAWL5PACE 1 BUILDING 03 - PAGING SPEAKER FLOOR PLAN - BASEMENT 1/8" = 1'-0" ARCHITECT/ENGINEER OF RECORD APPROVED: SERVICE LINE DIRECTOR DATE: APPROVED: INFECTION CONTROL NURSE CONSULTANT STAMP **U.S. Department** ANDERSON
Anderson Engineering of Minnesota, LLC
13605 1st Avenue North
Suite 100

I hereby certify that this plan, specification, or report was prepared by me or under my direct supervision and that I am a duly Licensed Professional Engineer under the Laws of the state of **DUNHAM ASSOCIATES (0419950-001-00)** of Veterans Affairs DUNHAM Veterans Health

DUNHAM 50 South Sixth Street / Suite 1100 Minneapolis, Minnesota 55402-1540 PHONE 612.465.7550 FAX 612.465.7551

Revisions:

VA FORM 08 - 6231

WEB dunhameng.com

mechanical + electrical consulting engineering

ENVIRONMENTAL SERVICES • LANDSCAPE ARCHITECTURE | www.ae-mn.com

AE PROJECT NUMBER: Project Number

Plymouth, MN 55441 763-412-4000 (o) 763-412-4090 (f)

Minnesota.

Signature

Signature

Signature Name Chris M. Pilliod, P.E. Date 1/24/19 Registration Number 50826

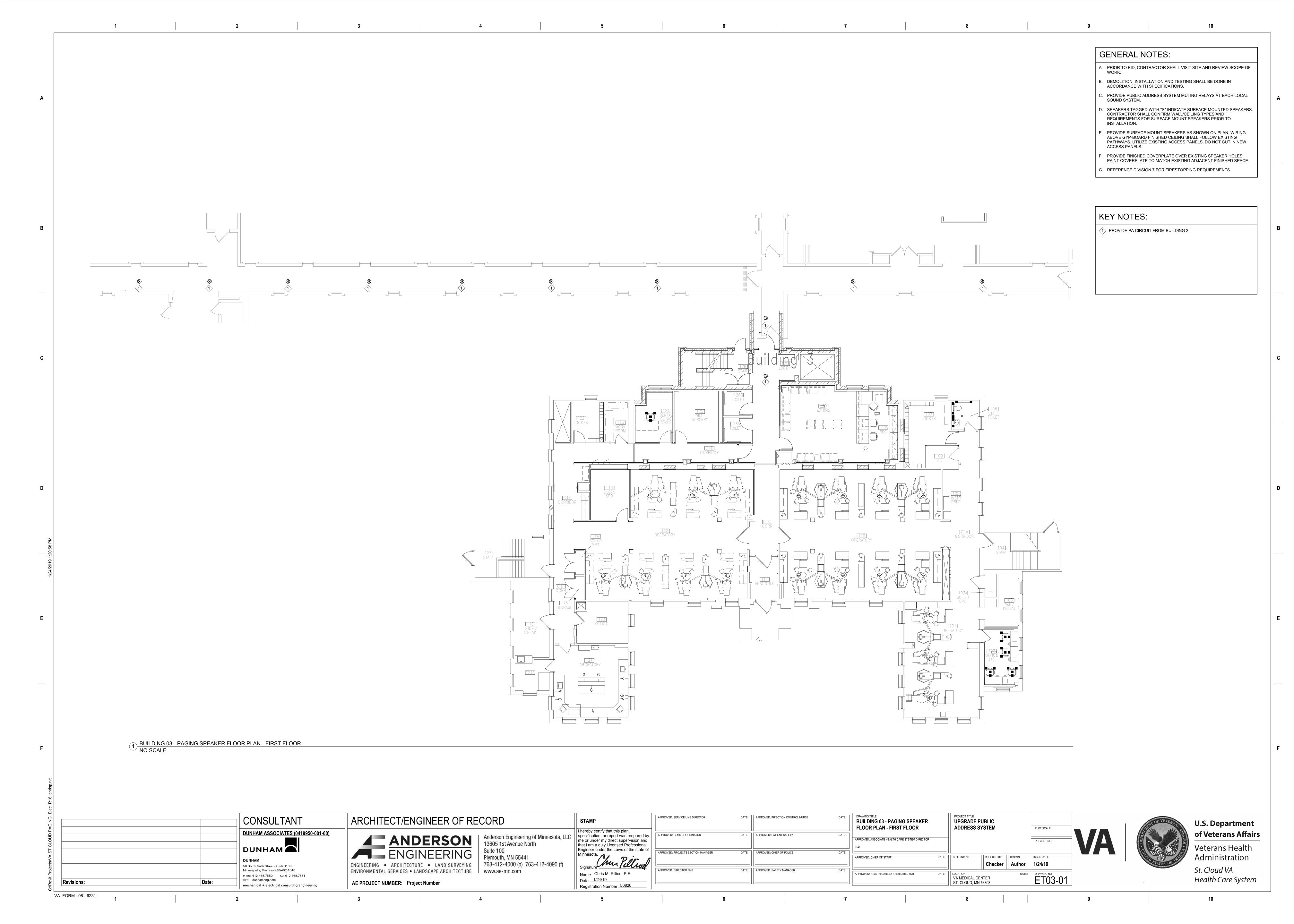
				FLOOR F
APPROVED: GEMS COORDINATOR	DATE:	APPROVED: PATIENT SAFETY	DATE:	
				APPROVED: AS
				DATE:
APPROVED: PROJECTS SECTION MANAGER	DATE:	APPROVED: CHIEF OF POLICE	DATE:	
				APPROVED: CH
APPROVED: DIRECTOR FMS	DATE:	APPROVED: SAFETY MANAGER	DATE:	APPROVED: HE

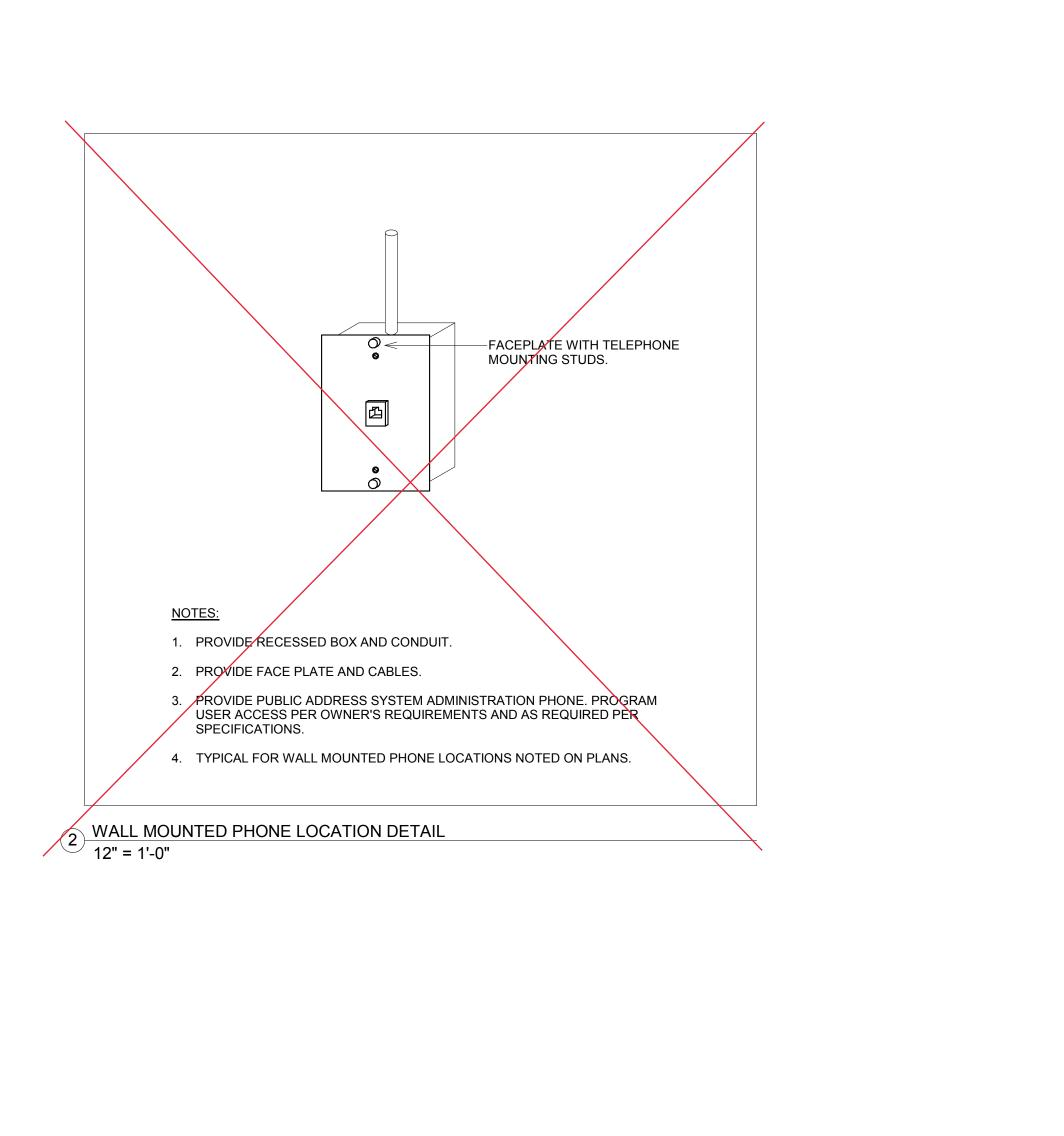
RAWING TITLE BUILDING 03 - PAGING SPEAKER FLOOR PLAN - BASEMENT		PROJECT TITLE UPGRADE P ADDRESS S			PLOT SCALE
PROVED: ASSOCIATE HEALTH CARE SYSTEM DIRECTOR					PROJECT NO.
ATE:					
PROVED: CHIEF OF STAFF	DATE:	BUILDING No.	CHECKED BY	DRAWN	ISSUE DATE
			СР	CG	1/24/19
PROVED: HEALTH CARE SYSTEM DIRECTOR	DATE:	VA MEDICAL CE ST. CLOUD, MN	—	DATE:	ET03-00





Administration St. Cloud VA Health Care System



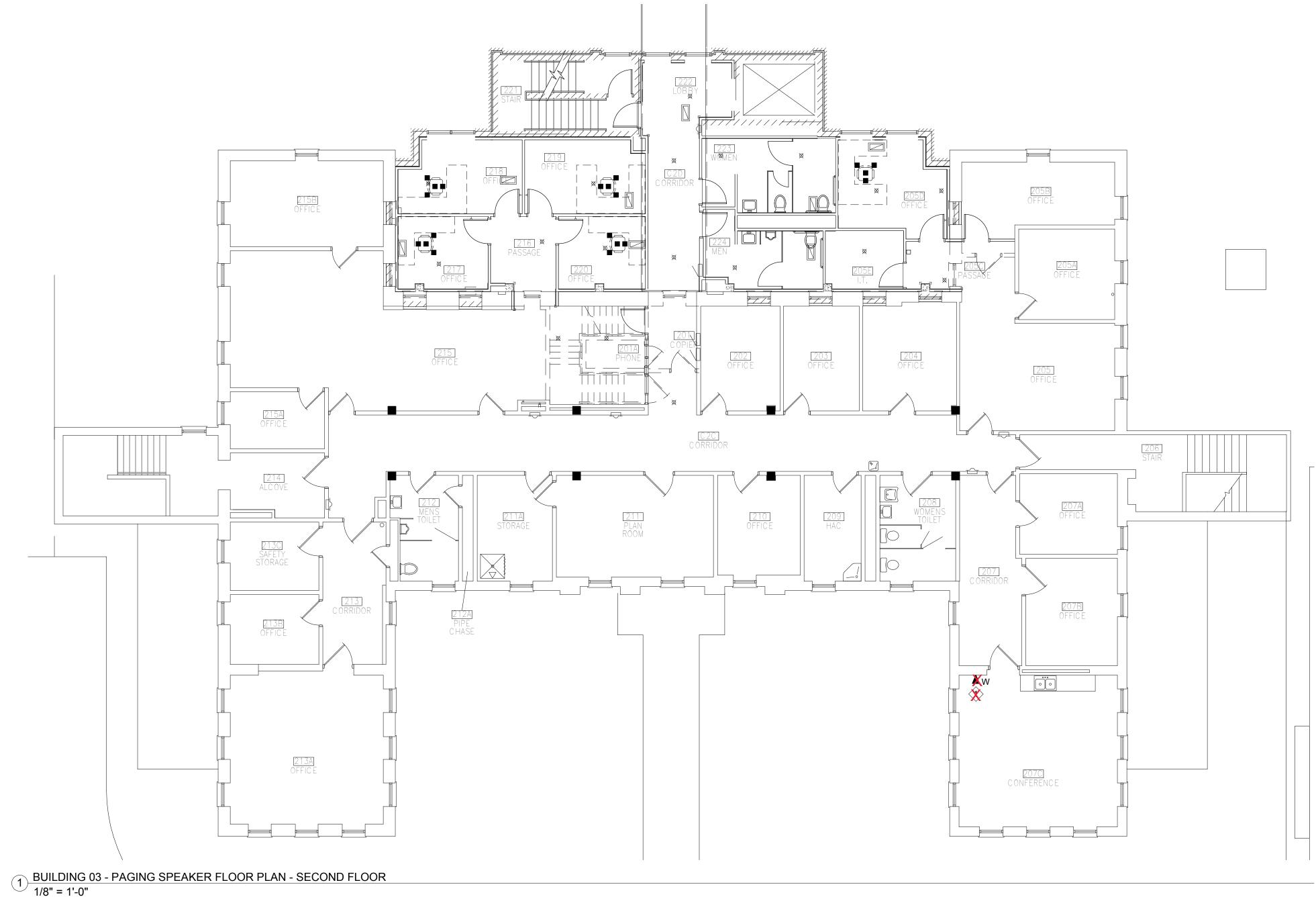


INSTALLATION.

- A. PRIOR TO BID, CONTRACTOR SHALL VISIT SITE AND REVIEW SCOPE OF
- B. DEMOLITION, INSTALLATION AND TESTING SHALL BE DONE IN ACCORDANCE WITH SPECIFICATIONS.
- C. PROVIDE PUBLIC ADDRESS SYSTEM MUTING RELAYS AT EACH LOCAL SOUND SYSTEM.
- D. SPEAKERS TAGGED WITH "S" INDICATE SURFACE MOUNTED SPEAKERS.
 CONTRACTOR SHALL CONFIRM WALL/CEILING TYPES AND
 REQUIREMENTS FOR SURFACE MOUNT SPEAKERS PRIOR TO
- REFERENCE DIVISION 7 FOR FIRESTOPPING REQUIREMENTS.
- F. PROVIDE MINIMUM 3/4" BLUE EMT FOR PUBLIC ADDRESS SYSTEM SPEAKERS.

KEY NOTES:

1 PROVIDE PUBLIC ADDRESS SYSTEM ADMINISTRATION PHONE. PROVIDE INTERFACE TO HEADEND EQUIPMENT. VERIFY LOCATION WITH OWNER PRIOR TO INSTALLATION. MOUNT 48" AFF. INSTALL OUTLET RECESSED WITHIN MASONRY WALL.



DUNHAM

DUNHAM

DUNHAM

DUNHAM

50 South Sixth Street / Suite 1100

Minneapolis, Minnesota 55402-1540

PHONE 612.465.7550

FAX 612.465.7551

Revisions:

VA FORM 08 - 6231

WEB dunhameng.com

mechanical + electrical consulting engineering

ARCHITECT/ENGINEER OF RECORD

ANDERSON
ENGINEERING • ARCHITECTURE • LAND SURVEYING
ENVIRONMENTAL SERVICES • LANDSCAPE ARCHITECTURE

Anderson Engineering of Minnesota, LLC
13605 1st Avenue North
Suite 100
Plymouth, MN 55441
763-412-4000 (o) 763-412-4090 (f)
www.ae-mn.com

AE PROJECT NUMBER: Project Number

Anderson Engineering of Minnesota, LLC 13605 1st Avenue North
Suite 100
Plymouth, MN 55441
763-412-4000 (o) 763-412-4090 (f) www.ae-mn.com

STAMP

I hereby certify that this plan, specification, or report was prepared by me or under my direct supervision and that I am a duly Licensed Professional Engineer under the Laws of the state of Minnesota.

Signature

Name

Chris M. Pilliod, P.E.

Date

1/24/19

Registration Number

50826

APPROVED: GEMS COORDINATOR

DATE:

APPROVED: PATIENT SAFETY

DATE:

APPROVED: APPROVED: CHIEF OF POLICE

APPROVED: DATE:

APPROVED: DATE:

APPROVED: CHIEF OF POLICE

DATE: APPROVED: INFECTION CONTROL NURSE

APPROVED: SERVICE LINE DIRECTOR

BUILDING 03 - PAGING SPEAKER
FLOOR PLAN - SECOND FLOOR

APPROVED: ASSOCIATE HEALTH CARE SYSTEM DIRECTOR
DATE:

BUILDING No.

CHECKED BY
Checker
Author

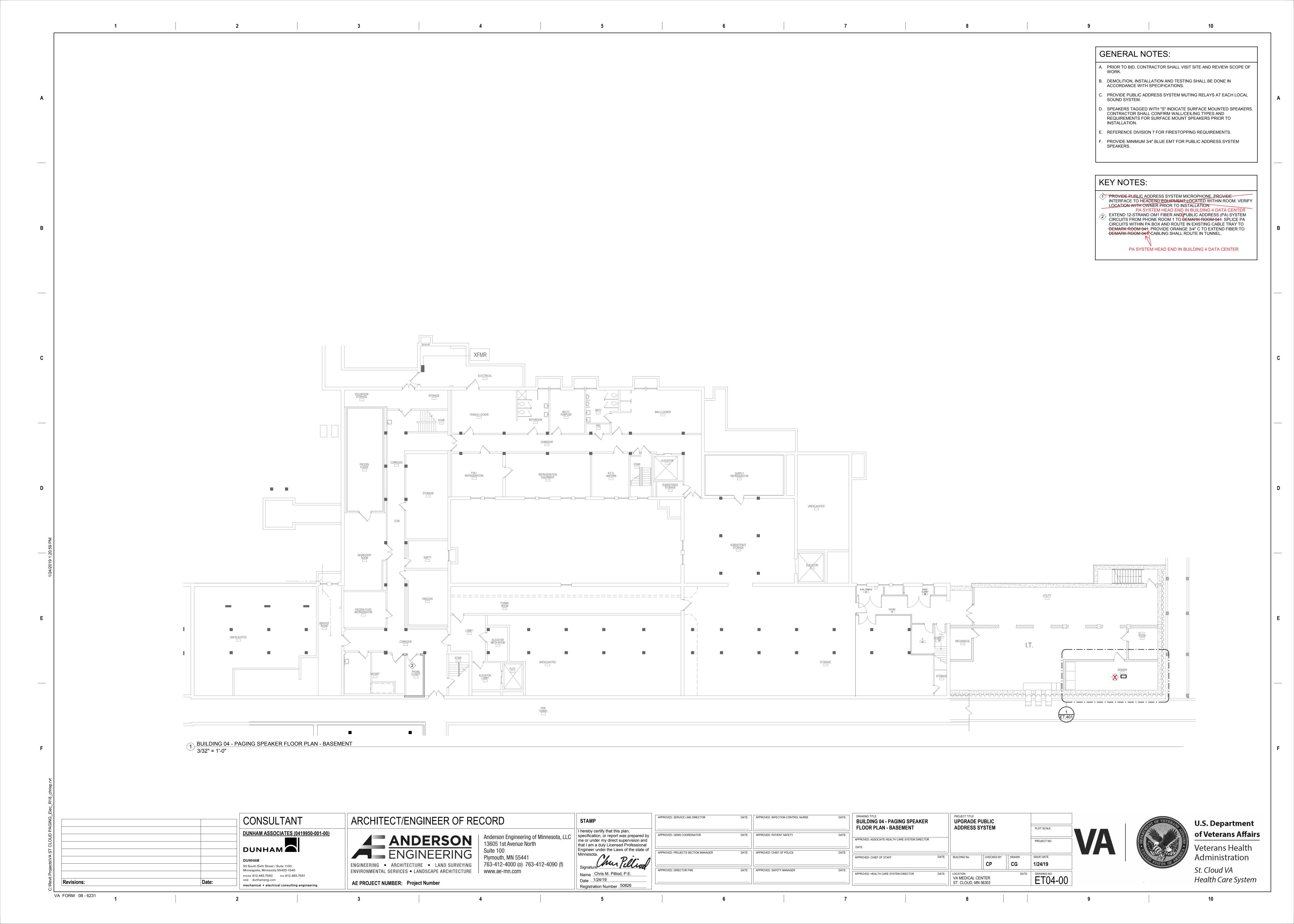
DATE:


DRAWN
ISSUE DATE:

LOCATION
VA MEDICAL CENTER
ST. CLOUD, MN 56303



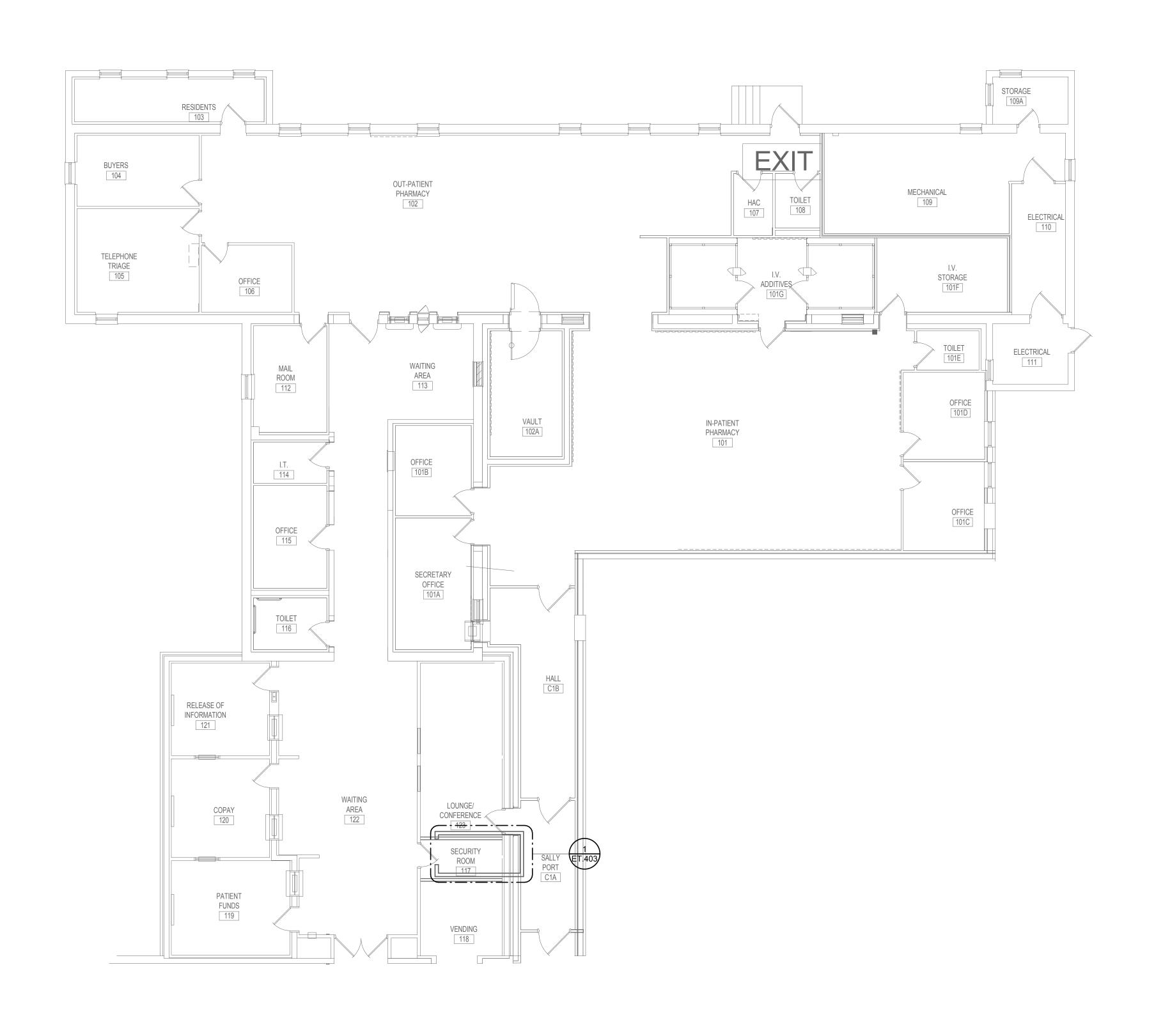








- A. PRIOR TO BID, CONTRACTOR SHALL VISIT SITE AND REVIEW SCOPE OF
- B. DEMOLITION, INSTALLATION AND TESTING SHALL BE DONE IN ACCORDANCE WITH SPECIFICATIONS.
- C. PROVIDE PUBLIC ADDRESS SYSTEM MUTING RELAYS AT EACH LOCAL SOUND SYSTEM.
- D. SPEAKERS TAGGED WITH "S" INDICATE SURFACE MOUNTED SPEAKERS. CONTRACTOR SHALL CONFIRM WALL/CEILING TYPES AND REQUIREMENTS FOR SURFACE MOUNT SPEAKERS PRIOR TO INSTALLATION.
- REFERENCE DIVISION 7 FOR FIRESTOPPING REQUIREMENTS.
- PROVIDE MINIMUM 3/4" BLUE EMT FOR PUBLIC ADDRESS SYSTEM SPEAKERS.



1 BUILDING 05 - PAGING SPEAKER FLOOR PLAN - FIRST FLOOR 1/8" = 1'-0"

	CONSULTANT	
	DUNHAM ASSOCIATES (041995	<u>0-001-0</u>
	DUNHAM 50 South Sixth Street / Suite 1100 Minneapolis, Minnesota 55402-1540	
Revisions:	Date: PHONE 612.465.7550 FAX 612.465.7551 WEB dunhameng.com mechanical + electrical consulting engineer	oring

VA FORM 08 - 6231

ARCHITECT/ENGINEER OF RE	CORD
ANDERSON ENGINEERING ENGINEERING • ARCHITECTURE • LAND SURVEYING ENVIRONMENTAL SERVICES • LANDSCAPE ARCHITECTURE	Anderson En 13605 1st Av Suite 100 Plymouth, M 763-412-40 www.ae-mn

AE PROJECT NUMBER: Project Number

Anderson Engineering of Minnesota, LLC 13605 1st Avenue North Suite 100 Plymouth, MN 55441 763-412-4000 (o) 763-412-4090 (f) www.ae-mn.com

STAMP	APPROVED: SERVICE LINE DIRECTOR
I hereby certify that this plan, specification, or report was prepared by me or under my direct supervision and that I am a duly Licensed Professional Engineer under the Laws of the state of Minnesota. Signature Chris M. Pilliod, P.E. Date 1/24/19 Registration Number 50826	APPROVED: GEMS COORDINATOR APPROVED: PROJECTS SECTION MANAG APPROVED: DIRECTOR FMS

				UILDIN LOOR
APPROVED: GEMS COORDINATOR	DATE:	APPROVED: PATIENT SAFETY	DATE: APP	PROVED: AS
			DA	TE:
APPROVED: PROJECTS SECTION MANAGER	DATE:	APPROVED: CHIEF OF POLICE	DATE:	
			APF	PROVED: C
APPROVED: DIRECTOR FMS	DATE:	APPROVED: SAFETY MANAGER	DATE:	
			APF	PROVED: H

DATE: APPROVED: INFECTION CONTROL NURSE

						_
AWING TITLE UILDING 05 - PAGING SPEAKER	PROJECT TITLE UPGRADE PL		_			
LOOR PLAN - FIRST FLOOR		ADDRESS SY	YSTEM		PLOT SCALE	
ROVED: ASSOCIATE HEALTH CARE SYSTEM DIRECTOR					PROJECT NO.	_
TE:						
ROVED: CHIEF OF STAFF	DATE:	BUILDING No.	CHECKED BY	DRAWN	ISSUE DATE	=
			СР	CG	1/24/19	
ROVED: HEALTH CARE SYSTEM DIRECTOR	DATE:	LOCATION		DATE:	DRAWING NO.	-
		VA MEDICAL CEN ST. CLOUD, MN 5			ET05-01	





OFFI© 104A

1) BUILDING 06 - PAGING SPEAKER FLOOR PLAN - FIRST FLOOR 1/8" = 1'-0"

GENERAL NOTES:

- A. PRIOR TO BID, CONTRACTOR SHALL VISIT SITE AND REVIEW SCOPE OF
- B. DEMOLITION, INSTALLATION AND TESTING SHALL BE DONE IN ACCORDANCE WITH SPECIFICATIONS.
- . PROVIDE PUBLIC ADDRESS SYSTEM MUTING RELAYS AT EACH LOCAL SOUND SYSTEM.
- D. SPEAKERS TAGGED WITH "S" INDICATE SURFACE MOUNTED SPEAKERS. CONTRACTOR SHALL CONFIRM WALL/CEILING TYPES AND REQUIREMENTS FOR SURFACE MOUNT SPEAKERS PRIOR TO INSTALLATION.
- REFERENCE DIVISION 7 FOR FIRESTOPPING REQUIREMENTS.
- PROVIDE MINIMUM 3/4" BLUE EMT FOR PUBLIC ADDRESS SYSTEM SPEAKERS.

Revisions:

VA FORM 08 - 6231

CONSULTANT **DUNHAM ASSOCIATES (0419950-001-00)** DUNHAM

DUNHAM 50 South Sixth Street / Suite 1100 Minneapolis, Minnesota 55402-1540 PHONE 612.465.7550 FAX 612.465.7551 WEB dunhameng.com mechanical + electrical consulting engineering ARCHITECT/ENGINEER OF RECORD ANDERSON
Anderson Engineering of Minnesota, LLC
13605 1st Avenue North
Suite 100

I hereby certify that this plan, specification, or report was prepared by me or under my direct supervision and that I am a duly Licensed Professional Engineer under the Laws of the state of ENVIRONMENTAL SERVICES • LANDSCAPE ARCHITECTURE | www.ae-mn.com

AE PROJECT NUMBER: Project Number

Plymouth, MN 55441 763-412-4000 (o) 763-412-4090 (f)

STAMP Minnesota.

Signature

Minder the Laws of the state of Minnesota.

Signature Name Chris M. Pilliod, P.E. Date 1/24/19 Registration Number 50826

APPROVED: SERVICE LINE DIRECTOR


APPROVED: GEMS COORDINATOR DATE: APPROVED: PATIENT SAFETY APPROVED: PROJECTS SECTION MANAGER DATE: APPROVED: CHIEF OF POLICE APPROVED: DIRECTOR FMS DATE: APPROVED: SAFETY MANAGER


DATE: APPROVED: INFECTION CONTROL NURSE

BUILDING 06 - PAGING SPEAKER UPGRADE PUBLIC ADDRESS SYSTEM FLOOR PLAN - FIRST FLOOR PLOT SCALE APPROVED: ASSOCIATE HEALTH CARE SYSTEM DIRECTOR DATE: BUILDING No. CHECKED BY DRAWN APPROVED: CHIEF OF STAFF CG 1/24/19 СР ET06-01 APPROVED: HEALTH CARE SYSTEM DIRECTOR DATE: LOCATION VA MEDICAL CENTER ST. CLOUD, MN 56303

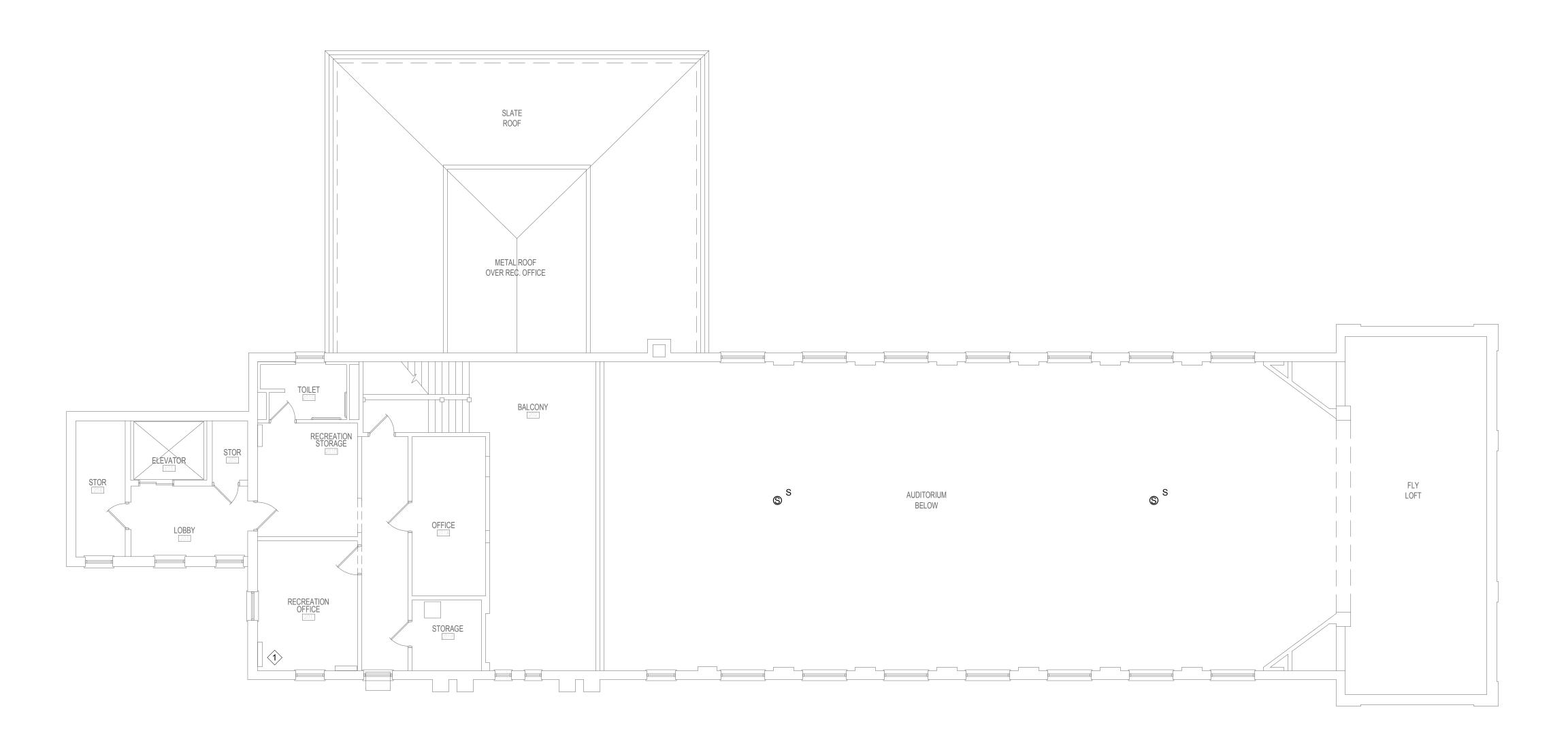








GENERAL NOTES: A. PRIOR TO BID, CONTRACTOR SHALL VISIT SITE AND REVIEW SCOPE OF B. DEMOLITION, INSTALLATION AND TESTING SHALL BE DONE IN ACCORDANCE WITH SPECIFICATIONS. . PROVIDE PUBLIC ADDRESS SYSTEM MUTING RELAYS AT EACH LOCAL SOUND SYSTEM. D. SPEAKERS TAGGED WITH "S" INDICATE SURFACE MOUNTED SPEAKERS. CONTRACTOR SHALL CONFIRM WALL/CEILING TYPES AND REQUIREMENTS FOR SURFACE MOUNT SPEAKERS PRIOR TO INSTALLATION. E. REFERENCE DIVISION 7 FOR FIRESTOPPING REQUIREMENTS. . PROVIDE MINIMUM 3/4" BLUE EMT FOR PUBLIC ADDRESS SYSTEM



1/8" = 1'-0"

BUILDING 08 - PAGING SPEAKER FLOOR PLAN - SECOND FLOOR

mechanical + electrical consulting engineering

VA FORM 08 - 6231

APPROVED: SERVICE LINE DIRECTOR CONSULTANT ARCHITECT/ENGINEER OF RECORD DATE: APPROVED: INFECTION CONTROL NURSE STAMP I hereby certify that this plan, specification, or report was prepared by me or under my direct supervision and that I am a duly Licensed Professional Engineer under the Laws of the state of **DUNHAM ASSOCIATES (0419950-001-00)** ANDERSON | Anderson Engineering of Minnesota, LLC 13605 1st Avenue North APPROVED: GEMS COORDINATOR DATE: APPROVED: PATIENT SAFETY DUNHAM Minnesota.

Signature

Signature

Signature

Signature APPROVED: PROJECTS SECTION MANAGER DATE: APPROVED: CHIEF OF POLICE Plymouth, MN 55441 DUNHAM 763-412-4000 (o) 763-412-4090 (f) 50 South Sixth Street / Suite 1100 APPROVED: DIRECTOR FMS DATE: APPROVED: SAFETY MANAGER Minneapolis, Minnesota 55402-1540 ENVIRONMENTAL SERVICES • LANDSCAPE ARCHITECTURE | www.ae-mn.com Name Chris M. Pilliod, P.E. PHONE 612.465.7550 FAX 612.465.7551 Date 1/24/19 WEB dunhameng.com AE PROJECT NUMBER: Project Number Revisions: Registration Number 50826

BUILDING 08 - PAGING SPEAKER UPGRADE PUBLIC FLOOR PLAN - SECOND FLOOR ADDRESS SYSTEM PLOT SCALE APPROVED: ASSOCIATE HEALTH CARE SYSTEM DIRECTOR DATE: BUILDING No. CHECKED BY DRAWN APPROVED: CHIEF OF STAFF 1/24/19 СР CG

DATE: LOCATION

VA MEDICAL CENTER ST. CLOUD, MN 56303

APPROVED: HEALTH CARE SYSTEM DIRECTOR




KEY NOTES:

1) PROVIDE PUBLIC ADDRESS SYSTEM MUTING RELAY FOR EXISTING A/V EQUIPMENT. MATCH EXISTING CONDITIONS. RE-CONNECT A/V SYSTEM IN AUDITORIUM. AUDITORIUM A/V SPEAKERS TO TIE INTO NEW PUBLIC

ADDRESS SYSTEM AT HEADEND LOCATION.





UNEXCAVATED _CORRIDOR STORAGE 11 UNEXCAVATED 1 BUILDING 10 - PAGING SPEAKER FLOOR PLAN - BASEMENT 1/4" = 1'-0" APPROVED: SERVICE LINE DIRECTOR DATE: APPROVED: INFECTION CONTROL NURSE

GENERAL NOTES:

- A. PRIOR TO BID, CONTRACTOR SHALL VISIT SITE AND REVIEW SCOPE OF
- B. DEMOLITION, INSTALLATION AND TESTING SHALL BE DONE IN ACCORDANCE WITH SPECIFICATIONS.
- . PROVIDE PUBLIC ADDRESS SYSTEM MUTING RELAYS AT EACH LOCAL SOUND SYSTEM.
- D. SPEAKERS TAGGED WITH "S" INDICATE SURFACE MOUNTED SPEAKERS.
 CONTRACTOR SHALL CONFIRM WALL/CEILING TYPES AND
 REQUIREMENTS FOR SURFACE MOUNT SPEAKERS PRIOR TO INSTALLATION.
- REFERENCE DIVISION 7 FOR FIRESTOPPING REQUIREMENTS.
- PROVIDE MINIMUM 3/4" BLUE EMT FOR PUBLIC ADDRESS SYSTEM SPEAKERS.

CONSULTANT **DUNHAM ASSOCIATES (0419950-001-00)** DUNHAM DUNHAM 50 South Sixth Street / Suite 1100 Minneapolis, Minnesota 55402-1540 PHONE 612.465.7550 FAX 612.465.7551 WEB dunhameng.com Revisions: mechanical + electrical consulting engineering

VA FORM 08 - 6231

ARCHITECT/ENGINEER OF RECORD ANDERSON
Anderson Engineering of Minnesota, LLC
13605 1st Avenue North
Suite 100

I hereby certify that this plan, specification, or report was prepared by me or under my direct supervision and that I am a duly Licensed Professional Engineer under the Laws of the state of ENGINEERING • ARCHITECTURE • LAND SURVEYING ENVIRONMENTAL SERVICES • LANDSCAPE ARCHITECTURE | www.ae-mn.com

AE PROJECT NUMBER: Project Number

Plymouth, MN 55441 763-412-4000 (o) 763-412-4090 (f)

STAMP Minnesota.

Signature

Minder the Laws of the state of Minnesota. Name Chris M. Pilliod, P.E. Date 1/24/19 Registration Number 50826

				FLOOF
APPROVED: GEMS COORDINATOR	DATE:	APPROVED: PATIENT SAFETY	DATE:	10000/50
				APPROVED:
				DATE:
APPROVED: PROJECTS SECTION MANAGER	DATE:	APPROVED: CHIEF OF POLICE	DATE:	
				APPROVED:
ADDDOVED, DIDECTOD EMC	DATE:	ADDDOVED, CAFETY MANACED	DATE:	
APPROVED: DIRECTOR FMS	DATE:	APPROVED: SAFETY MANAGER	DATE:	APPROVED:

BUILDING 10 - PAGING SPEAKER UPGRADE PUBLIC OOR PLAN - BASEMENT ADDRESS SYSTEM PLOT SCALE ED: ASSOCIATE HEALTH CARE SYSTEM DIRECTOR DATE: BUILDING No. ED: CHIEF OF STAFF CHECKED BY DRAWN 1/24/19 СР CG ET10-00 D: HEALTH CARE SYSTEM DIRECTOR DATE: LOCATION VA MEDICAL CENTER ST. CLOUD, MN 56303





SOUND SYSTEM.

A. PRIOR TO BID, CONTRACTOR SHALL VISIT SITE AND REVIEW SCOPE OF

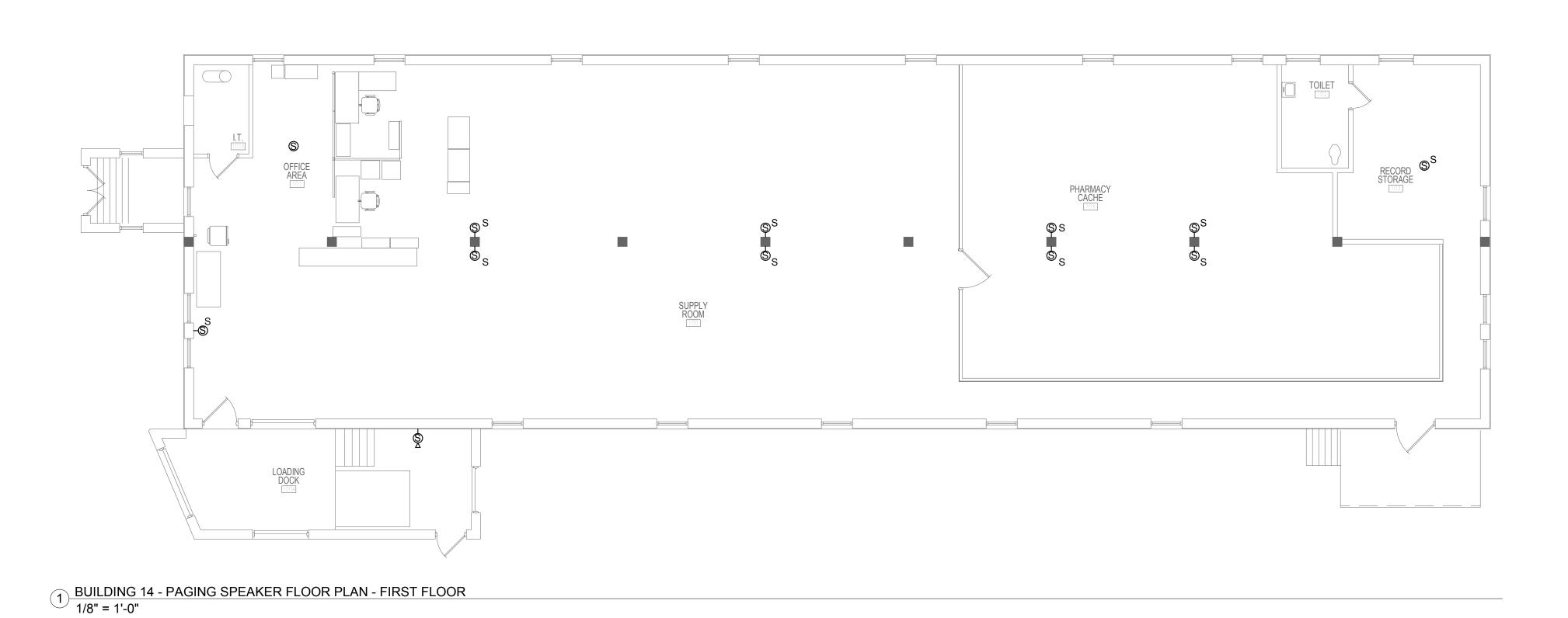
B. DEMOLITION, INSTALLATION AND TESTING SHALL BE DONE IN

ACCORDANCE WITH SPECIFICATIONS. . PROVIDE PUBLIC ADDRESS SYSTEM MUTING RELAYS AT EACH LOCAL

D. SPEAKERS TAGGED WITH "S" INDICATE SURFACE MOUNTED SPEAKERS.
CONTRACTOR SHALL CONFIRM WALL/CEILING TYPES AND
REQUIREMENTS FOR SURFACE MOUNT SPEAKERS PRIOR TO INSTALLATION.

REFERENCE DIVISION 7 FOR FIRESTOPPING REQUIREMENTS.

PROVIDE MINIMUM 3/4" BLUE EMT FOR PUBLIC ADDRESS SYSTEM SPEAKERS.



Revisions:

VA FORM 08 - 6231

ARCHITECT/ENGINEER OF RECORD ANDERSON
Anderson Engineering of Minnesota, LLC
13605 1st Avenue North
Suite 100

I hereby certify that this plan, specification, or report was prepared by me or under my direct supervision and that I am a duly Licensed Professional Engineer under the Laws of the state of ENVIRONMENTAL SERVICES • LANDSCAPE ARCHITECTURE | www.ae-mn.com

AE PROJECT NUMBER: Project Number

CONSULTANT

DUNHAM

50 South Sixth Street / Suite 1100

WEB dunhameng.com

Minneapolis, Minnesota 55402-1540

PHONE 612.465.7550 FAX 612.465.7551

mechanical + electrical consulting engineering

DUNHAM

DUNHAM ASSOCIATES (0419950-001-00)

Plymouth, MN 55441 763-412-4000 (o) 763-412-4090 (f)

STAMP Minnesota.

Signature

Signature

Signature

Signature Name Chris M. Pilliod, P.E. Date 1/24/19 Registration Number 50826

APPROVED: SERVICE LINE DIRECTOR

					BUIL!
'	APPROVED: GEMS COORDINATOR	DATE:	APPROVED: PATIENT SAFETY	DATE:	APPROVE
					DATE:
	APPROVED: PROJECTS SECTION MANAGER	DATE:	APPROVED: CHIEF OF POLICE	DATE:	
1					APPROVE
	APPROVED: DIRECTOR FMS	DATE:	APPROVED: SAFETY MANAGER	DATE:	APPROVE

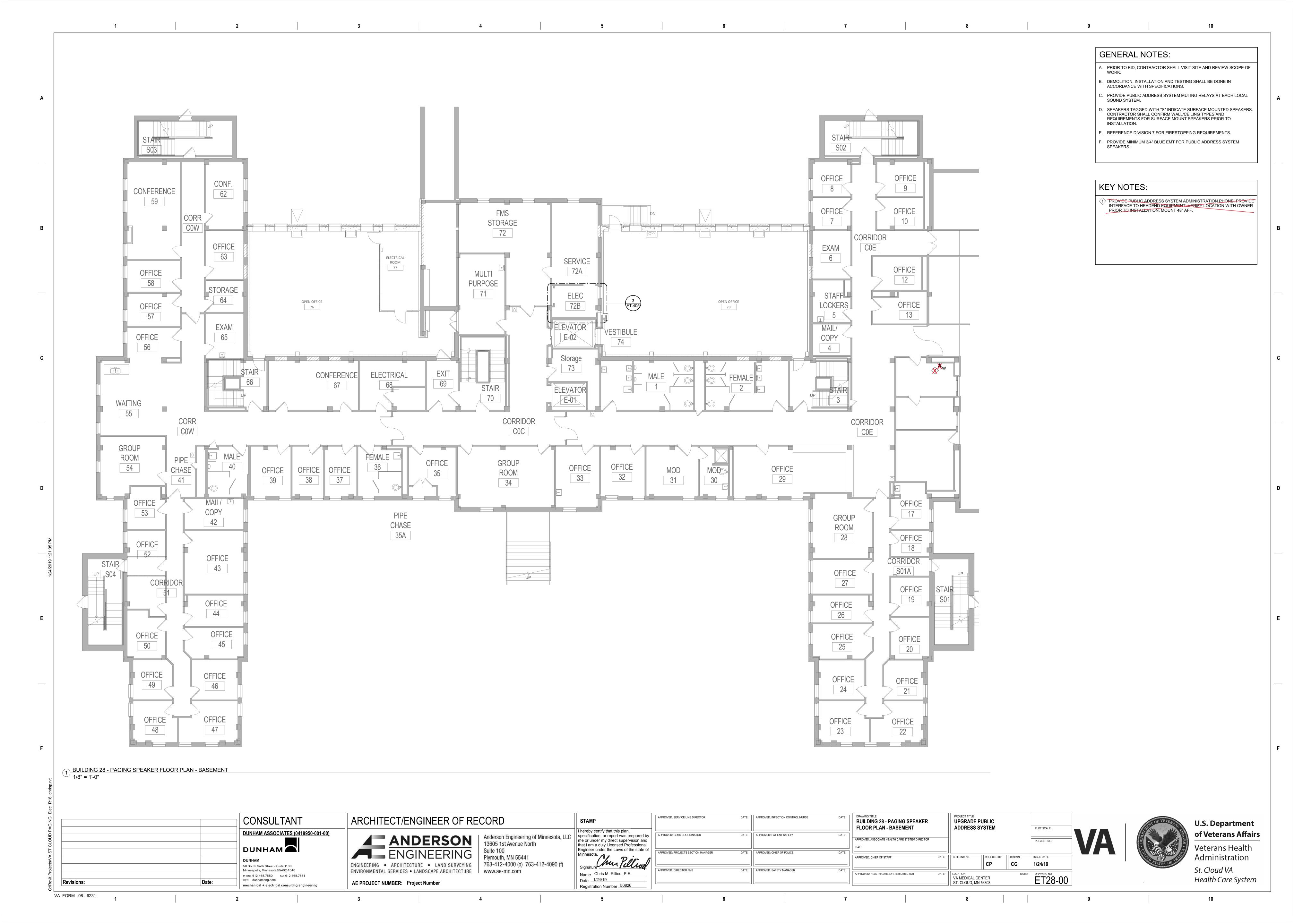
DATE: APPROVED: INFECTION CONTROL NURSE


DATE: DRAWING TITLE

BUILDING 14 - PAGING SPEAKER UPGRADE PUBLIC ADDRESS SYSTEM OOR PLAN - FIRST FLOOR PLOT SCALE OVED: ASSOCIATE HEALTH CARE SYSTEM DIRECTOR ROVED: CHIEF OF STAFF DATE: BUILDING No. CHECKED BY DRAWN CG 1/24/19 СР ET14-01 VED: HEALTH CARE SYSTEM DIRECTOR DATE: LOCATION VA MEDICAL CENTER ST. CLOUD, MN 56303









A. PRIOR TO BID, CONTRACTOR SHALL VISIT SITE AND REVIEW SCOPE OF

B. DEMOLITION, INSTALLATION AND TESTING SHALL BE DONE IN ACCORDANCE WITH SPECIFICATIONS.

C. PROVIDE PUBLIC ADDRESS SYSTEM MUTING RELAYS AT EACH LOCAL SOUND SYSTEM.

D. SPEAKERS TAGGED WITH "S" INDICATE SURFACE MOUNTED SPEAKERS.
CONTRACTOR SHALL CONFIRM WALL/CEILING TYPES AND
REQUIREMENTS FOR SURFACE MOUNT SPEAKERS PRIOR TO INSTALLATION.

REFERENCE DIVISION 7 FOR FIRESTOPPING REQUIREMENTS.

PROVIDE MINIMUM 3/4" BLUE EMT FOR PUBLIC ADDRESS SYSTEM SPEAKERS.

ET29-00



U.S. Department of Veterans Affairs Veterans Health Administration St. Cloud VA Health Care System

PHONE 612.465.7550 FAX 612.465.7551 WEB dunhameng.com AE PROJECT NUMBER: Project Number mechanical + electrical consulting engineering

DUNHAM

50 South Sixth Street / Suite 1100

Minneapolis, Minnesota 55402-1540

DUNHAM

Revisions:

VA FORM 08 - 6231

ANDERSON | Anderson Engineering of Minnesota, LLC 13605 1st Avenue North Plymouth, MN 55441 763-412-4000 (o) 763-412-4090 (f) ENVIRONMENTAL SERVICES • LANDSCAPE ARCHITECTURE | www.ae-mn.com

I hereby certify that this plan, specification, or report was prepared by me or under my direct supervision and that I am a duly Licensed Professional Engineer under the Laws of the state of Minnesota.

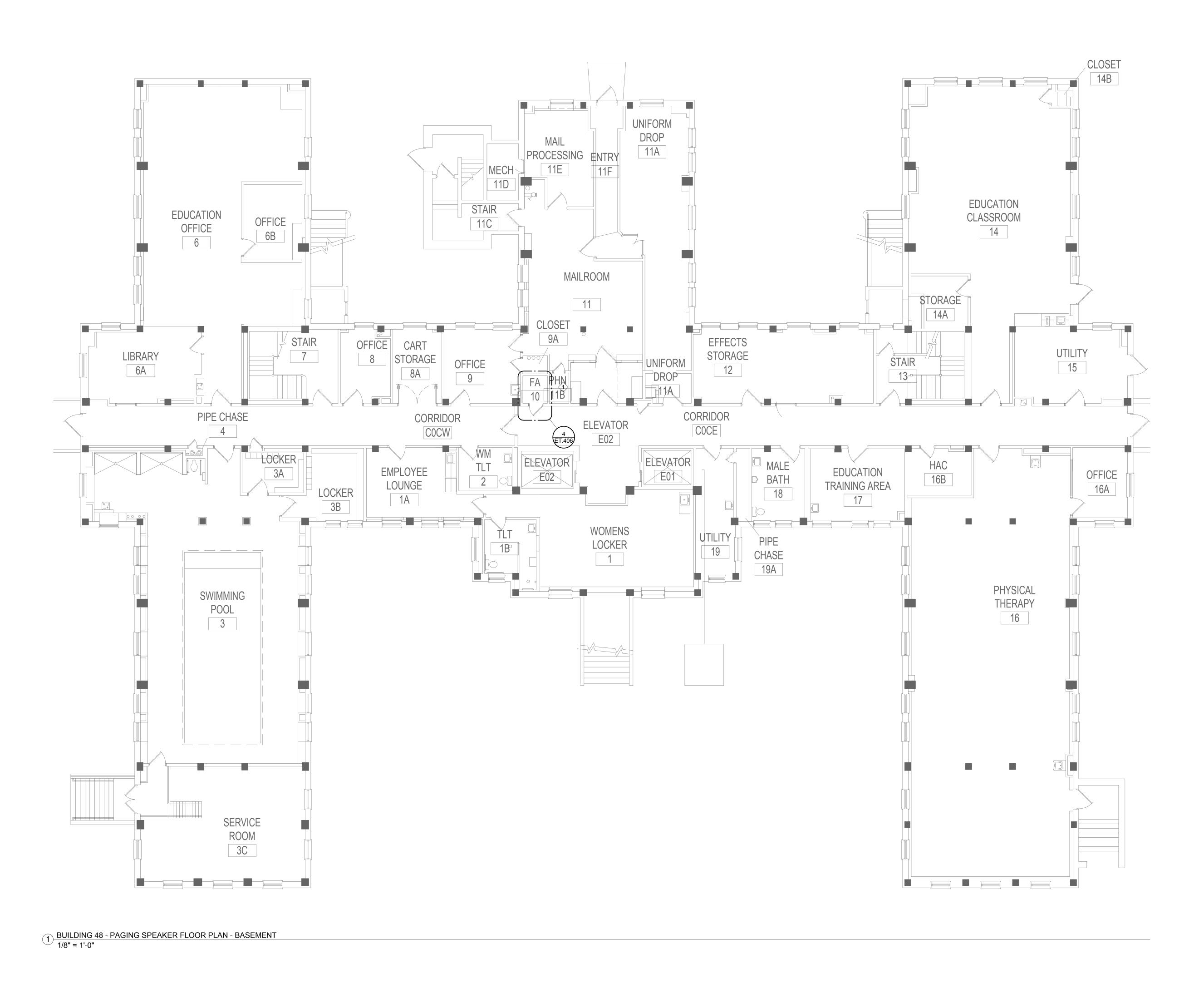
Signature

Minder the Laws of the state of th Name Chris M. Pilliod, P.E. Date __1/24/19 Registration Number 50826

APPROVED: ASSOCIATE HEALTH CARE SYSTEM DIRECTOR APPROVED: PROJECTS SECTION MANAGER DATE: APPROVED: CHIEF OF POLICE APPROVED: DIRECTOR FMS DATE: APPROVED: SAFETY MANAGER

APPROVED: CHIEF OF STAFF APPROVED: HEALTH CARE SYSTEM DIRECTOR

DATE: BUILDING No. CHECKED BY DRAWN 1/24/19 СР CG DATE: LOCATION VA MEDICAL CENTER ST. CLOUD, MN 56303



- A. PRIOR TO BID, CONTRACTOR SHALL VISIT SITE AND REVIEW SCOPE OF
- B. DEMOLITION, INSTALLATION AND TESTING SHALL BE DONE IN ACCORDANCE WITH SPECIFICATIONS.
- PROVIDE PUBLIC ADDRESS SYSTEM MUTING RELAYS AT EACH LOCAL SOUND SYSTEM.
- O. SPEAKERS TAGGED WITH "S" INDICATE SURFACE MOUNTED SPEAKERS. CONTRACTOR SHALL CONFIRM WALL/CEILING TYPES AND REQUIREMENTS FOR SURFACE MOUNT SPEAKERS PRIOR TO
- REFERENCE DIVISION 7 FOR FIRESTOPPING REQUIREMENTS.
- PROVIDE MINIMUM 3/4" BLUE EMT FOR PUBLIC ADDRESS SYSTEM SPEAKERS.

KEY NOTES:

INSTALLATION.

EXTEND EXISTING PUBLIC ADDRESS DUAL COIL CIRCUITS FEEDING THE TEMP T101 TRAILERS TO THE NEW PUBLIC ADDRESS SYSTEM AMPLIFIER LOCATION IN FA ROOM 10.



U.S. Department of Veterans Affairs Veterans Health Administration St. Cloud VA Health Care System

50 South Sixth Street / Suite 1100 Minneapolis, Minnesota 55402-1540 PHONE 612.465.7550 FAX 612.465.7551 WEB dunhameng.com Revisions: mechanical + electrical consulting engineering

VA FORM 08 - 6231

CONSULTANT

DUNHAM

DUNHAM

DUNHAM ASSOCIATES (0419950-001-00)

ANDERSON | Anderson Engineering of Minnesota, LLC 13605 1st Avenue North

AE PROJECT NUMBER: Project Number

ARCHITECT/ENGINEER OF RECORD

Plymouth, MN 55441 763-412-4000 (o) 763-412-4090 (f) ENVIRONMENTAL SERVICES • LANDSCAPE ARCHITECTURE | www.ae-mn.com

STAMP I hereby certify that this plan, specification, or report was prepared by me or under my direct supervision and that I am a duly Licensed Professional Engineer under the Laws of the state of Minnesota.

Signature

Minnesota

Signature Name Chris M. Pilliod, P.E. Date __1/24/19

APPROVED: GEMS COORDINATOR DATE: APPROVED: PATIENT SAFETY APPROVED: ASSOCIATE HEALTH CARE SYSTEM DIRECTOR APPROVED: PROJECTS SECTION MANAGER DATE: APPROVED: CHIEF OF POLICE APPROVED: DIRECTOR FMS DATE: APPROVED: SAFETY MANAGER

APPROVED: CHIEF OF STAFF

DATE: BUILDING No. CHECKED BY DRAWN СР CG APPROVED: HEALTH CARE SYSTEM DIRECTOR DATE: LOCATION VA MEDICAL CENTER ST. CLOUD, MN 56303

Registration Number 50826

APPROVED: SERVICE LINE DIRECTOR

DATE: APPROVED: INFECTION CONTROL NURSE

BUILDING 48 - PAGING SPEAKER


FLOOR PLAN - BASEMENT


UPGRADE PUBLIC

ADDRESS SYSTEM

PLOT SCALE

1/24/19





A. PRIOR TO BID, CONTRACTOR SHALL VISIT SITE AND REVIEW SCOPE OF

B. DEMOLITION, INSTALLATION AND TESTING SHALL BE DONE IN ACCORDANCE WITH SPECIFICATIONS.

. PROVIDE PUBLIC ADDRESS SYSTEM MUTING RELAYS AT EACH LOCAL SOUND SYSTEM.

D. SPEAKERS TAGGED WITH "S" INDICATE SURFACE MOUNTED SPEAKERS. CONTRACTOR SHALL CONFIRM WALL/CEILING TYPES AND REQUIREMENTS FOR SURFACE MOUNT SPEAKERS PRIOR TO INSTALLATION.

REFERENCE DIVISION 7 FOR FIRESTOPPING REQUIREMENTS.

PROVIDE MINIMUM 3/4" BLUE EMT FOR PUBLIC ADDRESS SYSTEM SPEAKERS.

CONSULTANT **DUNHAM ASSOCIATES (0419950-001-00)** DUNHAM DUNHAM 50 South Sixth Street / Suite 1100 Minneapolis, Minnesota 55402-1540 PHONE 612.465.7550 FAX 612.465.7551 WEB dunhameng.com Revisions: mechanical + electrical consulting engineering

VA FORM 08 - 6231

ARCHITECT/ENGINEER OF RECORD ANDERSON | Anderson Engineering of Minnesota, LLC 13605 1st Avenue North ENVIRONMENTAL SERVICES • LANDSCAPE ARCHITECTURE | www.ae-mn.com

AE PROJECT NUMBER: Project Number

Plymouth, MN 55441 763-412-4000 (o) 763-412-4090 (f)

STAMP I hereby certify that this plan, specification, or report was prepared by me or under my direct supervision and that I am a duly Licensed Professional Engineer under the Laws of the state of Minnesota.

Signature

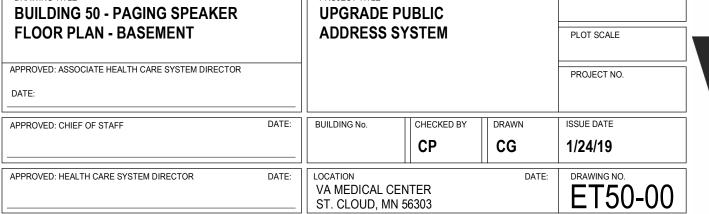
Minnesota

Signature Name Chris M. Pilliod, P.E. Date __1/24/19 Registration Number 50826

APPROVED: SERVICE LINE DIRECTOR

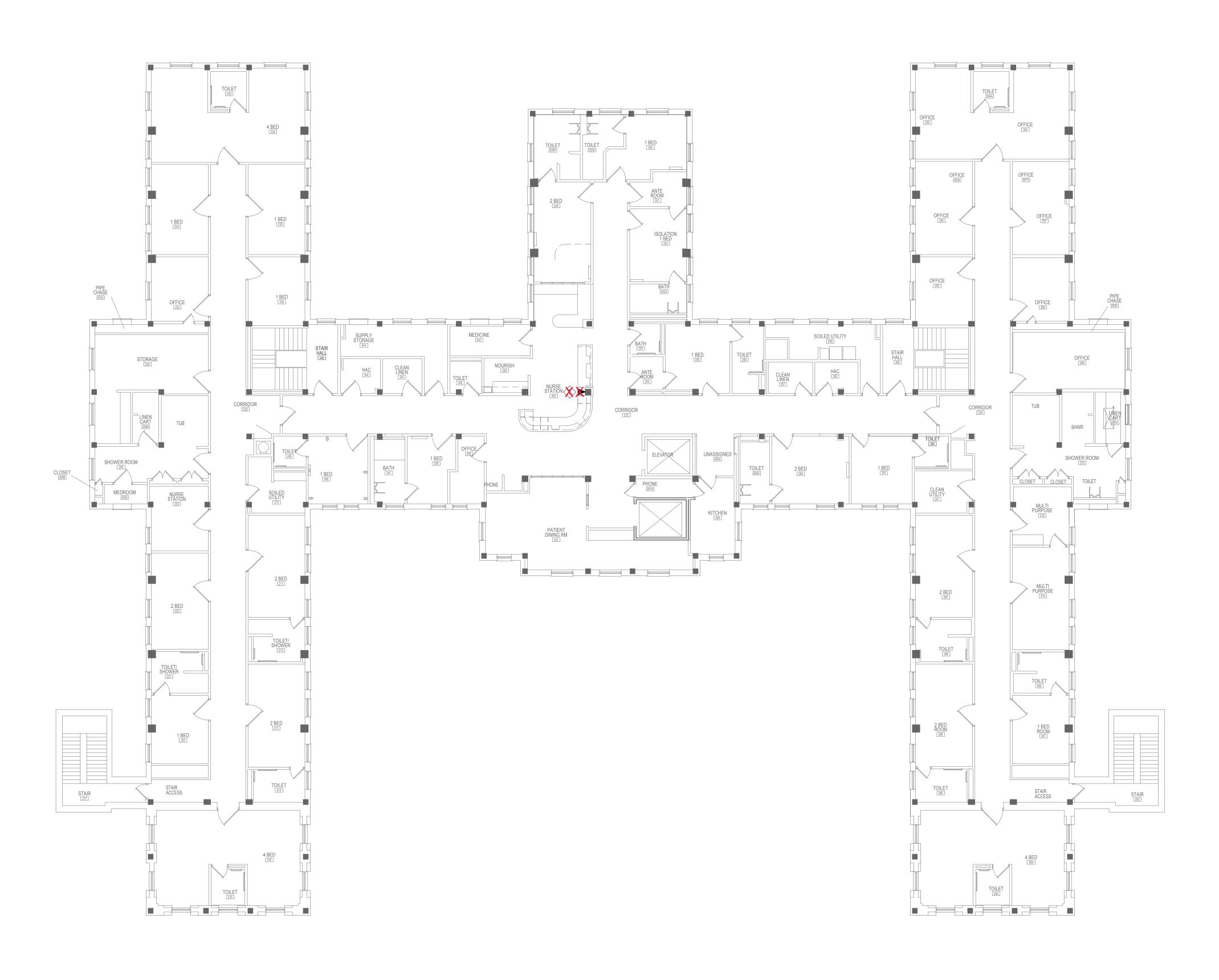
				FLOOR
APPROVED: GEMS COORDINATOR	DATE:	APPROVED: PATIENT SAFETY	DATE:	APPROVED: A
				DATE:
APPROVED: PROJECTS SECTION MANAGER	DATE:	APPROVED: CHIEF OF POLICE	DATE:	APPROVED: (
APPROVED: DIRECTOR FMS	DATE:	APPROVED: SAFETY MANAGER	DATE:	APPROVED: I

DATE: APPROVED: INFECTION CONTROL NURSE









1 BUILDING 50 - PAGING SPEAKER FLOOR PLAN - SECOND FLOOR 3/32" = 1'-0"

CONSULTANT ARCHITECT/ENGINEER OF RECORD **DUNHAM ASSOCIATES (0419950-001-00)** DUNHAM DUNHAM 50 South Sixth Street / Suite 1100 Minneapolis, Minnesota 55402-1540 PHONE 612.465.7550 FAX 612.465.7551

Revisions:

VA FORM 08 - 6231

WEB dunhameng.com

mechanical + electrical consulting engineering

ANDERSON
Anderson Engineering of Minnesota, LLC
13605 1st Avenue North
Suite 100

I hereby certify that this plan, specification, or report was prepared by me or under my direct supervision and that I am a duly Licensed Professional Engineer under the Laws of the state of Plymouth, MN 55441 763-412-4000 (o) 763-412-4090 (f) ENVIRONMENTAL SERVICES • LANDSCAPE ARCHITECTURE | www.ae-mn.com

AE PROJECT NUMBER: Project Number

STAMP Minnesota.

Signature

Minnesota

Signature Name Chris M. Pilliod, P.E. Date 1/24/19 Registration Number 50826

APPROVED: SERVICE LINE DIRECTOR

					FLOOR P
	APPROVED: GEMS COORDINATOR	DATE:	APPROVED: PATIENT SAFETY	DATE:	
					APPROVED: ASS
					DATE:
	APPROVED: PROJECTS SECTION MANAGER	DATE:	APPROVED: CHIEF OF POLICE	DATE:	
١					APPROVED: CHIE
	APPROVED: DIRECTOR FMS	DATE:	APPROVED: SAFETY MANAGER	DATE:	
	AT NOVED. BIREGION INC	DATE.	ATTROVED. ON ETT WAYAGER	DAIL.	APPROVED: HEA

DATE: APPROVED: INFECTION CONTROL NURSE

DRAWING TITLE BUILDING 50 - PAGING SPEAKER FLOOR PLAN - SECOND FLOOR		PROJECT TITLE UPGRADE PU ADDRESS SY	_		PLOT SCALE
APPROVED: ASSOCIATE HEALTH CARE SYSTEM DIRECTOR DATE:					PROJECT NO.
APPROVED: CHIEF OF STAFF	DATE:	BUILDING No.	CHECKED BY	DRAWN	ISSUE DATE
			СР	CG	1/24/19
APPROVED: HEALTH CARE SYSTEM DIRECTOR	DATE:	VA MEDICAL CEN ST. CLOUD, MN 5		DATE:	ET50-02





GENERAL NOTES:

INSTALLATION.

KEY NOTES:

A. PRIOR TO BID, CONTRACTOR SHALL VISIT SITE AND REVIEW SCOPE OF

PROVIDE PUBLIC ADDRESS SYSTEM MUTING RELAYS AT EACH LOCAL SOUND SYSTEM.

). SPEAKERS TAGGED WITH "S" INDICATE SURFACE MOUNTED SPEAKERS. CONTRACTOR SHALL CONFIRM WALL/CEILING TYPES AND


1 PROVIDE PUBLIC ADDRESS SYSTEM ADMINISTRATION PHONE. PROVIDE INTERFACE TO HEADEND EQUIPMENT LOCATED IN BASEMENT. INSTALL AS A WALL MOUNT DEVICE ON COLUMN, 48" AFF.

B. DEMOLITION, INSTALLATION AND TESTING SHALL BE DONE IN ACCORDANCE WITH SPECIFICATIONS.

REQUIREMENTS FOR SURFACE MOUNT SPEAKERS PRIOR TO

E. REFERENCE DIVISION 7 FOR FIRESTOPPING REQUIREMENTS.

PROVIDE MINIMUM 3/4" BLUE EMT FOR PUBLIC ADDRESS SYSTEM



INSTALLATION.

A. PRIOR TO BID, CONTRACTOR SHALL VISIT SITE AND REVIEW SCOPE OF

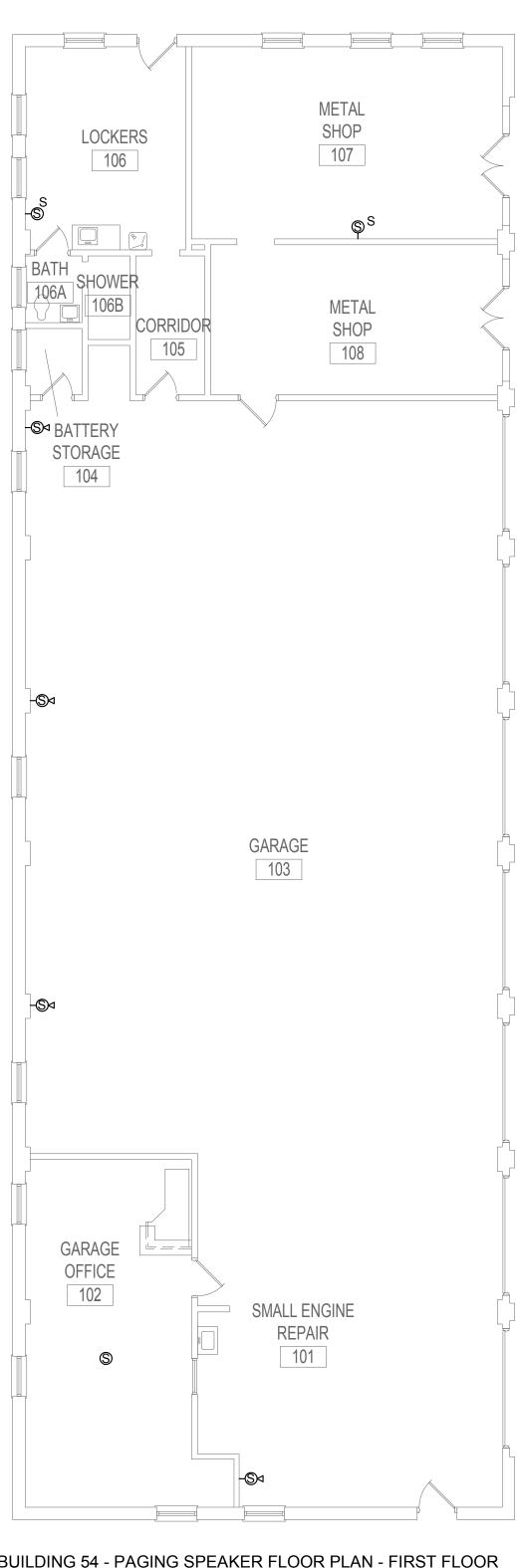
B. DEMOLITION, INSTALLATION AND TESTING SHALL BE DONE IN

ACCORDANCE WITH SPECIFICATIONS. . PROVIDE PUBLIC ADDRESS SYSTEM MUTING RELAYS AT EACH LOCAL SOUND SYSTEM.

D. SPEAKERS TAGGED WITH "S" INDICATE SURFACE MOUNTED SPEAKERS. CONTRACTOR SHALL CONFIRM WALL/CEILING TYPES AND REQUIREMENTS FOR SURFACE MOUNT SPEAKERS PRIOR TO

REFERENCE DIVISION 7 FOR FIRESTOPPING REQUIREMENTS.

PROVIDE MINIMUM 3/4" BLUE EMT FOR PUBLIC ADDRESS SYSTEM SPEAKERS.



1/8" = 1'-0"

BUILDING 54 - PAGING SPEAKER FLOOR PLAN - FIRST FLOOR

CONSULTANT **DUNHAM ASSOCIATES (0419950-001-00)** DUNHAM DUNHAM 50 South Sixth Street / Suite 1100 Minneapolis, Minnesota 55402-1540 PHONE 612.465.7550 FAX 612.465.7551 WEB dunhameng.com Revisions:

VA FORM 08 - 6231

ARCHITECT/ENGINEER OF RECORD ANDERSON
Anderson Engineering of Minnesota, LLC
13605 1st Avenue North
Suite 100

I hereby certify that this plan, specification, or report was prepared by me or under my direct supervision and that I am a duly Licensed Professional Engineer under the Laws of the state of ENVIRONMENTAL SERVICES • LANDSCAPE ARCHITECTURE | www.ae-mn.com

AE PROJECT NUMBER: Project Number

mechanical + electrical consulting engineering

Plymouth, MN 55441 763-412-4000 (o) 763-412-4090 (f)

STAMP Minnesota.

Signature


Signature

Minder the Laws of the state of the Name Chris M. Pilliod, P.E. Date 1/24/19 Registration Number 50826

APPROVED: SERVICE LINE DIRECTOR

			BUILDIN
APPROVED: GEMS COORDINATOR	DATE:	APPROVED: PATIENT SAFETY	DATE: APPROVED: AS
APPROVED: PROJECTS SECTION MANAGER	DATE:	APPROVED: CHIEF OF POLICE	DATE: APPROVED: CI
APPROVED: DIRECTOR FMS	DATE:	APPROVED: SAFETY MANAGER	DATE: APPROVED: HI

DATE: APPROVED: INFECTION CONTROL NURSE







SOUND SYSTEM.

A. PRIOR TO BID, CONTRACTOR SHALL VISIT SITE AND REVIEW SCOPE OF

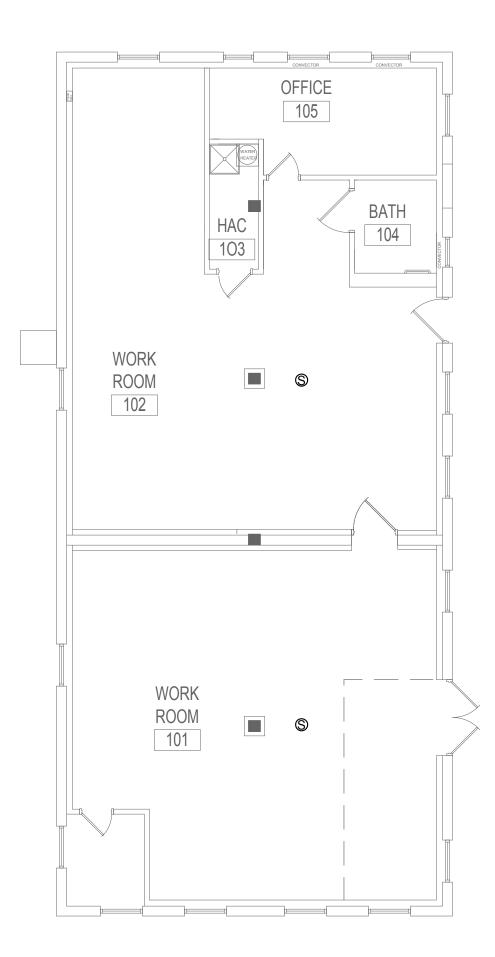
B. DEMOLITION, INSTALLATION AND TESTING SHALL BE DONE IN ACCORDANCE WITH SPECIFICATIONS.

. PROVIDE PUBLIC ADDRESS SYSTEM MUTING RELAYS AT EACH LOCAL

D. SPEAKERS TAGGED WITH "S" INDICATE SURFACE MOUNTED SPEAKERS.
CONTRACTOR SHALL CONFIRM WALL/CEILING TYPES AND
REQUIREMENTS FOR SURFACE MOUNT SPEAKERS PRIOR TO INSTALLATION.

E. REFERENCE DIVISION 7 FOR FIRESTOPPING REQUIREMENTS.

PROVIDE MINIMUM 3/4" BLUE EMT FOR PUBLIC ADDRESS SYSTEM SPEAKERS.



1/8" = 1'-0"

BUILDING 57 - PAGING SPEAKER FLOOR PLAN - FIRST FLOOR

CONSULTANT DUNHAM DUNHAM 50 South Sixth Street / Suite 1100 Minneapolis, Minnesota 55402-1540 PHONE 612.465.7550 FAX 612.465.7551 WEB dunhameng.com Revisions:

VA FORM 08 - 6231

ARCHITECT/ENGINEER OF RECORD **DUNHAM ASSOCIATES (0419950-001-00)**

mechanical + electrical consulting engineering

AE PROJECT NUMBER: Project Number

ANDERSON
Anderson Engineering of Minnesota, LLC
13605 1st Avenue North
Suite 100

I hereby certify that this plan, specification, or report was prepared by me or under my direct supervision and that I am a duly Licensed Professional Engineer under the Laws of the state of Plymouth, MN 55441 763-412-4000 (o) 763-412-4090 (f) ENVIRONMENTAL SERVICES • LANDSCAPE ARCHITECTURE | www.ae-mn.com

STAMP Minnesota.

Signature

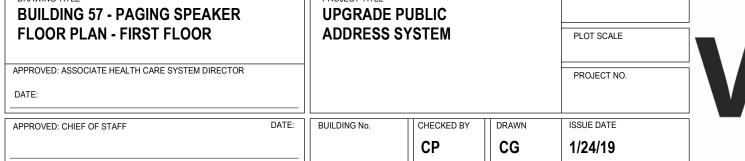
Signature

Signature Name Chris M. Pilliod, P.E. Date 1/24/19 Registration Number 50826

APPROVED: SERVICE LINE DIRECTOR

					BUILDING 57 - PAGING SPEA FLOOR PLAN - FIRST FLOOR
y	APPROVED: GEMS COORDINATOR	DATE:	APPROVED: PATIENT SAFETY	DATE:	APPROVED: ASSOCIATE HEALTH CARE SYSTEM DIF
1	APPROVED: PROJECTS SECTION MANAGER	DATE:	APPROVED: CHIEF OF POLICE	DATE:	APPROVED: CHIEF OF STAFF
	APPROVED: DIRECTOR FMS	DATE:	APPROVED: SAFETY MANAGER	DATE:	APPROVED: HEALTH CARE SYSTEM DIRECTOR

DATE: APPROVED: INFECTION CONTROL NURSE

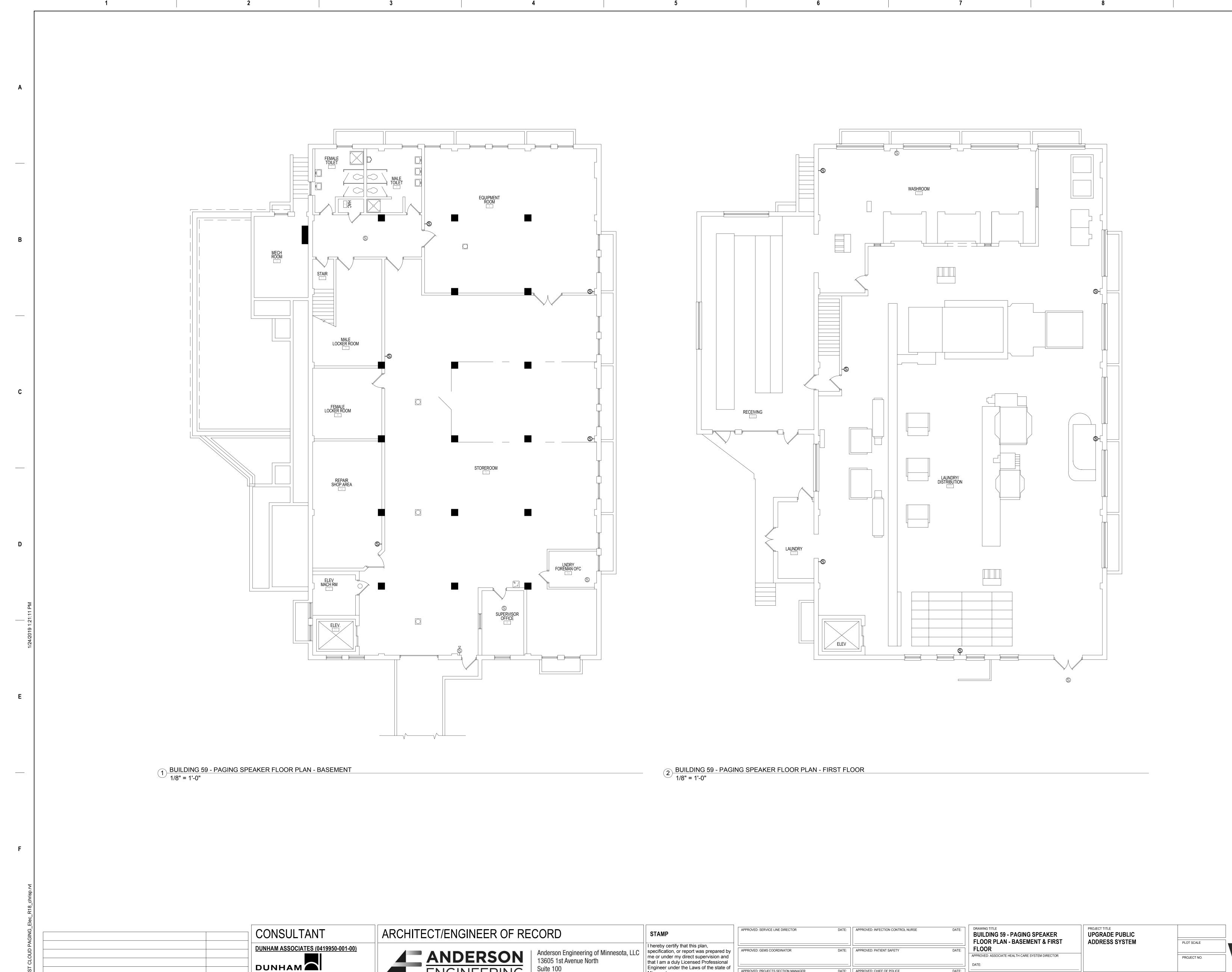


DATE: LOCATION

VA MEDICAL CENTER ST. CLOUD, MN 56303







A. PRIOR TO BID, CONTRACTOR SHALL VISIT SITE AND REVIEW SCOPE OF

B. DEMOLITION, INSTALLATION AND TESTING SHALL BE DONE IN ACCORDANCE WITH SPECIFICATIONS.

C. PROVIDE PUBLIC ADDRESS SYSTEM MUTING RELAYS AT EACH LOCAL SOUND SYSTEM.

D. SPEAKERS TAGGED WITH "S" INDICATE SURFACE MOUNTED SPEAKERS. CONTRACTOR SHALL CONFIRM WALL/CEILING TYPES AND REQUIREMENTS FOR SURFACE MOUNT SPEAKERS PRIOR TO INSTALLATION.

REFERENCE DIVISION 7 FOR FIRESTOPPING REQUIREMENTS.

PROVIDE MINIMUM 3/4" BLUE EMT FOR PUBLIC ADDRESS SYSTEM SPEAKERS.

FLOOR

APPROVED: CHIEF OF STAFF

APPROVED: HEALTH CARE SYSTEM DIRECTOR

APPROVED: ASSOCIATE HEALTH CARE SYSTEM DIRECTOR

DATE: BUILDING No.

DATE: LOCATION

CHECKED BY DRAWN

CG

СР

VA MEDICAL CENTER ST. CLOUD, MN 56303

1/24/19

ET59-00

U.S. Department of Veterans Affairs Veterans Health Administration St. Cloud VA Health Care System

AE PROJECT NUMBER: Project Number Registration Number 50826 mechanical + electrical consulting engineering

Date 1/24/19

Plymouth, MN 55441

ENVIRONMENTAL SERVICES • LANDSCAPE ARCHITECTURE | www.ae-mn.com

763-412-4000 (o) 763-412-4090 (f)

Minnesota.

Signature

Signature

Signature

Signature

Signature

Name Chris M. Pilliod, P.E.

APPROVED: GEMS COORDINATOR

APPROVED: DIRECTOR FMS

APPROVED: PROJECTS SECTION MANAGER

DATE: APPROVED: PATIENT SAFETY

DATE: APPROVED: CHIEF OF POLICE

DATE: APPROVED: SAFETY MANAGER

DUNHAM ASSOCIATES (0419950-001-00)

DUNHAM

50 South Sixth Street / Suite 1100

WEB dunhameng.com

Minneapolis, Minnesota 55402-1540

PHONE 612.465.7550 FAX 612.465.7551

DUNHAM

Revisions:

VA FORM 08 - 6231

SOUND SYSTEM.

INSTALLATION.

A. PRIOR TO BID, CONTRACTOR SHALL VISIT SITE AND REVIEW SCOPE OF

B. DEMOLITION, INSTALLATION AND TESTING SHALL BE DONE IN

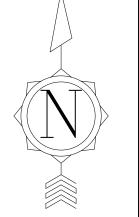
ACCORDANCE WITH SPECIFICATIONS. . PROVIDE PUBLIC ADDRESS SYSTEM MUTING RELAYS AT EACH LOCAL

D. SPEAKERS TAGGED WITH "S" INDICATE SURFACE MOUNTED SPEAKERS.
CONTRACTOR SHALL CONFIRM WALL/CEILING TYPES AND
REQUIREMENTS FOR SURFACE MOUNT SPEAKERS PRIOR TO

REFERENCE DIVISION 7 FOR FIRESTOPPING REQUIREMENTS.

PROVIDE MINIMUM 3/4" BLUE EMT FOR PUBLIC ADDRESS SYSTEM SPEAKERS.

BUILDING 109 - PAGING SPEAKER FLOOR PLAN - FIRST FLOOR 1/8" = 1'-0"



CONSULTANT **DUNHAM ASSOCIATES (0419950-001-00)** DUNHAM DUNHAM 50 South Sixth Street / Suite 1100 Minneapolis, Minnesota 55402-1540 PHONE 612.465.7550 FAX 612.465.7551 WEB dunhameng.com Revisions:

VA FORM 08 - 6231

ARCHITECT/ENGINEER OF RECORD ANDERSON
Anderson Engineering of Minnesota, LLC
13605 1st Avenue North
Suite 100

I hereby certify that this plan, specification, or report was prepared by me or under my direct supervision and that I am a duly Licensed Professional Engineer under the Laws of the state of ENVIRONMENTAL SERVICES • LANDSCAPE ARCHITECTURE | www.ae-mn.com

AE PROJECT NUMBER: Project Number

mechanical + electrical consulting engineering

Plymouth, MN 55441 763-412-4000 (o) 763-412-4090 (f)

STAMP Minnesota.

Signature

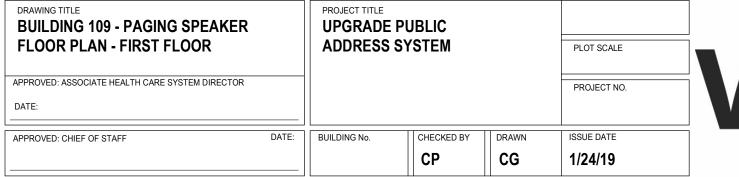
Signature

Signature Name Chris M. Pilliod, P.E. Date 1/24/19 Registration Number 50826

APPROVED: SERVICE LINE DIRECTOR

				FLOOR PLAN - FIRST FLOOR
APPROVED: GEMS COORDINATOR	DATE:	APPROVED: PATIENT SAFETY	DATE:	APPROVED: ASSOCIATE HEALTH CARE SYSTEM DIID DATE:
APPROVED: PROJECTS SECTION MANAGER	DATE:	APPROVED: CHIEF OF POLICE	DATE:	APPROVED: CHIEF OF STAFF
APPROVED: DIRECTOR FMS	DATE:	APPROVED: SAFETY MANAGER	DATE:	APPROVED: HEALTH CARE SYSTEM DIRECTOR

DATE: APPROVED: INFECTION CONTROL NURSE



DATE: LOCATION

VA MEDICAL CENTER ST. CLOUD, MN 56303

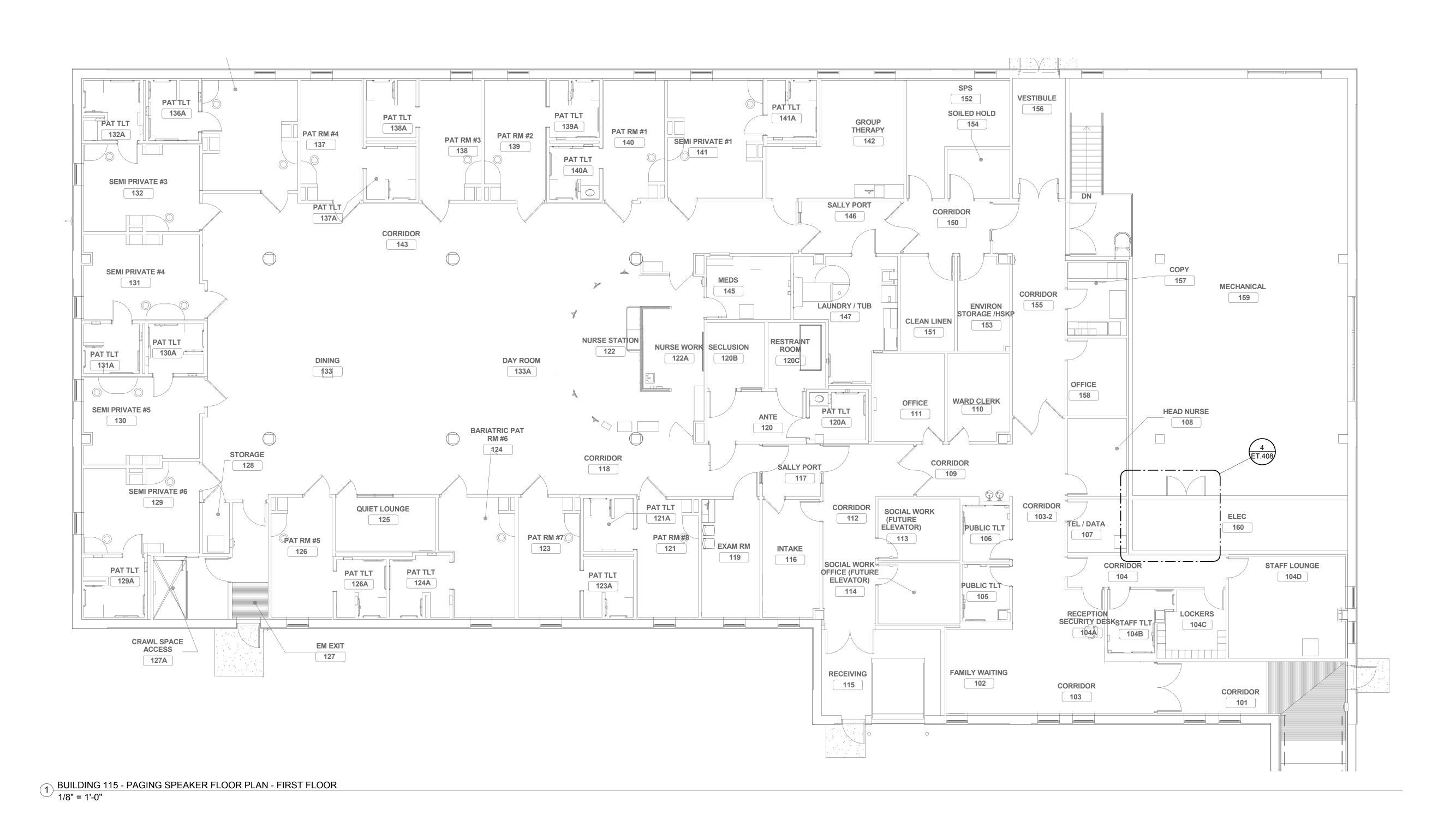


DATE: DRAWING NO. ET109-01





- A. PRIOR TO BID, CONTRACTOR SHALL VISIT SITE AND REVIEW SCOPE OF
- B. DEMOLITION, INSTALLATION AND TESTING SHALL BE DONE IN ACCORDANCE WITH SPECIFICATIONS.
- . PROVIDE PUBLIC ADDRESS SYSTEM MUTING RELAYS AT EACH LOCAL SOUND SYSTEM.
- D. SPEAKERS TAGGED WITH "S" INDICATE SURFACE MOUNTED SPEAKERS. CONTRACTOR SHALL CONFIRM WALL/CEILING TYPES AND REQUIREMENTS FOR SURFACE MOUNT SPEAKERS PRIOR TO INSTALLATION.
- REFERENCE DIVISION 7 FOR FIRESTOPPING REQUIREMENTS.
- PROVIDE MINIMUM 3/4" BLUE EMT FOR PUBLIC ADDRESS SYSTEM SPEAKERS.



CONSULTANT **DUNHAM ASSOCIATES (0419950-001-00)** DUNHAM DUNHAM 50 South Sixth Street / Suite 1100 Minneapolis, Minnesota 55402-1540 PHONE 612.465.7550 FAX 612.465.7551 WEB dunhameng.com Revisions: mechanical + electrical consulting engineering

VA FORM 08 - 6231

ARCHITECT/ENGINEER OF RECORD ANDERSON | Anderson Engineering of Minnesota, LLC 13605 1st Avenue North ENVIRONMENTAL SERVICES • LANDSCAPE ARCHITECTURE | www.ae-mn.com AE PROJECT NUMBER: Project Number

Plymouth, MN 55441 763-412-4000 (o) 763-412-4090 (f)

APPROVED: SERVICE LINE DIRECTOR STAMP I hereby certify that this plan, specification, or report was prepared by me or under my direct supervision and that I am a duly Licensed Professional Engineer under the Laws of the state of Minnesota.

Signature

Minder the Laws of the state of th Name Chris M. Pilliod, P.E. Date __1/24/19 Registration Number 50826

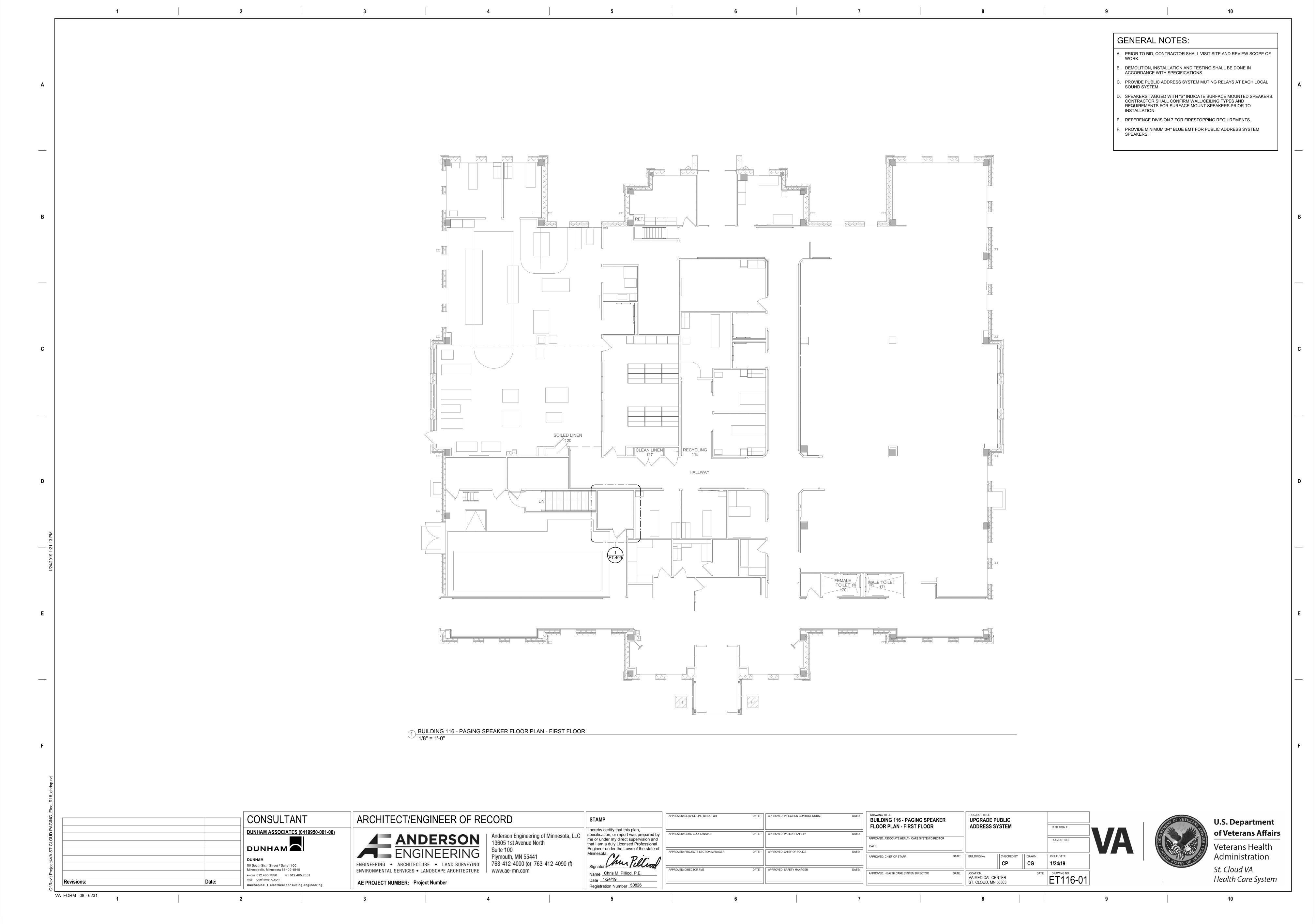
APPROVED: GEMS COORDINATOR DATE: APPROVED: PATIENT SAFETY APPROVED: PROJECTS SECTION MANAGER DATE: APPROVED: CHIEF OF POLICE DATE: APPROVED: SAFETY MANAGER APPROVED: DIRECTOR FMS

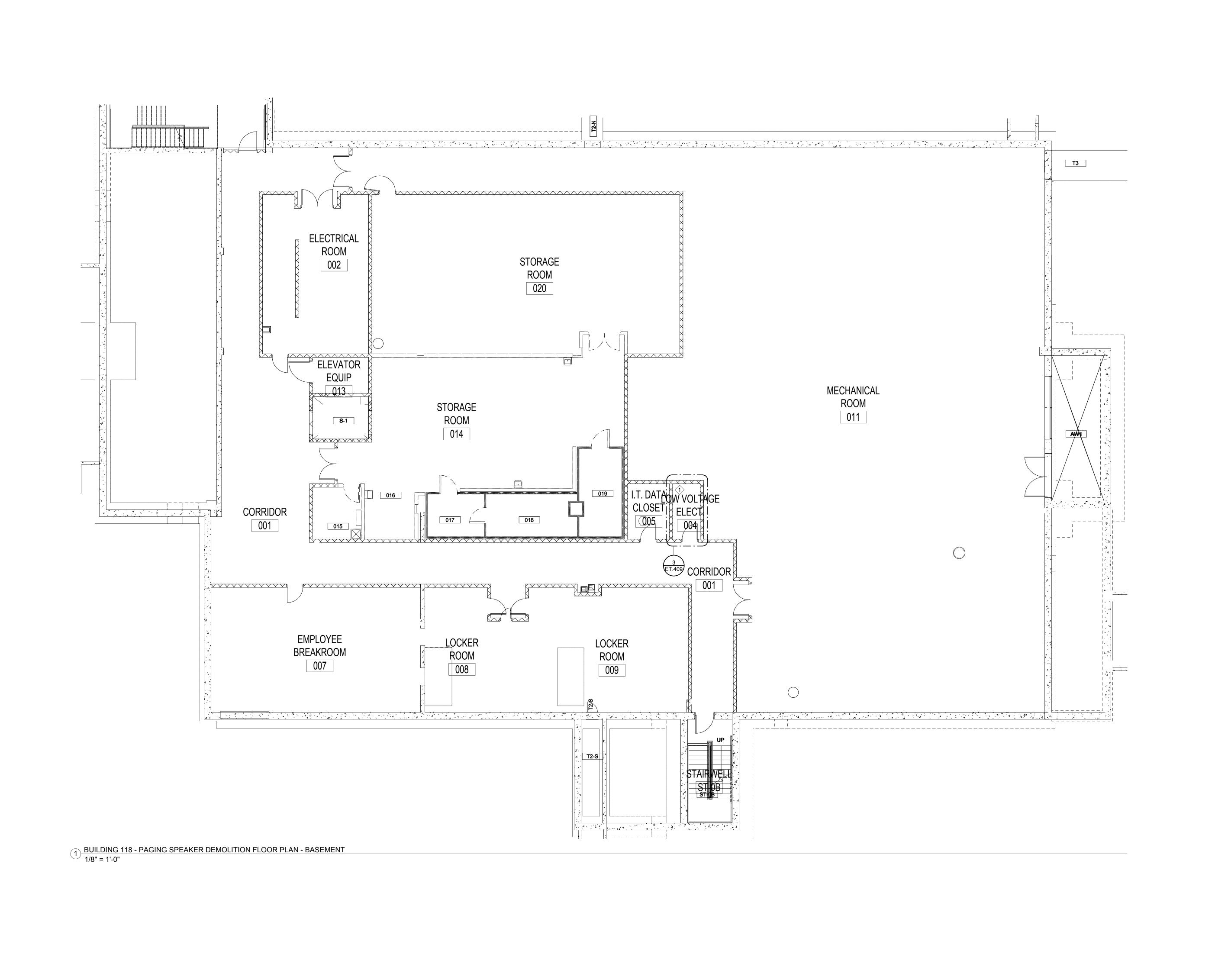
DATE: APPROVED: INFECTION CONTROL NURSE

BUILDING 115 - PAGING SPEAKER UPGRADE PUBLIC ADDRESS SYSTEM FLOOR PLAN - FIRST FLOOR PLOT SCALE APPROVED: ASSOCIATE HEALTH CARE SYSTEM DIRECTOR DATE: BUILDING No. CHECKED BY DRAWN APPROVED: CHIEF OF STAFF СР CG 1/24/19 APPROVED: HEALTH CARE SYSTEM DIRECTOR DATE: DRAWING NO. DATE: LOCATION ET115-01 VA MEDICAL CENTER ST. CLOUD, MN 56303









APPROVED: SERVICE LINE DIRECTOR

APPROVED: GEMS COORDINATOR

APPROVED: DIRECTOR FMS

APPROVED: PROJECTS SECTION MANAGER

STAMP

I hereby certify that this plan, specification, or report was prepared by me or under my direct supervision and

that I am a duly Licensed Professional

Minnesota.

Signature

Minnesota

Signature

Name Chris M. Pilliod, P.E.

Registration Number 50826

Engineer under the Laws of the state of

DATE: APPROVED: INFECTION CONTROL NURSE

DATE: APPROVED: PATIENT SAFETY

DATE: APPROVED: CHIEF OF POLICE

DATE: APPROVED: SAFETY MANAGER

CONSULTANT

DUNHAM

50 South Sixth Street / Suite 1100

WEB dunhameng.com

Minneapolis, Minnesota 55402-1540

PHONE 612.465.7550 FAX 612.465.7551

mechanical + electrical consulting engineering

DUNHAM

Revisions:

VA FORM 08 - 6231

DUNHAM ASSOCIATES (0419950-001-00)

ARCHITECT/ENGINEER OF RECORD

ENVIRONMENTAL SERVICES • LANDSCAPE ARCHITECTURE | www.ae-mn.com

AE PROJECT NUMBER: Project Number

ANDERSON Anderson Engineering of Minnesota, LLC 13605 1st Avenue North

Plymouth, MN 55441

763-412-4000 (o) 763-412-4090 (f)

GENERAL NOTES:

INSTALLATION.

A. PRIOR TO BID, CONTRACTOR SHALL VISIT SITE AND REVIEW SCOPE OF

B. DEMOLITION, INSTALLATION AND TESTING SHALL BE DONE IN ACCORDANCE WITH SPECIFICATIONS.

. PROVIDE PUBLIC ADDRESS SYSTEM MUTING RELAYS AT EACH LOCAL SOUND SYSTEM.

. SPEAKERS TAGGED WITH "S" INDICATE SURFACE MOUNTED SPEAKERS. CONTRACTOR SHALL CONFIRM WALL/CEILING TYPES AND REQUIREMENTS FOR SURFACE MOUNT SPEAKERS PRIOR TO

REFERENCE DIVISION 7 FOR FIRESTOPPING REQUIREMENTS.

PROVIDE MINIMUM 3/4" BLUE EMT FOR PUBLIC ADDRESS SYSTEM SPEAKERS.

KEY NOTES:

1 REMOVE EXISTING PUBLIC ADDRESS SYSTEM CABLING, CONNECTIVITY AND ENCLOSURE. REMOVE 120VAC BACK TO SOURCE. REMOVE AND RETURN PUBLIC ADDRESS SYSTEM AMPLIFIER(S) AND NETWORK SWITCH TO OWNER. REMOVAL OF EXISTING SYSTEM SHALL OCCUR AFTER THE NEW PUBLIC ADDRESS SYSTEM IS INTALLED AND TESTED PER PROJECT REQUIREMENTS.

LEAVE EXISTING PA SYSTEM COMPONENTS IN PLACE. PROVIDE AND INSTALL NEW AC QUAD RECEPTACLE, AC OUTLET STRIPS, AC POWER LINE SURGE PROTECTOR AND FILTER, AND UPS PER SPECIFICATION 27 11 00

PLOT SCALE

1/24/19

ET118-00

DATE: DRAWING NO.

UPGRADE PUBLIC

ADDRESS SYSTEM

VA MEDICAL CENTER ST. CLOUD, MN 56303

CHECKED BY DRAWN

CG

СР

DATE: BUILDING No.

DATE: LOCATION

BUILDING 118 - PAGING SPEAKER

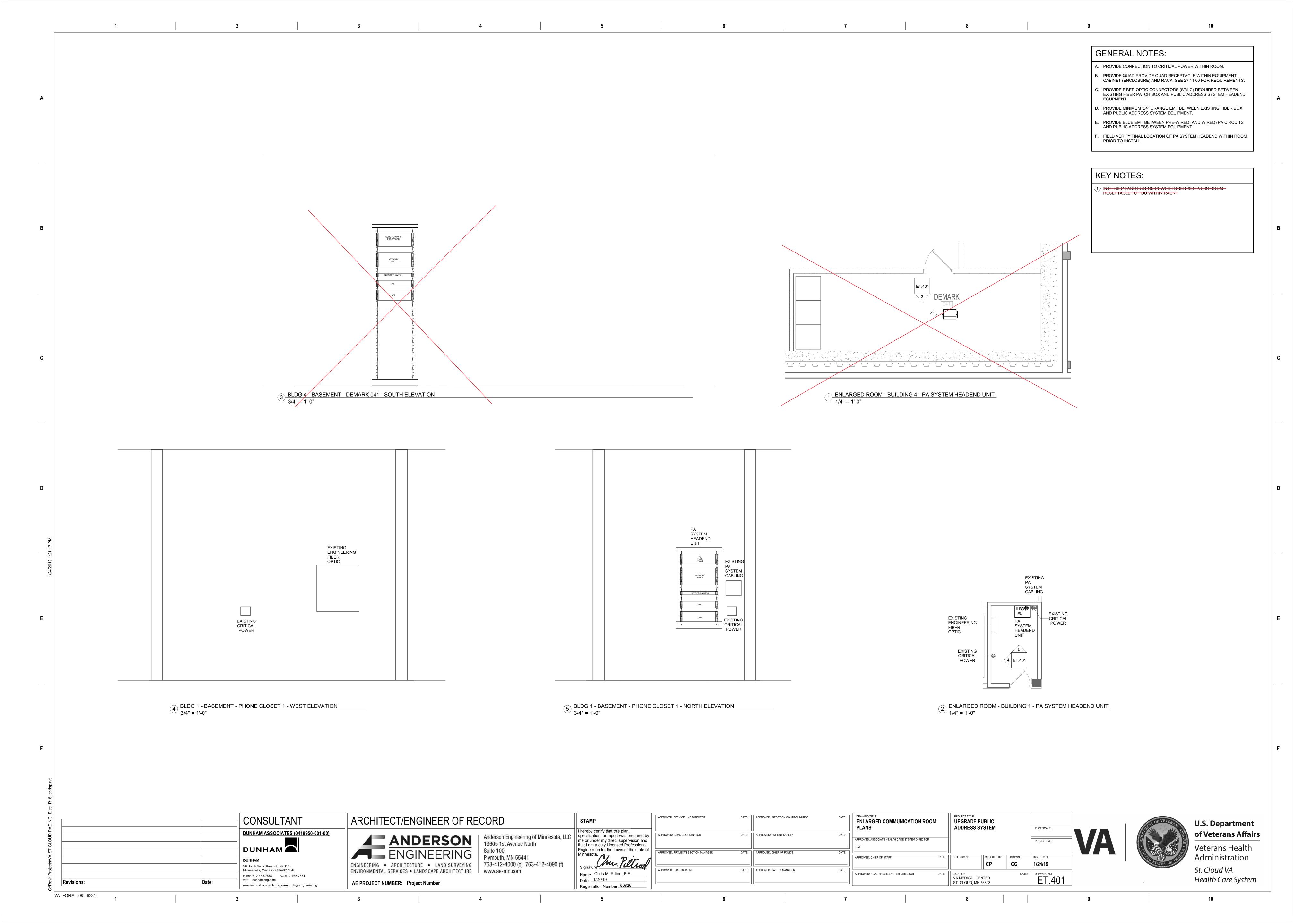
APPROVED: ASSOCIATE HEALTH CARE SYSTEM DIRECTOR

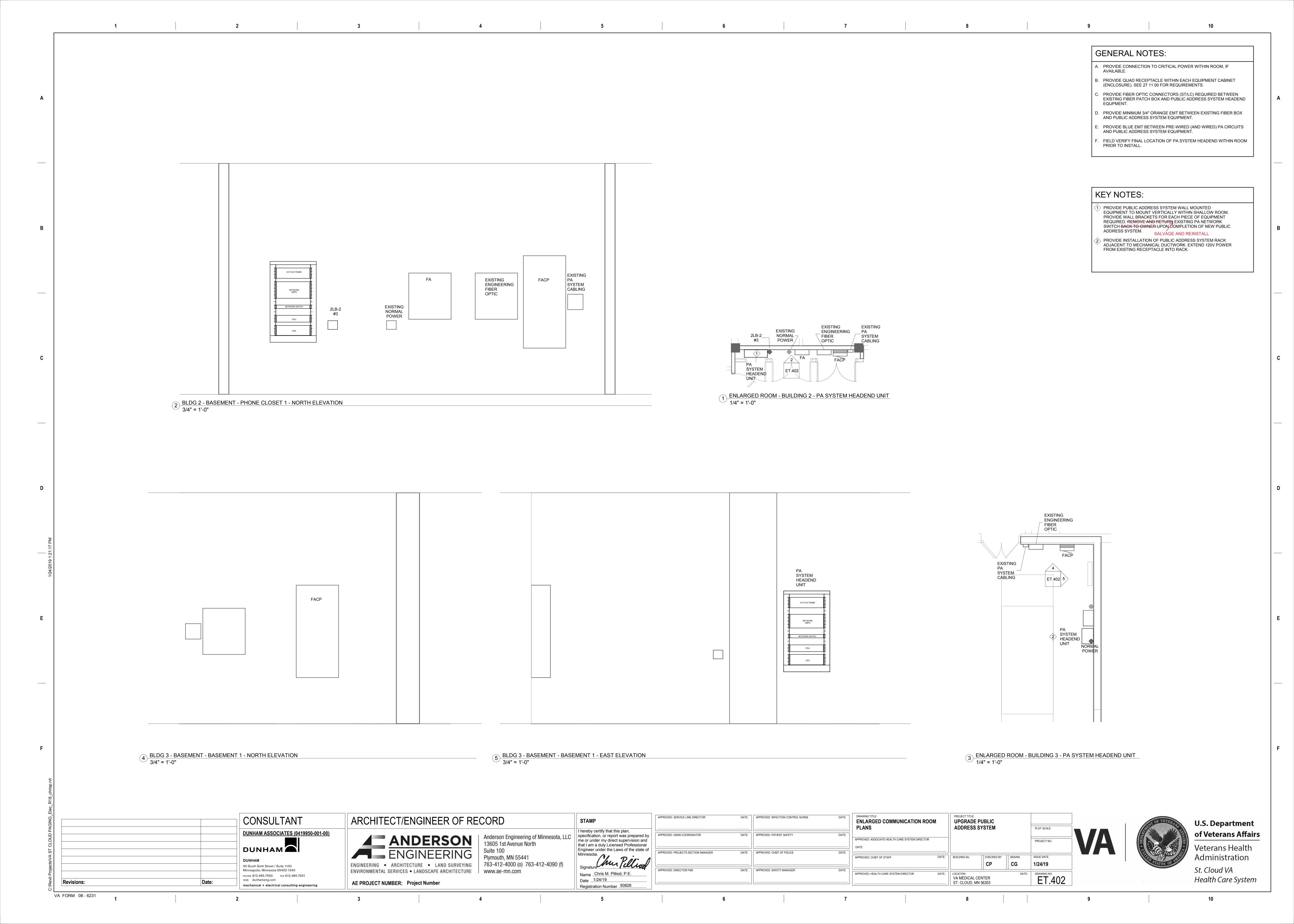
FLOOR PLAN - BASEMENT


APPROVED: HEALTH CARE SYSTEM DIRECTOR


APPROVED: CHIEF OF STAFF











VA FORM 08 - 6231

10

